Manufacturers of Quality Automation Components for Over 20 Years!





O-Ring Grippers
Parallel Grippers
Angular Grippers
Rotary Actuators
Linear Slides
Linear Thrusters
Feed Escapements





Product Index

Model#

AGP-6-OR

AGP-8-OR

AGPM-1

AGLP-1, 2

AGLP-3, 4

AGP-187

AGP-250

AGP-375

AGP-500

AGPT-500

AGPT-1000

AGPT-1125

AGW-250

AGW-375-1

AGW-375-2

AGW-375-4

AGW-500-1

AGW-500-2

AGW-500-4

AGW-625-2

AGW-625-4

AGW-625-6

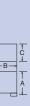
Parallel Grippers

2-Jaw





t Ç	
1	
- -	















AGP-23	.30"	1.45	2.00	2.00
AGP-43	.40"	1.81	2.75	2.75
AGP-63	.62"	2.56	3.75	3.75
AGP-83	.88"	3.20	4.72	4.72

Stroke

.640"

1.10"

.190"

1/4, 1/2"

3/4, 1"

.16"

1/4"

3/8"

1/2"

1/2"

1"

1.125"

3/4"

1"

2"

4"

1-1/2"

2-1/2"

4"

2"

4"

В

2.580

5.00

.768

1.750

3.150

1.00

1.500

2.500

3.187

2.250

3.250

3.125

2.890

4.740

5.380

7.380

6.730

9.230

13.230

8.500

14.50

16.50

2.580

5.00

.630

.750

.875

1.125

1.250

1.500

1.625

1.000

1.000

1.250

1.250

1.500

1.500

1.500

2.250

2.250

2.250

2.750

2.750

2.750

2.775

5.00

.945

1.164

1.283

1.437

1.470

1.402

1.863

1.840

2.340

3.192

1.625

2.000

2.000

2.000

2.625

2.625

2.625

2.750

2.750

2.750

Angular Grippers







Model#	Stroke	Per Jaw Grip Force	Α	В	С
AGA-20	180°	30 lbs.	2.64	1.53	1.10
AGA-30	180°	75 lbs.	3.46	2.20	1.70
AGA-40	180°	180 lbs.	4.00	3.00	2.00
AGA-50	180°	700 lbs.	6.00	4.00	2.75
AGA-60	180°	820 lbs.	6.00	4.00	3.50



3-Jaw 180°

Model#	Stroke	Per Jaw Grip Force	Α	В	С
AGA-23	180°	30 lbs.	2.7	1.75	1.75
AGA-34	180°	75 lbs.	3.8	2.43	2.43
AGA-43	180°	180 lbs.	4.7	3.00	3.00
AGA-53	180°	700 lbs.	6.0	4.50	4.50



Product Index

Rotary Actuators





Model#	Torque @ 80 psi	Α	В	С
AGR-1	5 in-lbs.	.969	2.250	2.25
AGR-2	17 in-lbs.	1.313	3.375	3.375
AGR-2P				
AGR-2H				
AGR-3	50 in-lbs.	1.720	4.622	3.000
AGR-4	100 in-lbs.	2.125	5.500	3.500
AGR-5	248 in-lbs.	2.765	8.50	4.625

Power Slides





Model#	Max. Stroke	Α	В	С
AGS-4	4" adj.	1.000	See Specs.	3.500
AGS-5	5" adj.	1.250	See Specs.	4.500
AGS-6	6" adj.	1.750	See Specs.	5.000

Linear Thrusters





Model#	Max. Stroke	Α	В	С
AGT-2	4"	0.910	See Specs.	3.212
AGT-3	6"	1.500	See Specs.	3.375
AGT-4	8"	2.000	See Specs.	4.250
AGT-5	12"	2.375	See Specs.	5.500

Mini Powered Slides





Model#	Max. Stroke	Α	В	С
AGMS-1-1	1/2"	1.281	2.31	.860
AGMS-1-2	1"	1.281	3.31	.860
AGMS-1-3	1-1/2"	1.281	4.31	.860
AGMS-1-4	2"	1.281	5.31	.860
AGMS-2-1	1/2"	1.60	2.31	1.06
AGMS-2-2	1"	1.60	3.31	1.06
AGMS-2-3	1-1/2"	1.60	4.31	1.06
AGMS-2-4	2"	1.60	5.31	1.06

Feed Escapements





Model#	Stroke	Α	В	С
AGE-1	1"	1.000	4.18	1.87
AGE-2	1 1/4"	1.125	5.10	2.25
AGE-3	1 1/2"	1.370	5.63	2.75



Gripper & Rotary Modules

Multi-Motion Actuators provide linear and rotary motion from one unit. The grip-and-turn motions are independent from one another, making it easy to sequence the two motions. The Multi-Motion Module yields a versatile automation module for part pick and place applications and orientation operations. Internal porting prevents airlines from twisting, snagging, and breaking outside the unit.



Rotary	+	Gripper	=	Part #
AGR-1-90	+	AGP-250	=	AGM-1
AGR-1-180	+	AGP-250	=	AGM-2
AGR-2-90	+	AGP-250	=	AGM-3
AGR-2-180	+	AGP-250	=	AGM-4
AGR-2-90	+	AGP-375	=	AGM-5
AGR-2-180	+	AGP-375	=	AGM-6
AGR-2-90	+	AGP-500	=	AGM-7
AGR-2-180	+	AGP-500	=	AGM-8
AGR-2-90	+	AGW-250	=	AGM-9
AGR-2-180	+	AGW-250	=	AGM-10
AGR-3-90-M	+	AGW-375-1	=	AGM-11
AGR-3-180 -M	+	AGW-375-1	=	AGM-12
AGR-3-90-M	+	AGW-375-2	=	AGM-13
AGR-3-180-M	+	AGW-375-2	=	AGM-14
AGR-3-90-M	+	AGW-375-4	=	AGM-15
AGR-3-180-M	+	AGW-375-4	=	AGM-16

A total of 80 possible combinations available online

For detailed product specifications and CAD drawings, please visit our website at www.AGI-Automation.com



















AGP-OR Series
AGPM Series
AGLP Series
AGP Series
AGPT Series
AGW Series
AGM Series



Innovative tools for automated 'O'-ring and/or seal installation

Available in the following sizes:

AGP-6-OR. A six jaw/six ejector, multi-motion unit, that handles up to 3.000" i.d. seals and/or 'O'-rings. This unit has independent spreading and ejector movements.

AGP-8-OR. An eight jaw/eight ejector, multi-motion, thru-hole unit, that handles up to 12.000" i.d. seals and/or 'O'-rings. This unit has the same independent spreading and ejector movements of the AGP-6-OR, but offers both the capacity for larger diameter 'O'-rings as listed and a 1.500" diameter thru-hole for requirements that deal with long shaft installations/assemblies.

Both the AGP-6-OR & the AGP-8-OR are designed to facilitate part ejection and part seating, which may become necessary after 'O'-ring/seal placement.

Function:

These tools have two independent pneumatic pistons; the parallel jaws, or spreading jaws, which are double acting, and the ejector jaws, which are single acting. In 'O'-ring installation applications, the air pressure is applied to the first piston which facilitates the spreading jaws' expansion of the 'O'-ring in either a hexagonal or octagonal shape. [An 'O'-ring expanded in this manner offers considerably less deformation during the assembly insertion process.] Once the 'O'-ring is expanded and over the target, air pressure is applied to the second piston. This causes the ejector jaws to push the 'O'-ring away from the spreading jaws, and thus into or onto the assembly.

These 'O'-ring-installing units can be tooled to accommodate all types of rings/seals, ranging from the minute to 12.000" in diameter. The opening stroke of the spreading jaws can also be adjusted via a set-screw to prevent over-expansion. End of stroke sensing is available for both spreading and ejector jaws.

Dimensions:

AGP-6-OR - 2.500" diameter x 2.700" length.

Spreading jaws - 62 lbs. of force.

Ejector jaws - 80 lbs. of force.

AGP-8-OR - 5.000" diameter x 5.000" length.

Spreading jaws - 200 lbs. of force.

Ejector jaws - 320 lbs. of force.

[Note: Forces given @80 psi.]

Two and 3D CAD drawings available on our web site, www.agi-automation.com



and tooling laws

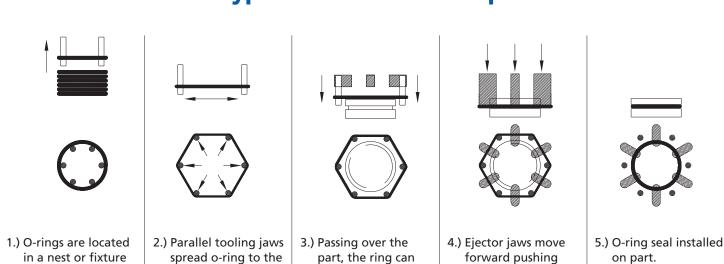
enter I.D.

Dual Motion Grippers Pick and Seat





Typical Placement Example



need diameter.

Detailed product specifications and CAD drawings on following pages.

be brought to the

groove.

o-ring from jaws

onto part.



AGP-6-OR Parallel Gripper

6-Finger Gripper for Placing O-Rings, T-Slot Bearing Series



FEATURES AND BENEFITS

- Jaws are T-Slot bearing supported to prevent jaw breakage and offer superior load bearing performance.
- Spreading jaws and Ejector jaws have independent pistons to provide exact timing of O-ring placement.
- Compact design with long adjustable stroke.
- True parallel jaw motion for easy tooling.
- Available in Metric only.

SPECIFICATIONS

Design: Parallel, Double Acting,

Synchronized Sealed Jaws

Stroke: Spread 0.6 in. adj. [15 mm]

Ejecting 0.25 in [6.3 mm]

Gripping Force Per Jaw @ 80 PSI [5.5 BAR]Spreading Jaw: 62 lbs [275 N]
Ejector Jaw: 80 lbs [355 N]

Time:

Close: 0.2 sec [0.2 sec]
Open: 0.2 sec [0.2 sec]

Pressure Range:

Low/High 30-100 PSI [2-7 BAR]

Temperature Range:

Low/High -20°/180°F [-28°/80°C] **Side Play:** ± 0.001 [.03 mm]

Repeatability from center:

±.002 [.06 mm]

Loading Capacity:

 Max Tensile T
 60 lbs [260 N]
 20 lbs [88 N]

 Max Compressive C
 60 lbs [260 N]
 20 lbs [88 N]

Max Moment M_X 100 in/lb 25 in/lb [11 Nm] [2.7 Nm]
Max Moment M_y 120 in/lb 30 in/lb [13 Nm] [3.3 Nm]
Max Moment M_z 100 in/lb 25 in/lb [11 Nm] [2.7 Nm]

Material: High Strength, Hard Coated aluminum bronze alloys, Steel

Weight: 1.25 lbs [.56 Kg] **Piston Diameter:** 1.00 in [25.4 mm]

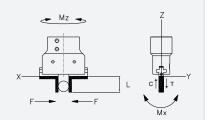
January 2009 - PATENTED Made in the USA

HOLDING FORCES CHART

WARNING: DO NOT EXCED MAZIMUM FINCE LENGTHS 50 40 30 20 10 1 2 3 4 INCHES

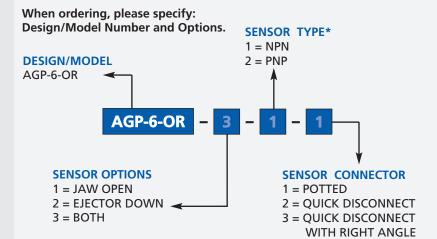
WARNING! Do not exceed tooling jaw length. See Chart above.

LOADING INFORMATION



LOOK! More Technical specifications for sensors on "Sensors Accessories" page.

HOW TO ORDER

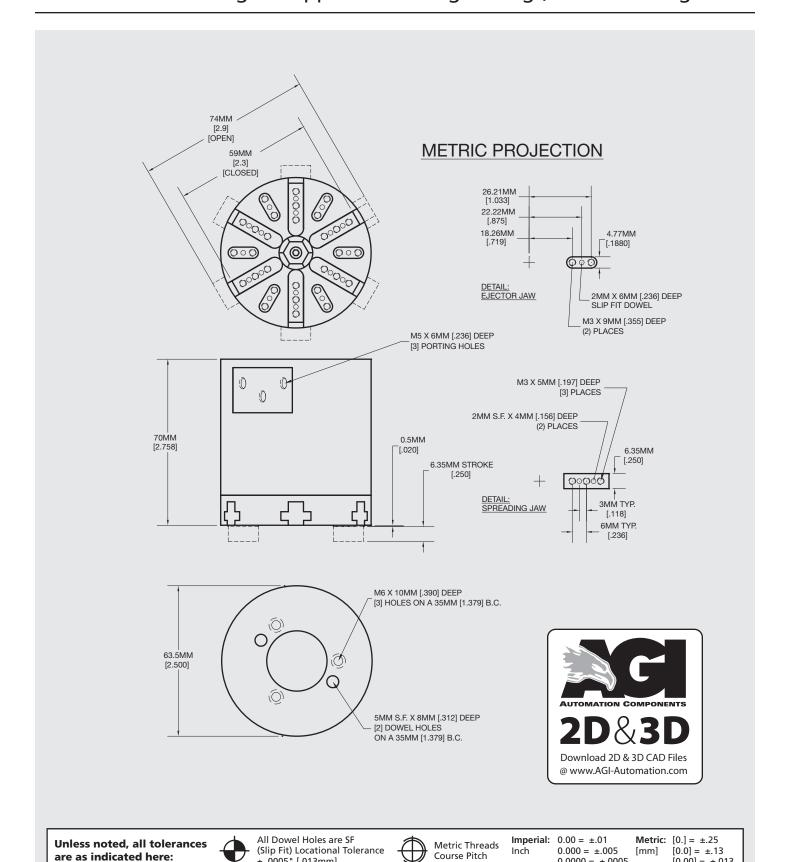


* NOTE: Proximity sensors are 4 mm dia., 12-30 VDC, 50 mA and comes with 2 meter cable.

Sensor Part # SNC06, SNQ06, SPC06, SPQ06



AGP-6-OR Parallel Gripper 6-Finger Gripper for Placing O-Rings, T-Slot Bearing Series



± .0005" [.013mm]

 $[0.00] = \pm .013$

 $0.0000 = \pm .0005$



AGP-8-OR Parallel Gripper

8-Finger Gripper for Placing O-Rings, T-Slot Bearing Series



FEATURES AND BENEFITS

- Jaws are T-Slot bearing supported to prevent jaw breakage and offer superior load bearing performance.
- Spreading jaws and Ejector jaws have independent pistons to provide exact timing of O-ring placement.
- Compact design with long adjustable stroke.
- True parallel jaw motion for easy tooling.
- Hole through center facilitates part seating and ejection.
- Available in Imperial only.

SPECIFICATIONS

Design: Parallel, Double Acting, Synchronized Sealed Jaws

Stroke: Spread 1.10 in. adj. [27.9 mm] Ejecting 0.55 in [13.9 mm]

Gripping Force Per Jaw @ 80 PSI [5.5 BAR]Spreading Jaw: 200 lbs [889 N]
Ejector Jaw: 310 lbs [1378 N]

Time:

Close: 0.2 sec [0.2 sec]
Open: 0.2 sec [0.2 sec]

Pressure Range:

Low/High 30-100 PSI [2-7 BAR]

Temperature Range:

Low/High $-20^{\circ}/180^{\circ}F$ [-28 $^{\circ}/80^{\circ}C$] Side Play: ± 0.001 [.03 mm]

Static

Repeatability from center:

±.002 [.06 mm]

Dynamic

Loading Capacity:

Max Tensile T 100 lbs 30 lbs [445 N] [130 N] Max Compressive C 100 lbs 30 lbs [445 N] [130 N] 200 in/lb 50 in/lb Max Moment M_x [22 Nm] [6 Nm] Max Moment Mv 230 in/lb 60 in/lb [23 Nm] [6 Nm] 200 in/lb Max Moment M₇ 50 in/lb [22 Nm] [6 Nm]

Material: High Strength, Hard Coated aluminum bronze alloys, Steel

Weight: 8 lbs [3.6 Kg]

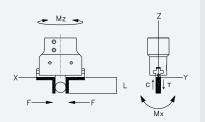
January 2009 - PATENTED Made in the USA

HOLDING FORCES CHART

WARNING! DO NOT EXCEED MAXIMUM FINCE LENGTHS 150 2100 50 25 0 1 2 3 4 INCHES

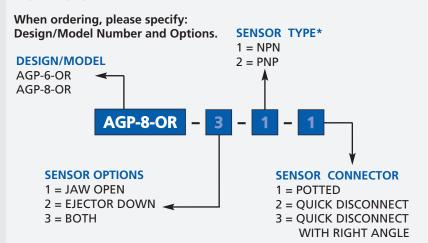
WARNING! Do not exceed tooling jaw length. See Chart above.

LOADING INFORMATION



LOOK! More Technical specifications for sensors on "Sensors Accessories" page.

HOW TO ORDER

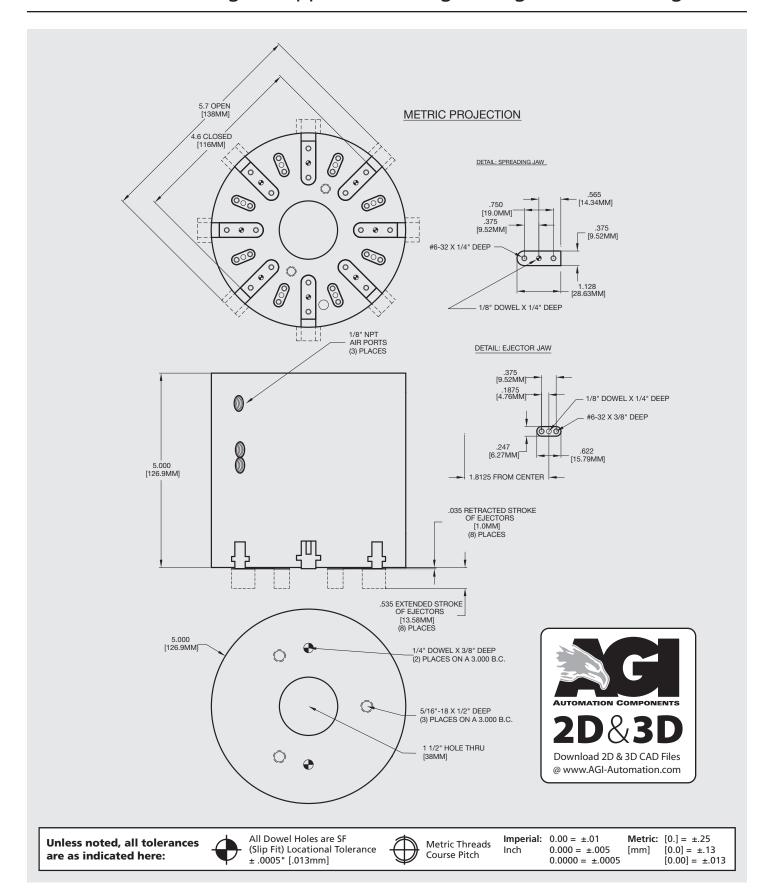


* NOTE: Proximity sensors are 4 mm dia., 12-30 VDC, 50 mA and comes with 2 meter cable.

Sensor Part # SNC06, SNQ06, SPC06, SPQ06



AGP-8-OR Parallel Gripper 8-Finger Gripper for Placing O-Rings, T-Slot Bearing Series





AGPM-1 Parallel GripperMiniature T-Slot Bearing Series



FEATURES AND BENEFITS

- Jaws are T-Slot bearing supported to prevent jaw breakage and offer superior load bearing performance.
- High gripping force to weight ratio.
- True parallel jaw motion for easy tooling.
- Units are permanently lubricated for non-lube air operation, allowing for compliance with OSHA regulations.
- AGPM-1 is fully field repairable for cost savings and minimum down time.
- Wedge is guided in the body for precise center repeatability.
- Shielded design for long service life.
- Top porting allows unit to be manifolded, eliminating air fittings.
- Purge port on side of unit to evacuate any contaminates from inside for a clean room environment.
- · Available in metric only.

SPECIFICATIONS

Design: Parallel, Double Acting,

Synchronized Jaws

0.190 in	[4.8 mm]
PSI	[5.5 BAR]
9 lbs	[40 N]
9 lbs	[40 N]
	PSI 9 lbs

Time:

Close: 0.10 sec [0.10 sec] 0.10 sec Open: [0.10 sec]

Pressure Range:

10-100 PSI [.7-7 BAR] Low/High

Temperature Range:

Low/High -20°/180°F [-28°/80°C]

Side Play: ± 0.001 [.03 mm]

Static

Repeatability from center:

[.06 mm] +.002

Dynamic

Loading Capacity:

Man Tanaila T

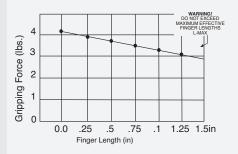
Max Tensile I	20 lbs	/ IDS
	[88 N]	[31 N]
Max Compressive C	20 lbs	7 lbs
	[88 N]	[31 N]
Max Moment M _x	12 in/lb	4 in/lb
^	[1 Nm]	[.5 Nm]
Max Moment M _V	15 in/lb	5 in/lb
,	[2 Nm]	[.6 Nm]
Max Moment M ₇	12 in/lb	4 in/lb
_	[1 Nm]	[.5 Nm]

Material: High Strength, Hard Coated aluminum bronze alloys, Steel

Weight: 1.7 oz. [48.1 g] **Piston Diameter:** .437 in [11 mm]

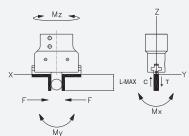
January 2009 - PATENTED Made in the USA

HOLDING FORCES CHART



WARNING! Do not exceed tooling jaw length. See Chart above.

LOADING INFORMATION



LOOK! More Technical specifications for sensors on "Sensors Accessories" page.

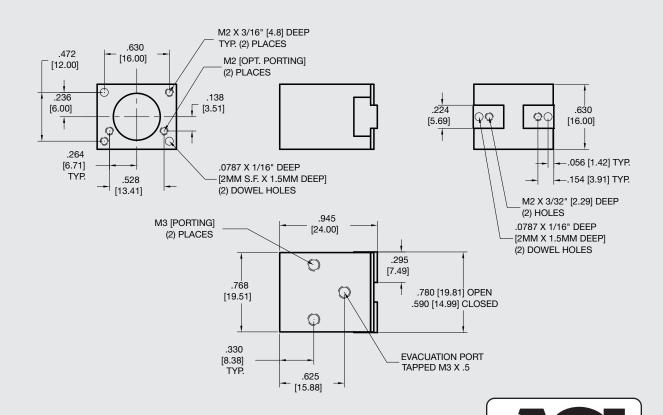
HOW TO ORDER

When ordering, please specify: Design/Model Number and Options.





AGPM-1 Parallel Gripper Miniature T-Slot Bearing Series



Unless noted, all tolerances are as indicated here:



All Dowel Holes are SF (Slip Fit) Locational Tolerance ± .0005" [.013mm]



Metric Threads Course Pitch

Imperial: $0.00 = \pm .01$ $0.000 = \pm .005$ Inch $0.0000 = \pm .0005$

Metric: $[0.] = \pm .25$ [mm] $[0.0] = \pm .13$ $[0.00] = \pm .013$

Download 2D & 3D CAD Files @ www.AGI-Automation.com



AGLP-1 Parallel Gripper

T-Slot Bearing Series, Low Profile



FEATURES AND BENEFITS

- Jaws are T-Slot bearing supported to prevent jaw breakage and offer superior load bearing performance.
- Rugged rack and pinion synchronizing.
- High gripping force to weight ratio.
- Compact design with long stroke.
- True parallel jaw motion for easy tooling.
- Units are permanently lubricated for non-lube air operation, allowing for compliance with OSHA regulations.
- Hall effect sensors are available to monitor open and closed position of the jaws.
- AGLP is fully field repairable for cost savings and minimum down time

SPECIFICATIONS

Design: Parallel, Double Acting,

Synchronized Jaws

Stroke: 0.25 in [6.4 mm]

Gripping Force @ 80 PSI [5.5 BAR]

Closing: 10 lbs [44 N] Opening: 10 lbs [44 N]

Time:

Close: 0.12 sec [0.12 sec] Open: 0.12 sec [0.12 sec]

Pressure Range:

Low/High 10-100 PSI [.7-7 BAR]

Temperature Range:

Low/High -20°/180°F [-28°/80°C]

Side Play: ± 0.001 [.03 mm]

Loading Capacity:

 Max Tensile T
 Static
 Dynamic

 Max Tensile T
 65 lbs
 20 lbs

 [289 N]
 [89 N]

 Max Compressive C
 65 lbs
 20 lbs

 [289 N]
 [89 N]

 Max Moment Mx
 60 in/lb
 15 in/lb

 [6.7 Nm]
 [1.6 Nm]

 Max Moment My
 60 in/lb
 20 in/lb

 [6.7 Nm]
 [2.2 Nm]

 Max Moment Mz
 60 in/lb
 15 in/lb

 [6.7 Nm]
 15 in/lb

 [6.7 Nm]
 [1.6 Nm]

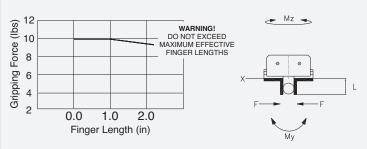
Material: High Strength, Hard Coated aluminum bronze alloys, Steel

Weight: 2 oz [56 g] **Piston Diameter:** .625 in [15.8 mm]

January 2009 - PATENTED Made in the USA

HOLDING FORCES CHART

LOADING INFORMATION

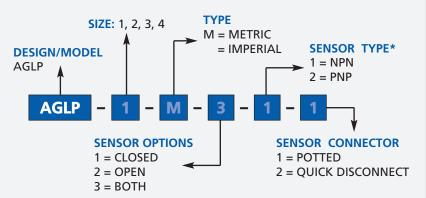


WARNING! Do not exceed tooling jaw length. See Chart above.

LOOK! More Technical specifications for sensors on "Sensors Accessories" page.

HOW TO ORDER

When ordering, please specify: Design/Model Number and Options.

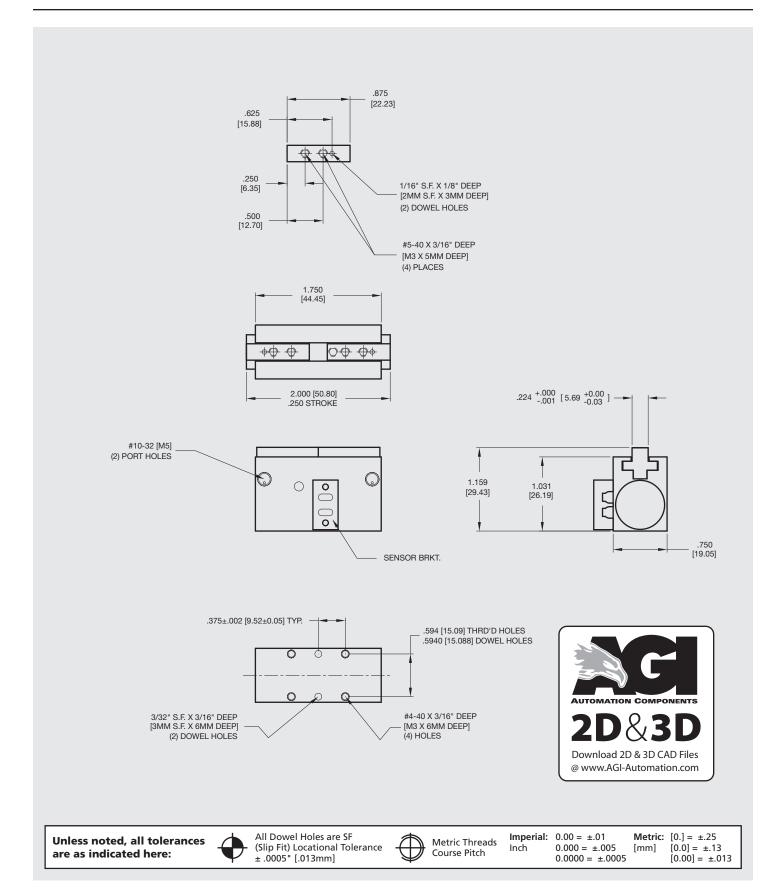


* NOTE: Hall Effect 4mm dia., 5-24 VDC, 22 mA and comes with 2 meter cable or quick disc.

Sensor Part # SHN01, SHNQ3, SHP01, SHPQ3



AGLP-1 Parallel Gripper T-Slot Bearing Series, Low Profile





AGLP-2 Parallel Gripper

T-Slot Bearing Series, Low Profile



FEATURES AND BENEFITS

- Jaws are T-Slot bearing supported to prevent jaw breakage and offer superior load bearing performance.
- Rugged rack and pinion synchronizing.
- High gripping force to weight ratio.
- Compact design with long stroke.
- True parallel jaw motion for easy tooling.
- Units are permanently lubricated for non-lube air operation, allowing for compliance with OSHA regulations.
- Hall effect sensors are available to monitor open and closed position of the jaws.
- AGLP is fully field repairable for cost savings and minimum down time

SPECIFICATIONS

Design: Parallel, Double Acting,

Synchronized Jaws

Stroke: 0.50 in [12.7 mm]

Gripping Force @ 80 PSI [5.5 BAR]

Closing: 10 lbs [44 N] Opening: 10 lbs [44 N]

Time:

Close: 0.12 sec [0.12 sec] Open: 0.12 sec [0.12 sec]

Pressure Range:

Low/High 10-100 PSI [.7-7 BAR]

Temperature Range:

Low/High -20°/180°F [-28°/80°C]

Side Play: ± 0.001 [.03 mm]

Loading Capacity:

 Max Tensile T
 Static of 5 lbs of 120 lbs of 120

Max Moment M_X

60 in/lb
[6.7 Nm]
[1.6 Nm]
Max Moment M_y

60 in/lb
[6.7 Nm]
[2.2 Nm]
Max Moment M_z

60 in/lb
[6.7 Nm]
[1.6 Nm]

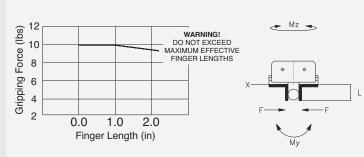
Material: High Strength, Hard Coated aluminum bronze alloys, Steel

Weight: 2 oz [56 g] **Piston Diameter:** .625 in [15.8 mm]

January 2009 - PATENTED Made in the USA

HOLDING FORCES CHART

LOADING INFORMATION

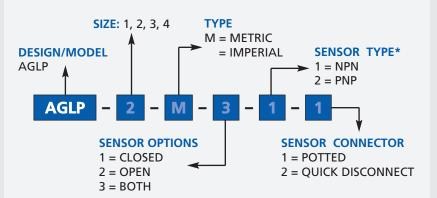


WARNING! Do not exceed tooling jaw length. See Chart above.

LOOK! More Technical specifications for sensors on "Sensors Accessories" page.

HOW TO ORDER

When ordering, please specify: Design/Model Number and Options.

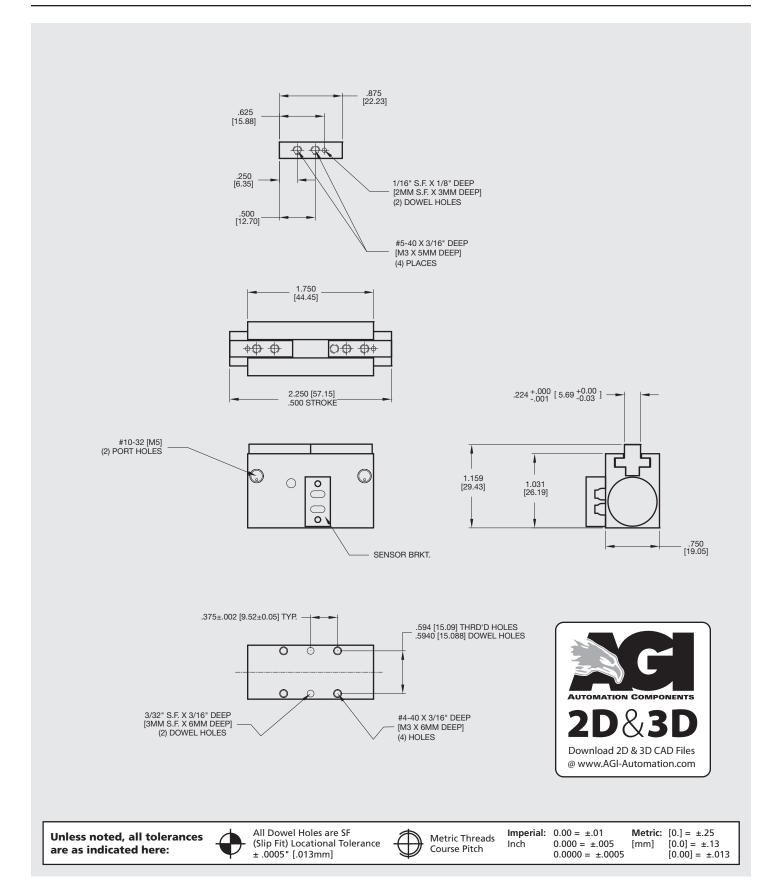


* NOTE: Hall Effect 4mm dia., 5-24 VDC, 22 mA and comes with 2 meter cable or quick disc.

Sensor Part # SHN01, SHNQ3, SHP01, SHPQ3



AGLP-2 Parallel Gripper T-Slot Bearing Series, Low Profile





AGLP-3 Parallel Gripper

T-Slot Bearing Series, Low Profile



FEATURES AND BENEFITS

- Jaws are T-Slot bearing supported to prevent jaw breakage and offer superior load bearing performance.
- Rugged rack and pinion synchronizing.
- High gripping force to weight ratio.
- Compact design with long stroke.
- True parallel jaw motion for easy tooling.
- Units are permanently lubricated for non-lube air operation, allowing for compliance with OSHA regulations.
- Hall effect sensors are available to monitor open and closed position of the jaws.
- AGLP is fully field repairable for cost savings and minimum down time.

SPECIFICATIONS

Design: Parallel, Double Acting,

Synchronized Jaws

Stroke: 0.75 in [19 mm]

Gripping Force @ 80 PSI [5.5 BAR]

Closing: 14 lbs [62 N] Opening: 14 lbs [62 N]

Time:

Close: 0.12 sec [0.12 sec] Open: 0.12 sec [0.12 sec]

Pressure Range:

Low/High 10-100 PSI [.7-7 BAR]

Temperature Range:

Low/High -20°/180°F [-28°/80°C]

Side Play: ± 0.001 [.03 mm]

Loading Capacity:

 Max Tensile T
 Static
 Dynamic

 120 lbs
 40 lbs

 [533 N]
 [177 N]

 Max Compressive C
 120 lbs
 40 lbs

 [533 N]
 [177 N]

 Max Moment Mx
 75 in/lb
 25 in/lb

 [8.5 Nm]
 [2.8 Nm]

 Max Moment My
 100 in/lb
 35 in/lb

 Max Moment My
 75 in/lb
 25 in/lb

Max Moment **M_z 7**5 in/lb 25 in/lb [8.5 Nm] [2.8 Nm]

Material: High Strength, Hard Coated aluminum bronze alloys, Steel

Weight: 5 oz [142 g] **Piston Diameter:** 0.700 in [17.7 mm]

January 2009 - PATENTED Made in the USA

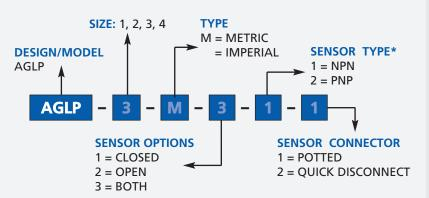
LOADING INFORMATION HOLDING FORCES CHART Mz 🚤 15 Gripping Force (lbs) Per Jaw 12 WARNING! DO NOT EXCEED MAXIMUM EFFECTIVE FINGER LENGTHS 9 6 3 0 2.0 3.0 0.0 1.0 Finger Length (in)

WARNING! Do not exceed tooling jaw length. See Chart above.

LOOK! More Technical specifications for sensors on "Sensors Accessories" page.

HOW TO ORDER

When ordering, please specify: Design/Model Number and Options.

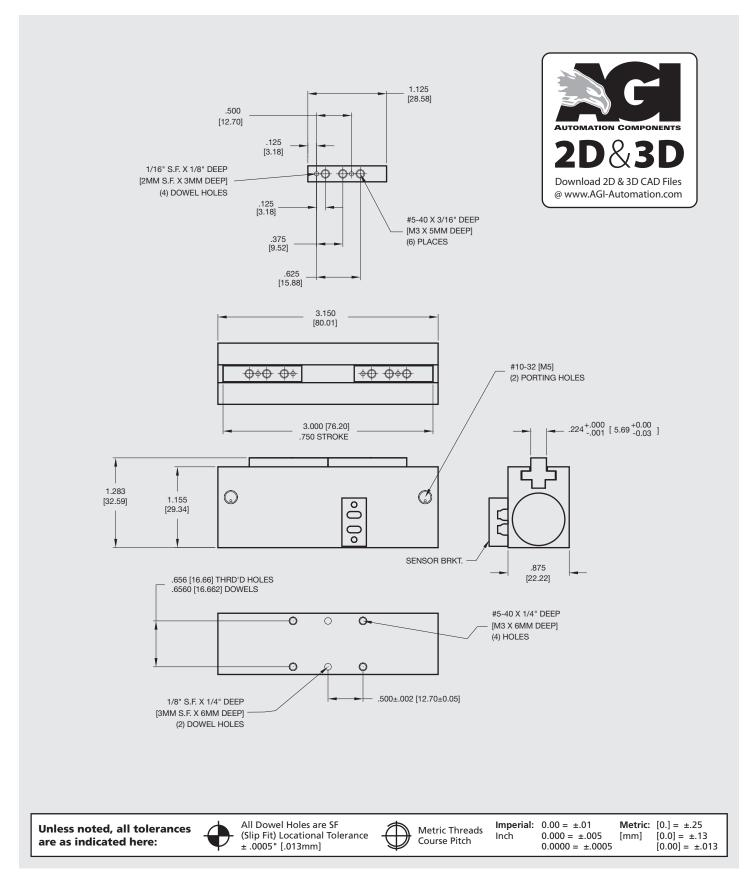


* NOTE: Hall Effect 4mm dia., 5-24 VDC, 22 mA and comes with 2 meter cable or quick disc.

Sensor Part # SHN01, SHNQ3, SHP01, SHPQ3



AGLP-3 Parallel Gripper T-Slot Bearing Series, Low Profile





AGLP-4 Parallel Gripper

T-Slot Bearing Series, Low Profile



FEATURES AND BENEFITS

- Jaws are T-Slot bearing supported to prevent jaw breakage and offer superior load bearing performance.
- Rugged rack and pinion synchronizing.
- High gripping force to weight ratio.
- Compact design with long stroke.
- True parallel jaw motion for easy tooling.
- Units are permanently lubricated for non-lube air operation, allowing for compliance with OSHA regulations.
- Hall effect sensors are available to monitor open and closed position of the jaws.
- AGLP is fully field repairable for cost savings and minimum down time

SPECIFICATIONS

Design: Parallel, Double Acting,

Synchronized Jaws

Stroke: 1.00 in [25.4 mm]

Gripping Force @ 80 PSI [5.5 BAR]

Closing: 14 lbs [62 N] Opening: 14 lbs [62 N]

Time:

Close: 0.12 sec [0.12 sec] Open: 0.12 sec [0.12 sec]

Pressure Range:

Low/High 10-120 PSI [.7-7 BAR]

Temperature Range:

Low/High -20°/180°F [-28°/80°C]

Side Play: ± 0.001 [.03 mm]

Loading Capacity:

 Max Tensile T
 Static
 Dynamic

 120 lbs
 40 lbs

 [533 N]
 [177 N]

 Max Compressive C
 120 lbs
 40 lbs

 [533 N]
 [177 N]

 Max Moment Mx
 75 in/lb [8.5 Nm]
 25 in/lb [2.8 Nm]

 Max Moment My
 100 in/lb [3.5 in/lb [11.3 Nm]]
 35 in/lb [3.9 Nm]

 Max Moment M2
 75 in/lb [25 in/lb [25]]

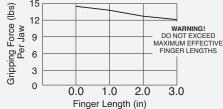
Max Moment **M_z 7**5 in/lb 25 in/lb [8.5 Nm] [2.8 Nm]

Material: High Strength, Hard Coated aluminum bronze alloys, Steel

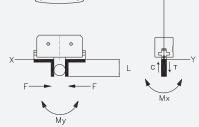
Weight: 5 oz [142 g] **Piston Diameter:** 0.700 in [17.7 mm]

January 2009 - PATENTED Made in the USA

HOLDING FORCES CHART LOADING INFORMATION Z Z



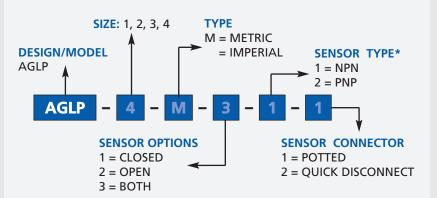
WARNING! Do not exceed tooling jaw length. See Chart above.



LOOK! More Technical specifications for sensors on "Sensors Accessories" page.

HOW TO ORDER

When ordering, please specify: Design/Model Number and Options.

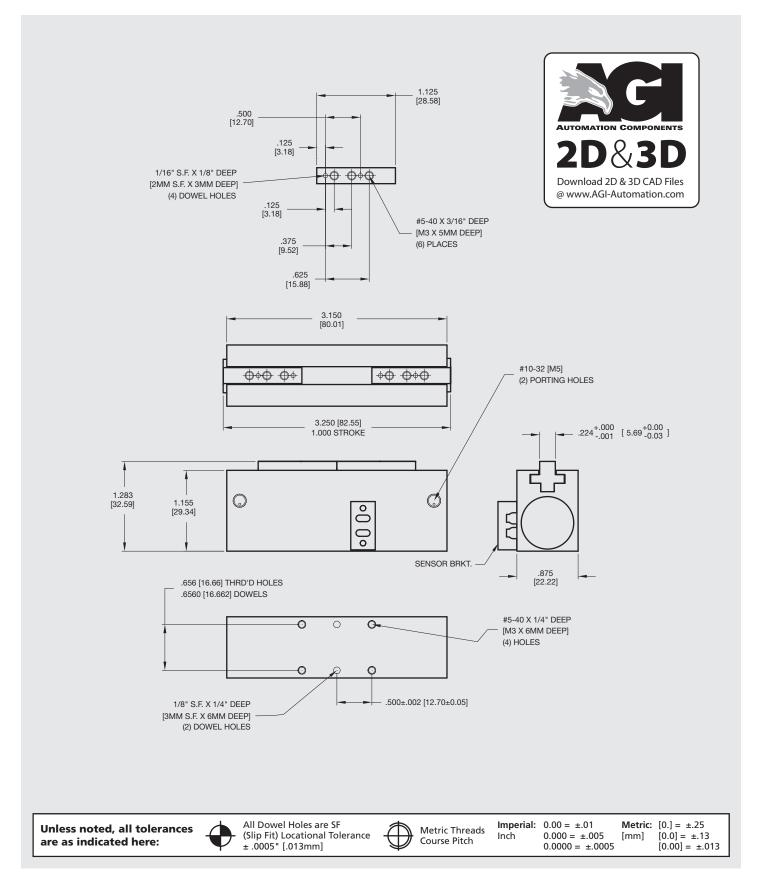


* NOTE: Hall Effect 4mm dia., 5-24 VDC, 22 mA and comes with 2 meter cable or quick disc.

Sensor Part # SHN01, SHNQ3, SHP01, SHPQ3



AGLP-4 Parallel Gripper T-Slot Bearing Series, Low Profile





AGP-187 Parallel Gripper

Double Guided Wedge



FEATURES AND BENEFITS

- · Jaws machined from S7 tool steel to prevent jaw breakage.
- Ultra high gripping force to weight ratio.
- True parallel jaw motion for easy tooling.
- Units are permanently lubricated for non-lube air operation, this allowing for compliance with OSHA regulations.
- Additional side mounting holes and side air ports for optional mounting and porting available.
- Proximity switches are available to monitor open and closed position of the jaws.
- Fully field repairable for cost savings and minimum down time.

SPECIFICATIONS

Design: Parallel, Double Acting,

Synchronized Jaws

Stroke: 0.16 in [4 mm]

Gripping Force @ 80 PSI [5.5 bar]:

Closing: 15 lbs [66 N] Opening: 16 lbs [71 N]

Time:

 Close:
 0.15 sec
 [0.15 sec]

 Open:
 0.15 sec
 [0.15 sec]

 Pressure Range:
 20-120 PSI [1.3-8 bar]

 Temperature Range:
 -20°-180°F [-28°-80°C]

Side Play: ± 0.001 [0.03 mm]

Repeatability from center:

±.002 [0.06 mm]

Loading Capacity:

	Static	Dynamic
Max Tensile T	50 lbs	7 lbs
	[222 N]	[31 N]
Max Compressive C	75 lbs	12 lbs
·	[333 N]	[53 N]

C4-4:-

 Max Moment Mx
 30 in/lb
 5 in/lb

 [3.4 Nm]
 [0.6 Nm]

 Max Moment My
 30 in/lb
 5 in/lb

 [3.4 Nm]
 [0.6 Nm]

 Max Moment Mz
 30 in/lb
 5 in/lb

 [3.4 Nm]
 5 in/lb

 [3.4 Nm]
 [0.6 Nm]

Material: High Strength, Hard

Coated aluminum bronze alloys, Steel

Weight: 3 oz. [85 g] **Piston Diameter:** 0.75 in [19 mm]

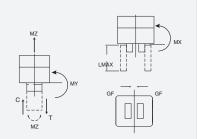
January 2009 - PATENTED Made in the USA

HOLDING FORCES CHART



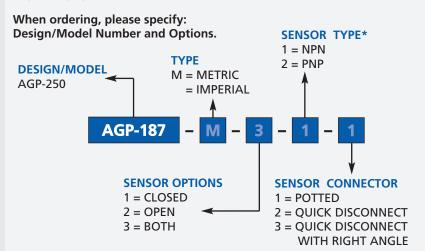
WARNING! Do not exceed tooling jaw length. See Chart above.

LOADING INFORMATION



LOOK! More Technical specifications for sensors on "Sensors Accessories" page.

HOW TO ORDER

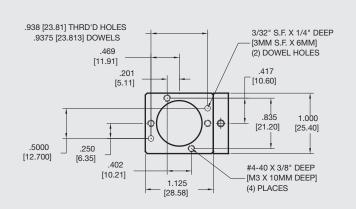


* NOTE: Proximity sensors are 4 mm dia., 12-30 VDC, 50 mA and comes with 2 meter cable or quick disc.

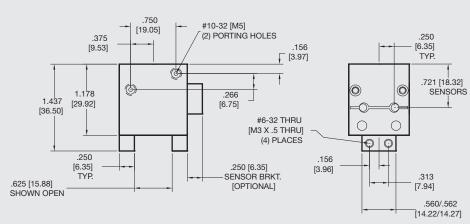
Sensor Part # SNC04, SNQ04, SPC04, SPQ04

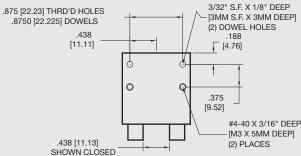


AGP-187 Parallel Gripper Double Guided Wedge









Unless noted, all tolerances are as indicated here:



All Dowel Holes are SF (Slip Fit) Locational Tolerance ± .0005" [.013mm]



Metric Threads Course Pitch

Imperial: $0.00 = \pm .01$ $0.000 = \pm .005$ Inch $0.0000 = \pm .0005$

Metric: $[0.] = \pm .25$ [mm] $[0.0] = \pm .13$ $[0.00] = \pm .013$



AGP-250 Parallel Gripper Double Guided Wedge



FEATURES AND BENEFITS

- · Jaws machined from S7 tool steel to prevent jaw breakage.
- Ultra high gripping force to weight ratio.
- True parallel jaw motion for easy tooling.
- Units are permanently lubricated for non-lube air operation, this allowing for compliance with OSHA regulations.
- Additional side mounting holes and side air ports for optional mounting and porting available.
- Proximity switches are available to monitor open and closed position of the jaws.
- Fully field repairable for cost savings and minimum down time.

SPECIFICATIONS

Design: Parallel, Double Acting,

Synchronized Jaws

0.25 in [6.3 mm] Stroke:

Gripping Force @ 80 PSI [5.5 bar]:

20 lbs [89 N] Closing: Opening: 22 lbs [97 N]

Time:

Close: 0.2 sec [0.2 sec] Open: 0.2 sec [0.2 sec] 30-120 PSI [2-8 bar] **Pressure Range:** Temperature Range: -20°-180°F [-28°-80°C]

Side Play: ± 0.001 [0.03 mm]

Static

100 lbs

Repeatability from center:

±.002 [0.06 mm]

Dynamic

15 lbs

Loading Capacity:

Max Tensile T

Max Compressive C	[444 N] 150 lbs [667 N]	[66.7 N] 25 lbs [111 N]
Max Moment Mx	90 in/lb [10 Nm]	15 in/lb [1.7 Nm]
N. 4 N. 4 4 - N. 4		
Max Moment My	90 in/lb	15 in/lb
	[10 Nm]	[1.7 Nm]
Max Moment Mz	90 in/lb	15 in/lb
	[10 Nm]	[1.7 Nm]

Material: High Strength, Hard

Coated aluminum bronze alloys, Steel

Weight: 4 oz. [113 g] **Piston Diameter:** 1.00 in [25.4 mm]

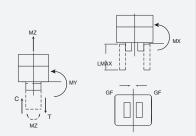
January 2009 - PATENTED Made in the USA

HOLDING FORCES CHART

25 20 WARNING Gripping Force (lbs) DO NOT EXCEED MAXIMUM EFFECTIVE FINGER LENGTHS L-MAX 15 10 5 0 0.5 1.0 Finger Length (in)

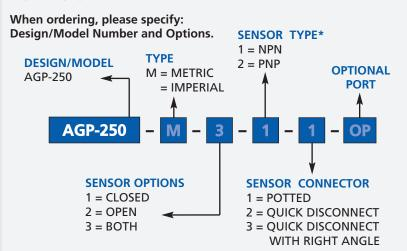
WARNING! Do not exceed tooling jaw length. See Chart above.

LOADING INFORMATION



LOOK! More Technical specifications for sensors on "Sensors Accessories" page.

HOW TO ORDER

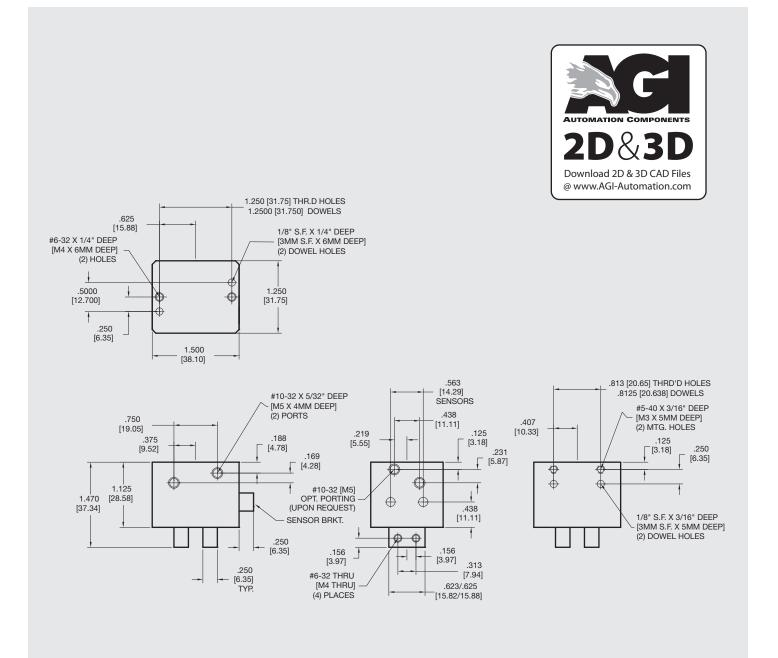


* NOTE: Proximity sensors are 4 mm dia., 12-30 VDC, 50 mA and comes with 2 meter cable or quick disc.

Sensor Part # SNC04, SNQ04, SPC04, SPQ04



AGP-250 Parallel Gripper Double Guided Wedge



Unless noted, all tolerances are as indicated here:



All Dowel Holes are SF (Slip Fit) Locational Tolerance ± .0005" [.013mm]



Metric Threads Course Pitch

Imperial: $0.00 = \pm .01$ $0.000 = \pm .005$ Inch $0.0000 = \pm .0005$

Metric: $[0.] = \pm .25$ [mm] $[0.0] = \pm .13$ $[0.00] = \pm .013$



AGP-375 Parallel Gripper

Double Guided Wedge



FEATURES AND BENEFITS

- Ultra high gripping force to weight ratio.
- True parallel jaw motion for easy tooling.
- Units are permanently lubricated for non-lube air operation, this allowing for compliance with OSHA regulations.
- Additional side mounting holes and side air ports for optional mounting and porting available.
- Proximity switches are available to monitor open and closed position of the jaws.
- Fully field repairable for cost savings and minimum down time.

SPECIFICATIONS

Design: Parallel, Double Acting,

Synchronized Jaws

Stroke: 0.375 in [9.5 mm]

Gripping Force @ 80 PSI [5.5 bar]:

Closing: 20 lbs [89 N] Opening: 22 lbs [97 N]

Time:

Close: 0.2 sec [0.2 sec]
Open: 0.2 sec [0.2 sec]
Pressure Range: 30-120 PSI [2-8 bar]
Temperature Range: -20°-180°F [-28°-80°C]

Side Play: ± 0.001 [0.03 mm]

Repeatability from center:

±.002 [0.06 mm]

Dvnamic

Loading Capacity:

Max Tensile T	200 lbs	25 lbs
	[889 N]	[111 N]
Max Compressive C	400 lbs	25 lbs
·	[1780 N]	[111 N]

Static

 Max Moment Mx
 150 in/lb [2.8 Nm]

 [17 Nm]
 [2.8 Nm]

 Max Moment My
 150 in/lb [2.8 Nm]

 Max Moment Mz
 150 in/lb [2.8 Nm]

 Max Moment Mz
 150 in/lb [2.8 Nm]

Material: High Strength, Hard

Coated aluminum bronze alloys, Steel

Weight: 7 oz. [198 g] **Piston Diameter:** 1.00 in [25.4 mm]

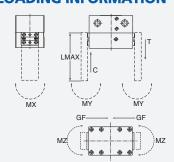
January 2009 - PATENTED Made in the USA

HOLDING FORCES CHART

30 WARNING! DO NOT EXCEED MAXIMUM EFFECTIVE FINGER LENGTHS L-MAX L

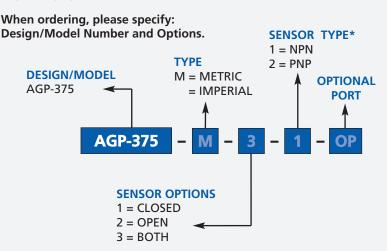
WARNING! Do not exceed tooling jaw length. See Chart above.

LOADING INFORMATION



LOOK! More Technical specifications for sensors on "Sensors Accessories" page.

HOW TO ORDER

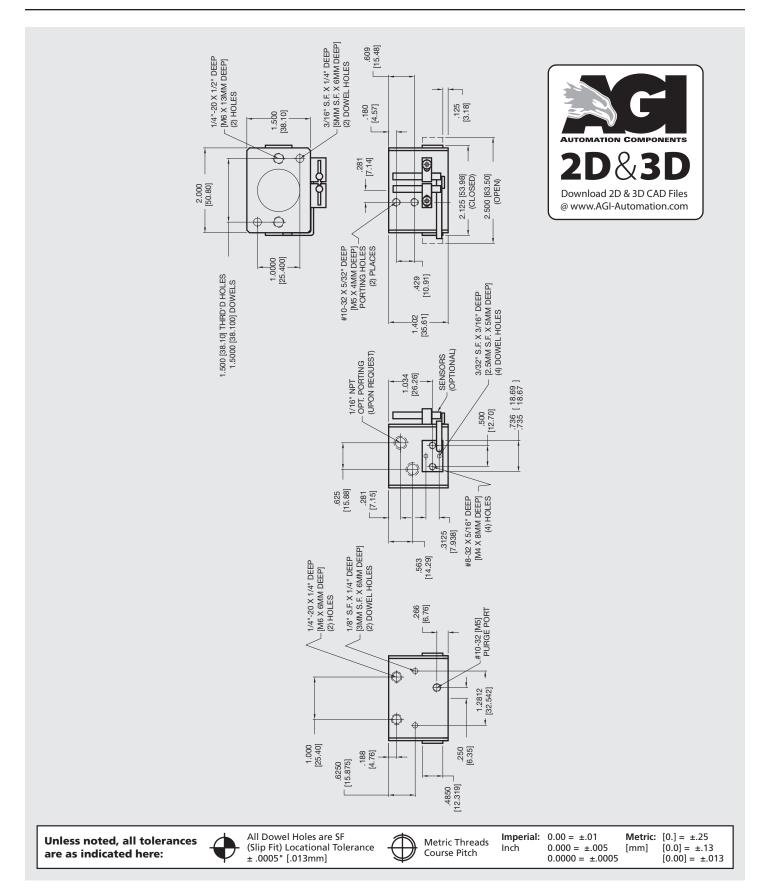


* NOTE: Proximity sensors are 4 mm dia., 12-30 VDC, 50 mA and comes with 2 meter cable or quick disc.

Sensor Part # SNC04, SPC04



AGP-375 Parallel Gripper Double Guided Wedge





AGP-500 Parallel Gripper

Double Guided Wedge



FEATURES AND BENEFITS

- Ultra high gripping force to weight ratio.
- True parallel jaw motion for easy tooling.
- Totally sealed unit with air purge:
 - (i) can be slightly pressurized to prevent debris or coolant from entering.
 - (ii) a vacuum can be applied to evacuate any contaminants from inside the unit in a clean room environment.
- Units are permanently lubricated for non-lube air operation, this allowing for compliance with OSHA regulations.
 - Additional side mounting holes & air ports for optional mounting/porting are available.
- Proximity switches are available to monitor open/closed position of the jaws.
- Fully field repairable for cost savings and minimum down time.

SPECIFICATIONS

Design: Parallel, Double Acting,

Synchronized Jaws

Stroke: 0.50 in [12.7 mm]

Gripping Force @ 80 PSI [5.5 bar]:

Closing: 37 lbs [164 N] Opening: 40 lbs [178 N]

Time:

 Close:
 0.2 sec
 [0.2 sec]

 Open:
 0.2 sec
 [0.2 sec]

 Pressure Range:
 30-120 PSI [2-8 bar]

 Temperature Range:
 -20°-180°F [-28°-80°C]

Side Play: ± 0.001 [0.03 mm]

Repeatability from center:

±.002 [0.06 mm]

Dynamic

Loading Capacity:

Max Tensile T	400 lbs	50 lbs
	[1780 N]	[222 N]
Max Compressive C	750 lbs	50 lbs
-	[3336 N]	[222 N]

Static

 Max Moment Mx
 300 in/lb
 50 in/lb

 [34 Nm]
 [5.6 Nm]

 Max Moment My
 300 in/lb
 50 in/lb

 [34 Nm]
 [5.6 Nm]

 Max Moment Mz
 300 in/lb
 50 in/lb

 [34 Nm]
 [5.6 Nm]

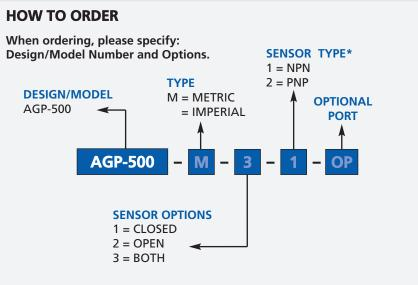
Material: High Strength, Hard

Coated aluminum bronze alloys, Steel

Weight: 11 oz. [311 g] **Piston Diameter:** 1.25 in [31.75 mm]

January 2009 - PATENTED Made in the USA

LOADING INFORMATION HOLDING FORCES CHART 40 Gripping Force (lbs) 35 30 25 20 15 10 GE 5 0 1.0 1.5 Finger Length (in) WARNING! Do not exceed tooling jaw length. **LOOK!** More Technical specifications for sensors on "Sensors Accessories" page. See Chart above.

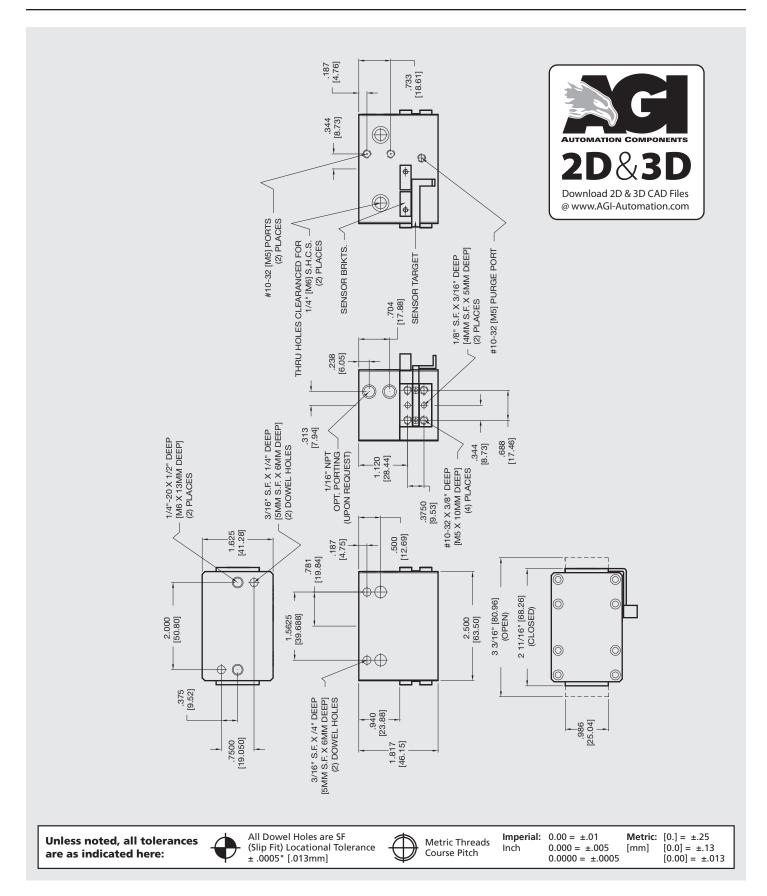


* NOTE: Proximity sensors are 4 mm dia., 12-30 VDC, 50 mA and comes with 2 meter cable or quick disc.

Sensor Part # SNC04, SPC04



AGP-500 Parallel Gripper Double Guided Wedge





AGPT-500 Parallel Gripper

T-Slot Bearing Series



FEATURES AND BENEFITS

- Jaws are T-Slot bearing supported to prevent jaw breakage and offer superior load bearing performance.
- High gripping force to weight ratio.
- True parallel jaw motion for easy tooling.
- Units are permanently lubricated for non-lube air operation, allowing for compliance with OSHA regulations.
- Proximity switches are available to monitor open and closed position of the jaws.
- AGPT is fully field repairable for cost savings and minimum down time.
- Linkage is guided in the body for precise center repeatability.

SPECIFICATIONS

Design: Parallel, Double Acting,

Synchronized Jaws

 Stroke:
 0.50 in
 [12.7 mm]

 Gripping Force Per Jaw @ 80 PSI [5.5 BAR]

 Closing:
 10 PSI
 [44 N]

 Opening:
 12 PSI
 [53 N]

Time:

Close: 0.12 sec [0.12 sec] Open: 0.12 sec [0.12 sec]

Pressure Range:

Low/High 10-120 PSI [.7-8 BAR]

Temperature Range:

Low/High -20°/180°F [-28°/80°C]

Side Play: ± 0.001 [.03 mm]

Repeatability

from Center: ± 0.002 [.06 mm]

Loading Capacity:

 Max Tensile T
 50 lbs
 15 lbs

 [222 N]
 [66.7 N]

 Max Compressive C
 50 lbs
 15 lbs

 [222 N]
 [66.7 N]

Max Moment M_X 50 in/lb 12 in/lb

[5.6 Nm] [1.3 Nm] Max Moment M_V 60 in/lb 15 in/lb

[6.7 Nm] [1.7 Nm] Max Moment M₂ 50 in/lb 12 in/lb [5.6 Nm] [1.3 Nm]

Material: High Strength, Hard Coated

aluminum bronze alloys, Steel

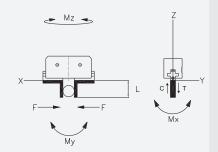
Weight: 5 oz [142 g] **Piston Diameter:** 0.625 in [15.8 mm]

January 2009 - PATENTED Made in the USA

HOLDING FORCES CHART

WARNING! Do not exceed tooling jaw length. See Chart above.

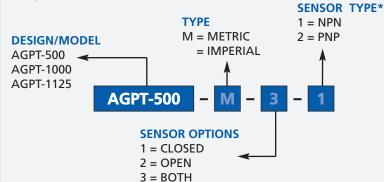
LOADING INFORMATION



LOOK! More Technical specifications for sensors on "Sensors Accessories" page.

HOW TO ORDER

When ordering, please specify: Design/Model Number and Options.

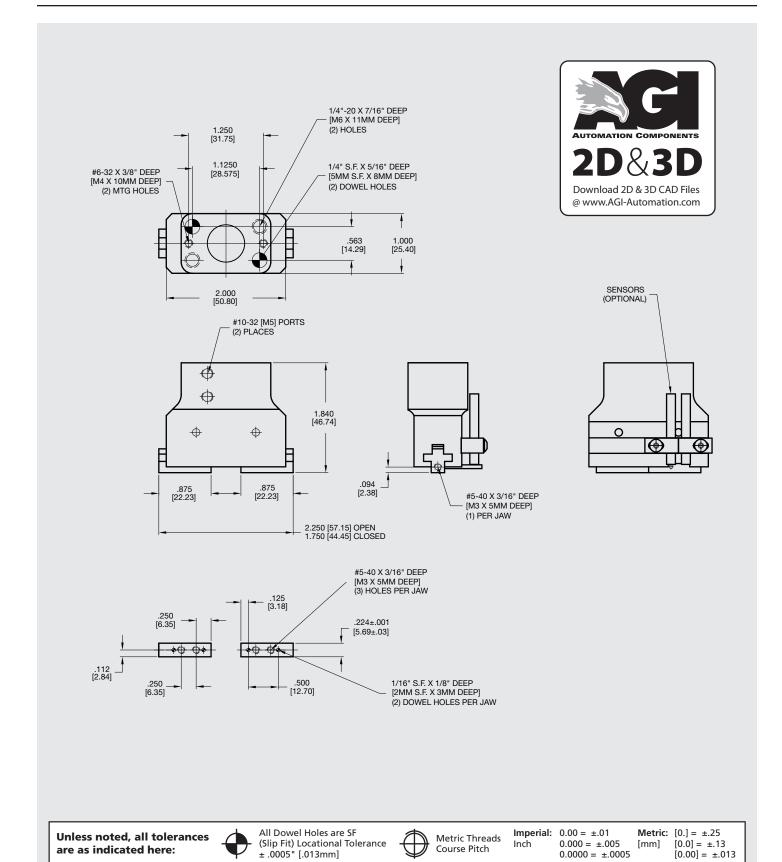


* NOTE: Proximity 4mm dia., 5-24 VDC, 22 mA and comes with 2 meter cable.

Sensor Part # SNC04, SPC04



AGPT-500 Parallel Gripper T-Slot Bearing Series





AGPT-1000 Parallel Gripper

T-Slot Bearing Series



FEATURES AND BENEFITS

- Jaws are T-Slot bearing supported to prevent jaw breakage and offer superior load bearing performance.
- High gripping force to weight ratio.
- True parallel jaw motion for easy tooling.
- Units are permanently lubricated for non-lube air operation, allowing for compliance with OSHA regulations.
- Proximity switches are available to monitor open and closed position of the jaws.
- AGPT is fully field repairable for cost savings and minimum down time.
- Linkage is guided in the body for precise center repeatability.

SPECIFICATIONS

Design: Parallel, Double Acting,

Synchronized Jaws

Stroke: 1.0 in [25.4 mm]

Gripping Force Per Jaw @ 80 PSI [5.5 BAR]

Closing: 15 PSI [67 N]
Opening: 17 PSI [75 N]

Time:

Close: 0.20 sec [0.20 sec]
Open: 0.20 sec [0.20 sec]

Pressure Range:

Low/High 10-120 PSI [.7-8 BAR]

Temperature Range:

Low/High -20°/180°F [-28°/80°C]

Side Play: ± 0.001 [.03 mm]

Repeatability

from Center: ± 0.001 [.03 mm]

Loading Capacity:

Max Moment M_V

 Max Tensile T
 Static 60 lbs 20 lbs [266 N] [88.9 N]

 Max Compressive C
 60 lbs 20 lbs 20 lbs 20 lbs [266 N] [88.9 N]

 Max Moment M_X
 100 in/lb 25 in/lb [11.3 Nm] [2.8 Nm]

120 in/lb 30 in/lb [13.5 Nm] [3.4Nm]

Max Moment M_z 100 in/lb 25 in/lb [11.3 Nm] [2.8 Nm]

Material: High Strength, Hard Coated

aluminum bronze alloys, Steel

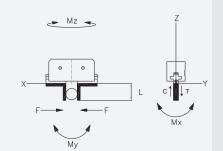
Weight: 8 oz [226 g] **Piston Diameter:** 0.75 in [19 mm]

January 2009 - PATENTED Made in the USA

HOLDING FORCES CHART

WARNING! Do not exceed tooling jaw length. See Chart above.

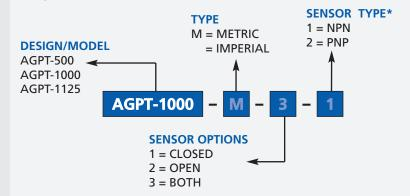
LOADING INFORMATION



LOOK! More Technical specifications for sensors on "Sensors Accessories" page.

HOW TO ORDER

When ordering, please specify: Design/Model Number and Options.

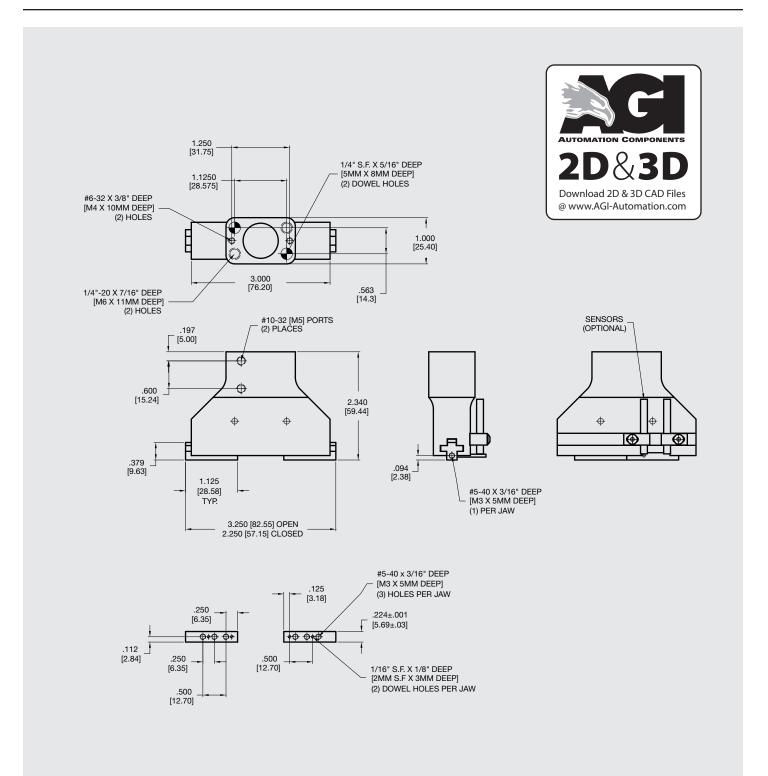


* NOTE: Proximity 4mm dia., 5-24 VDC, 22 mA and comes with 2 meter cable.

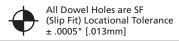
Sensor Part # SNC04, SPC04



AGPT-1000 Parallel Gripper T-Slot Bearing Series



Unless noted, all tolerances are as indicated here:





Imperial: $0.00 = \pm .01$ $0.000 = \pm .005$ Inch $0.0000 = \pm .0005$

Metric: $[0.] = \pm .25$ [mm] $[0.0] = \pm .13$ $[0.00] = \pm .013$



AGPT-1125 Parallel Gripper

T-Slot Bearing Series



FEATURES AND BENEFITS

- Jaws are T-Slot bearing supported to prevent jaw breakage and offer superior load bearing performance.
- High gripping force to weight ratio.
- True parallel jaw motion for easy tooling.
- Units are permanently lubricated for non-lube air operation, allowing for compliance with OSHA regulations.
- Proximity switches are available to monitor open and closed position of the jaws.
- AGPT is fully field repairable for cost savings and minimum down time.
- Linkage is guided in the body for precise center repeatabitity.

SPECIFICATIONS

Design: Parallel, Double Acting,

Synchronized Jaws

Stroke: 1.125 in [28.6 mm]

Gripping Force Per Jaw @ 80 PSI [5.5 BAR]

Closing: 30 PSI [133 N] Opening: 27 PSI [120 N]

Time:

Close: 0.20 sec [0.20 sec]
Open: 0.20 sec [0.20 sec]

Pressure Range:

Low/High 10-120 PSI [.7-8 BAR]

Temperature Range:

Low/High -20°/180°F [-28°/80°C]

Side Play: ± 0.001 [.03 mm]

Repeatability

from Center: ± 0.001 [.03 mm]

Loading Capacity:

Max Tensile T 100 lbs 30 lbs [444 N] [133 N]

Max Compressive C 100 lbs 30 lbs [444 N] [133 N]

Max Moment M_X 200 in/lb 25 in/lb [22.6 Nm] [5.6 Nm]

Max Moment **My** 250 in/lb 30 in/lb [28 Nm] [6.7Nm]

Max Moment M_z 200 in/lb 25 in/lb [22.6 Nm] [5.6 Nm]

Material: High Strength, Hard Coated aluminum bronze alloys, Steel

aluminum bronze anoys, steel

 Weight:
 1 lb. [.5 kg]

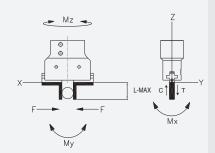
 Piston Diameter:
 1.00 in [25.4 mm]

January 2009 - PATENTED Made in the USA

HOLDING FORCES CHART

WARNING! Do not exceed tooling jaw length. See Chart above.

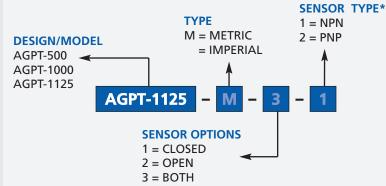
LOADING INFORMATION



LOOK! More Technical specifications for sensors on "Sensors Accessories" page.

HOW TO ORDER

When ordering, please specify: Design/Model Number and Options.

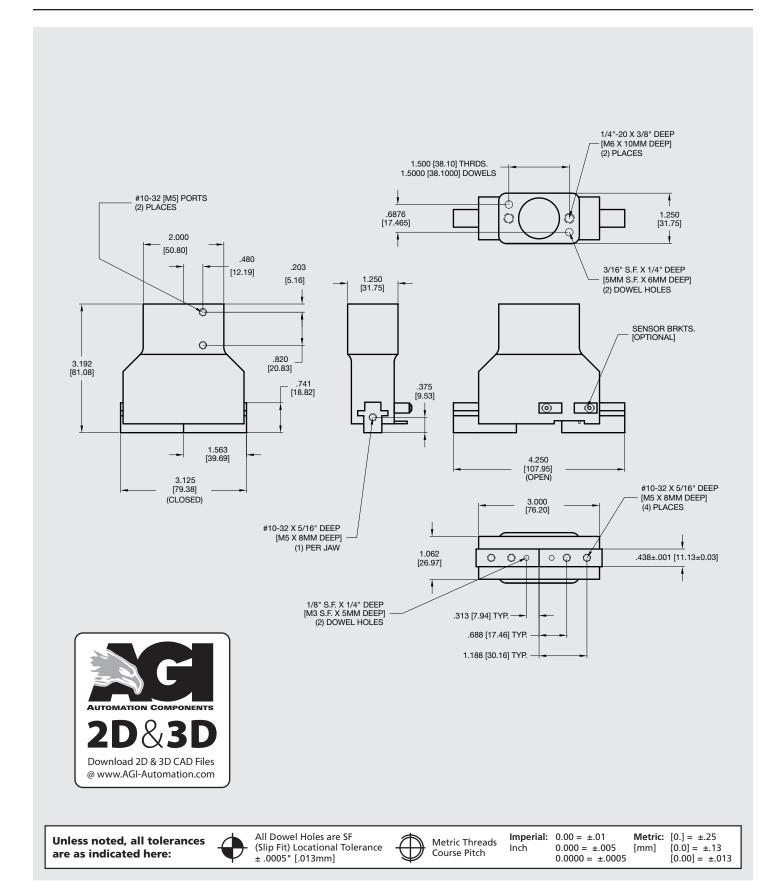


* NOTE: Proximity 4mm dia., 5-24 VDC, 22 mA and comes with 2 meter cable.

Sensor Part # SNC04, SPC04



AGPT-1125 Parallel Gripper T-Slot Bearing Series





AGW-250 Parallel Gripper

Wide-Body, Synchronous/Non-Synchronous



FEATURES AND BENEFITS

- Ultra high gripping force to weight ratio due to four opposing independent pistons that direct power to the jaws.
- True parallel jaw motion for easy tooling.
- Units are permanently lubricated for non-lube air operation, allowing for compliance with OSHA regulations.
- Large jaw support shafts are guided through the full width of the main body.
- Proximity switches are available to monitor open and closed position of the jaws.
- The AGW Series is fully field repairable for cost savings and minimum down time.
- Non-synchronous versions allow the gripper's jaws to comply to the part's centerline versus the gripper's centerline.

SPECIFICATIONS

Design: Parallel, Double Acting,

Synchronized Jaws

Stroke: .75 in [19 mm]

Thrust Force @ 80 PSI [5.5 BAR]

Closing: 20 lbs [89 N] Opening: 26 lbs [115 N]

Time:

Close: 0.2 sec [0.2 sec] Open: 0.2 sec [0.2 sec]

Pressure Range:

Low/High 20-120 PSI [1.7-8 BAR]

Temperature Range:

Low/High -20°/180°F [-28°/80°C]

Side Play: ± 0.001 [.03 mm]

Repeatability

from Center: ± 0.002 [.06 mm]

Static

[17 Nm]

100 in/lb 20 in/lb

Dynamic

[3.4Nm]

Loading Capacity:

Max Moment M₇

Max Tensile T 50 lbs [230 N] [44.5 N]

Max Compressive C 50 lbs 10 lbs [230 N] [44.5 N]

Max Moment M_X 100 in/lb 20 in/lb [11.3 Nm] [2.3 Nm]

Max Moment M_V 150 in/lb 30 in/lb

[11.3 Nm] [2.3 Nm]

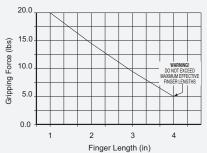
Material: High Strength, Hard Coated aluminum bronze alloys, Steel

Weight: 11 oz [311 g]

Piston Diameter: .500 in x 4 [12.7 mm]

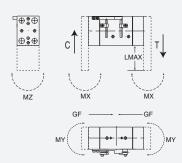
January 2009 - PATENTED Made in the USA

HOLDING FORCES CHART



WARNING! Do not exceed tooling jaw length. See Chart above.

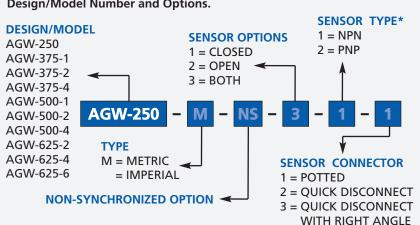
LOADING INFORMATION



LOOK! More Technical specifications for sensors on "Sensors Accessories" page.

HOW TO ORDER

When ordering, please specify: Design/Model Number and Options.

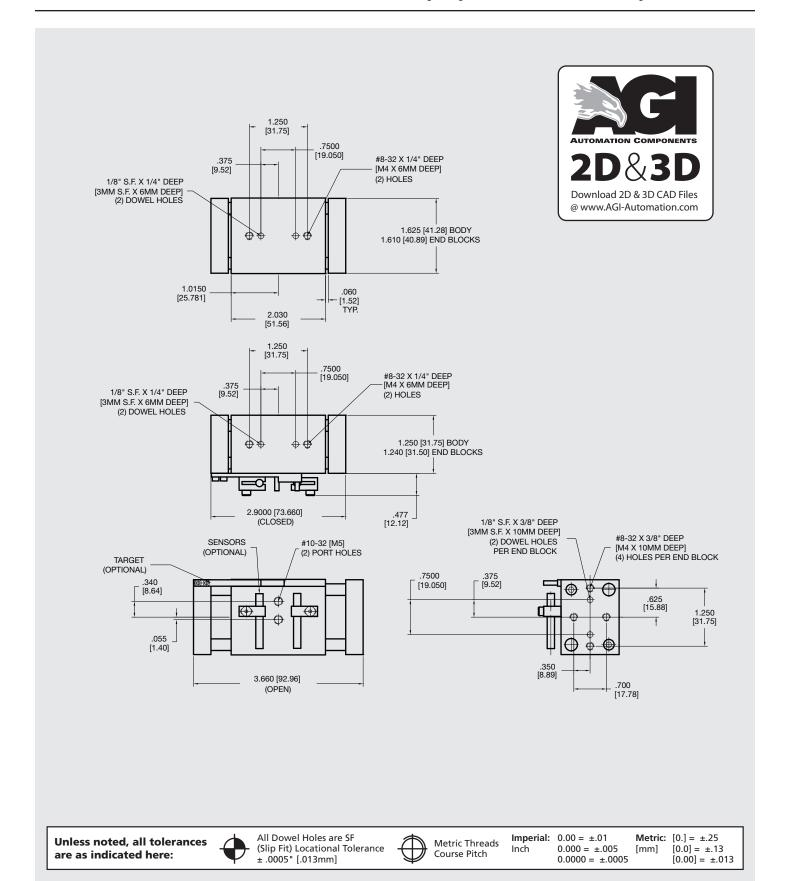


* NOTE: Proximity 4mm dia., 5-24 VDC, 22 mA and comes with 2 meter cable.

Sensor Part # SNQ04, SNC04, SPC04, SPQ04



AGW-250 Parallel Gripper Wide-Body, Synchronous/Non-Synchronous





AGW-375-1 Parallel Gripper

Wide-Body, Synchronous/Non-Synchronous



FEATURES AND BENEFITS

- Ultra high gripping force to weight ratio due to four opposing independent pistons that direct power to the jaws.
- True parallel jaw motion for easy tooling.
- Units are permanently lubricated for non-lube air operation, allowing for compliance with OSHA regulations.
- Large jaw support shafts are guided through the full width of the main body.
- Proximity switches are available to monitor open and closed position of the jaws.
- The AGW Series is fully field repairable for cost savings and minimum down time.
- Non-synchronous versions allow the gripper's jaws to comply to the part's centerline versus the gripper's centerline.

SPECIFICATIONS

Design: Parallel, Double Acting,

Synchronized Jaws

Stroke: 1 in [25.4 mm]

Gripping Force @ 80 PSI Per Jaw [5.5 BAR] Closing: 36 lbs [160 N]

Opening: 38 lbs [170 N]

Time:

Close: 0.3 sec [0.3 sec] Open: 0.3 sec [0.3 sec]

Pressure Range:

Low/High 20-120 PSI [1.7-8 BAR]

Temperature Range:

Low/High -20°/180°F [-28°/80°C]

Side Play: ± 0.001 [.03 mm]

Repeatability

from Center: ± 0.002 [.06 mm]

Loading Capacity:

 Max Tensile T
 Static 100 lbs 20 lbs [445 N] [89 N]

 Max Compressive C
 100 lbs 20 lbs [49 N]

 Max Moment Mx
 175 in/lb 35 in/lb [18 7 Nm] [4 Nm]

Max Moment My [18.7 Nm] [4 Nm] 250 in/lb 50 in/lb [28 Nm] [5.6Nm] Max Moment Mz 175 in/lb 35 in/lb [19.7 Nm] [4 Nm]

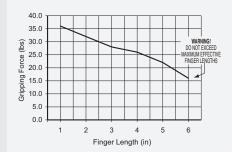
Material: High Strength, Hard Coated aluminum bronze alloys, Steel

 Weight:
 1.3 lbs [6 kg]

 Piston Diameter:
 .625 in x 4 [15.8 mm]

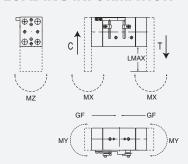
January 2009 - PATENTED Made in the USA

HOLDING FORCES CHART



WARNING! Do not exceed tooling jaw length. See Chart above.

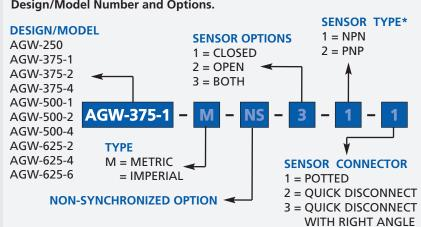
LOADING INFORMATION



LOOK! More Technical specifications for sensors on "Sensors Accessories" page.

HOW TO ORDER

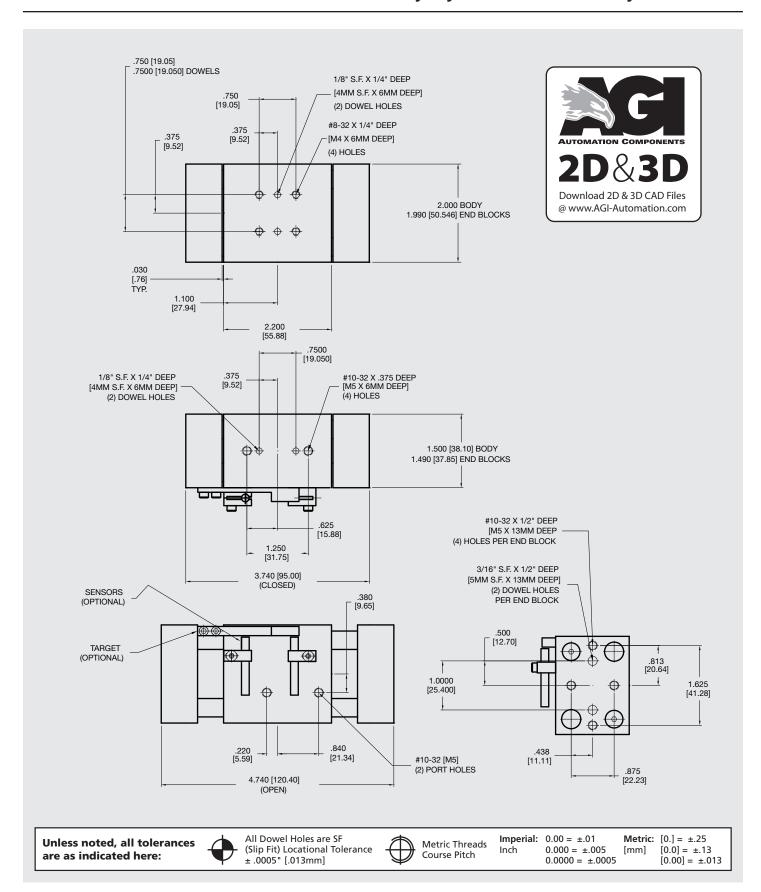
When ordering, please specify: Design/Model Number and Options.



* NOTE: Proximity 4mm dia., 5-24 VDC, 22 mA and comes with 2 meter cable.



AGW-375-1 Parallel Gripper Wide-Body, Synchronous/Non-Synchronous





AGW-375-2 Parallel Gripper

Wide-Body, Synchronous/Non-Synchronous



FEATURES AND BENEFITS

- Ultra high gripping force to weight ratio due to four opposing independent pistons that direct power to the jaws.
- True parallel jaw motion for easy tooling.
- Units are permanently lubricated for non-lube air operation, allowing for compliance with OSHA regulations.
- Large jaw support shafts are guided through the full width of the main body.
- Proximity switches are available to monitor open and closed position of the jaws.
- The AGW Series is fully field repairable for cost savings and minimum down time.
- Non-synchronous versions allow the gripper's jaws to comply to the part's centerline versus the gripper's centerline.

SPECIFICATIONS

Design: Parallel, Double Acting,

Synchronized Jaws

Stroke: 2 in [50.8 mm]

Gripping Force @ 80 PSI Per Jaw [5.5 BAR] Closing: 36 lbs [160 N]

Opening: 38 lbs [170 N]

Time:

Close: 0.3 sec [0.3 sec] Open: 0.3 sec [0.3 sec]

Pressure Range:

Low/High 20-120 PSI [1.7-8 BAR]

Temperature Range:

Low/High -20°/180°F [-28°/80°C]

Side Play: ± 0.001 [.03 mm]

Repeatability

from Center: ± 0.002 [.06 mm]

Loading Capacity:

 Max Tensile T
 Static 100 lbs 20 lbs [445 N]
 Earn 100 lbs 20 lbs [45 N]

 Max Compressive C
 100 lbs 20 lbs [445 N]
 20 lbs [89 N]

 Max Moment Mx
 175 in/lb 35 in/lb

Max Moment M_y

Max Moment M_y

Max Moment M_z

Max Moment M_z

175 in/lb 35 in/lb 50 in/lb [28 Nm] [5.6Nm]

175 in/lb 35 in/lb [19.5 Nm] [4 Nm]

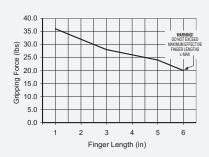
Material: High Strength, Hard Coated aluminum bronze alloys, Steel

 Weight:
 2 lbs [9 kg]

 Piston Diameter:
 .625 in x 4 [15.8 mm]

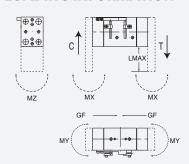
January 2009 - PATENTED Made in the USA

HOLDING FORCES CHART



WARNING! Do not exceed tooling jaw length. See Chart above.

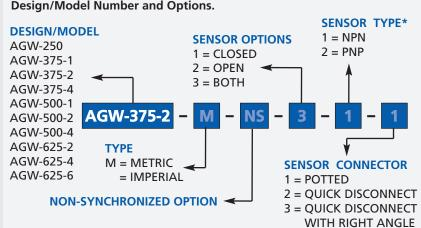
LOADING INFORMATION



LOOK! More Technical specifications for sensors on "Sensors Accessories" page.

HOW TO ORDER

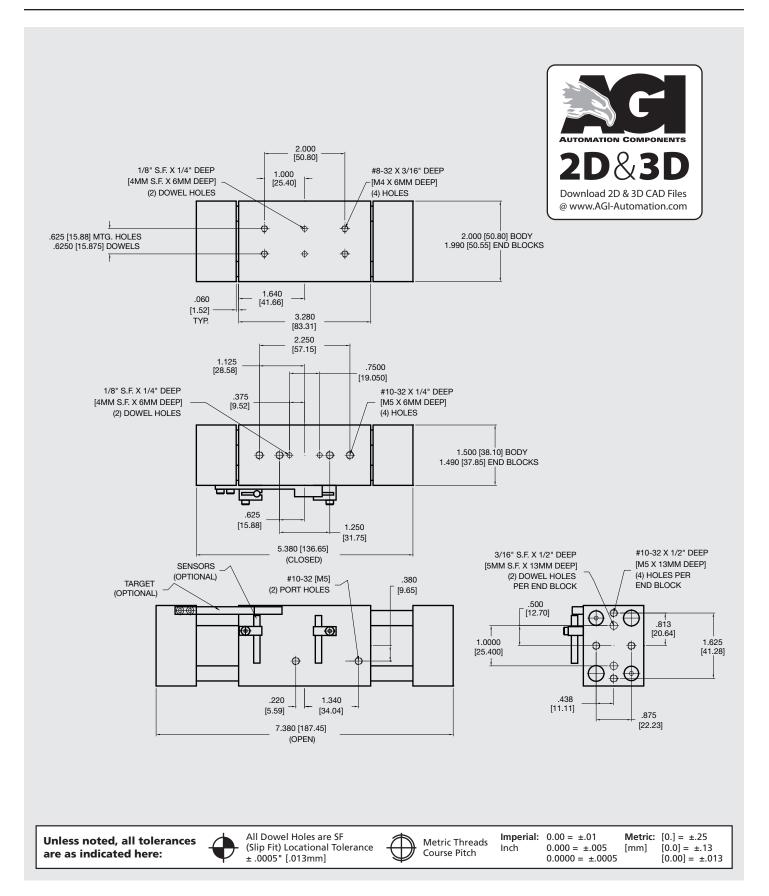
When ordering, please specify: Design/Model Number and Options.



* NOTE: Proximity 4mm dia., 5-24 VDC, 22 mA and comes with 2 meter cable.



AGW-375-2 Parallel Gripper Wide-Body, Synchronous/Non-Synchronous





AGW-375-4 Parallel Gripper

Wide-Body, Synchronous/Non-Synchronous



FEATURES AND BENEFITS

- Ultra high gripping force to weight ratio due to four opposing independent pistons that direct power to the jaws.
- True parallel jaw motion for easy tooling.
- Units are permanently lubricated for non-lube air operation, allowing for compliance with OSHA regulations.
- Large jaw support shafts are guided through the full width of the main body.
- Proximity switches are available to monitor open and closed position of the jaws.
- The AGW Series is fully field repairable for cost savings and minimum down time.
- Non-synchronous versions allow the gripper's jaws to comply to the part's centerline versus the gripper's centerline.

SPECIFICATIONS

Design: Parallel, Double Acting,

Synchronized Jaws

Stroke: 4 in [101.6 mm]

Gripping Force @ 80 PSI Per Jaw [5.5 BAR]

Closing: 36 lbs [160 N] Opening: 38 lbs [170 N]

Time:

Close: 0.6 sec [0.6 sec]
Open: 0.6 sec [0.6 sec]

Pressure Range:

Low/High 20-120 PSI [1.7-8 BAR]

Temperature Range:

Low/High -20°/180°F [-28°/80°C]

Side Play: ± 0.001 [.03 mm]

Repeatability

from Center: ± 0.002 [.06 mm]

Static

Dynamic

Loading Capacity:

Max Tensile T 100 lbs 20 lbs [445 N] [89 N] 100 lbs 20 lbs Max Compressive C [89 N] [445 N] 175 in/lb 35 in/lb Max Moment M_x [19.5 Nm] [4 Nm] Max Moment My 250 in/lb 50 in/lb

Max Moment My 250 in/lb 50 in/lb [28 Nm] [5.6Nm] Max Moment Mz 175 in/lb 35 in/lb [19.5 Nm] [4 Nm]

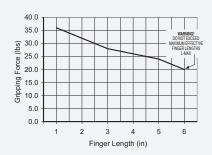
Material: High Strength, Hard Coated aluminum bronze alloys, Steel

 Weight:
 3.2 lbs
 [1.5 kg]

 Piston Diameter:
 .625 in x 4 [15.8 mm]

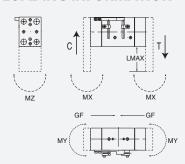
 January 2009 - PATENTED
 Made in the USA

HOLDING FORCES CHART



WARNING! Do not exceed tooling jaw length. See Chart above.

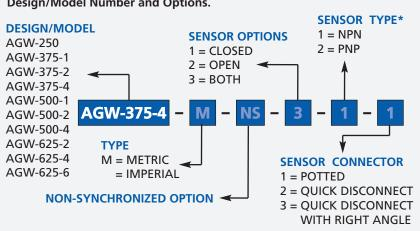
LOADING INFORMATION



LOOK! More Technical specifications for sensors on "Sensors Accessories" page.

HOW TO ORDER

When ordering, please specify: Design/Model Number and Options.

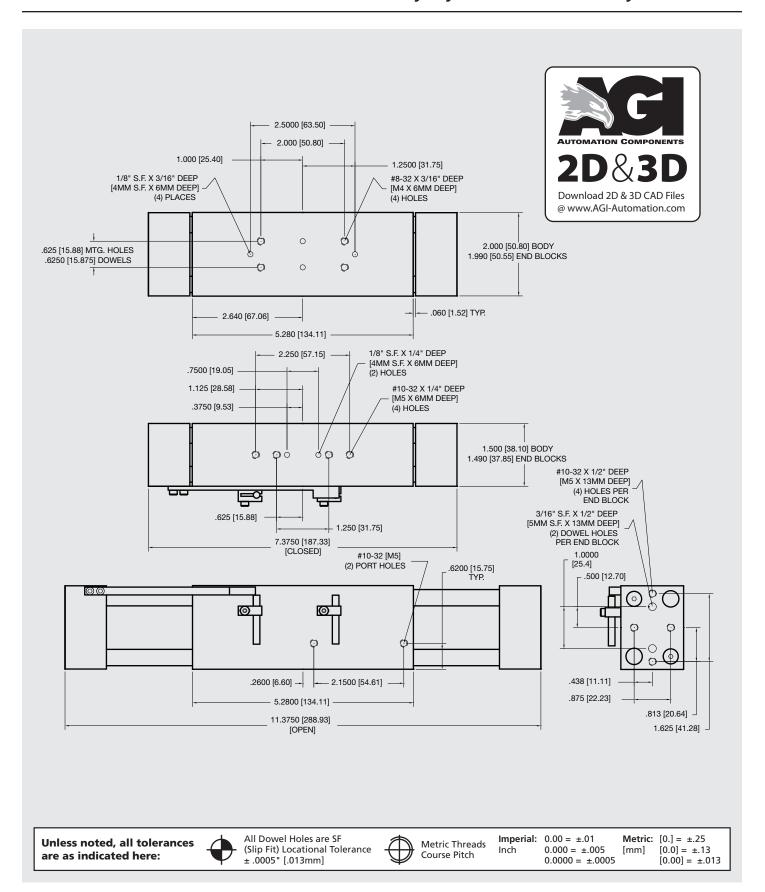


* NOTE: Proximity 4mm dia., 5-24 VDC, 22 mA and comes with 2 meter cable.



AGW-375-4 Parallel Gripper

Wide-Body, Synchronous/Non-Synchronous





AGW-500-1 Parallel Gripper

Wide-Body, Synchronous/Non-Synchronous



FEATURES AND BENEFITS

- Ultra high gripping force to weight ratio due to four opposing independent pistons that direct power to the jaws.
- True parallel jaw motion for easy tooling.
- Units are permanently lubricated for non-lube air operation, allowing for compliance with OSHA regulations.
- Large jaw support shafts are guided through the full width of the main body.
- Proximity switches are available to monitor open and closed position of the jaws.
- The AGW Series is fully field repairable for cost savings and minimum down time.
- Non-synchronous versions allow the gripper's jaws to comply to the part's centerline versus the gripper's centerline.

SPECIFICATIONS

Design: Parallel, Double Acting,

Synchronized Jaws

Stroke: 1.5 in [38.1 mm]

Gripping Force @ 80 PSI Per Jaw [5.5 BAR]

Closing: 84 lbs [373 N] Opening: 86 lbs [383 N]

Time:

Close: 0.3 sec [0.3 sec] Open: 0.3 sec [0.3 sec]

Pressure Range:

Low/High 20-120 PSI [1.7-8 BAR]

Temperature Range:

Low/High -20°/180°F [-28°/80°C]

Side Play: ± 0.001 [.03 mm]

Repeatability

from Center: ± 0.002 [.06 mm]

Loading Capacity:

 Max Tensile T
 Static
 Dynamic

 Max Tensile T
 500 lbs
 50 lbs

 [2220 N]
 [222 N]

 Max Compressive C
 500 lbs
 50 lbs

 [2220 N]
 [222 N]

Max Moment M_X 500 in/lb 50 in/lb [56.5 Nm] [5.6 Nm] Max Moment M_y 750 in/lb 75 in/lb [85 Nm] [8.5Nm] Max Moment M_z 500 in/lb 50 in/lb [56.5 Nm] [5.6 Nm]

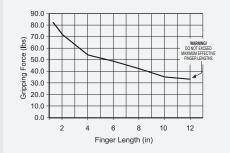
Material: High Strength, Hard Coated aluminum bronze alloys, Steel

 Weight:
 3 lbs
 [1.4 kg]

 Piston Diameter:
 .875 in x 4 [22.3 mm]


January 2009 - PATENTED Made in the USA

HOLDING FORCES CHART



WARNING! Do not exceed tooling jaw length. See Chart above.

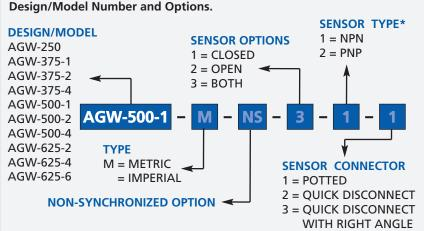
LOADING INFORMATION



LOOK! More Technical specifications for sensors on "Sensors Accessories" page.

HOW TO ORDER

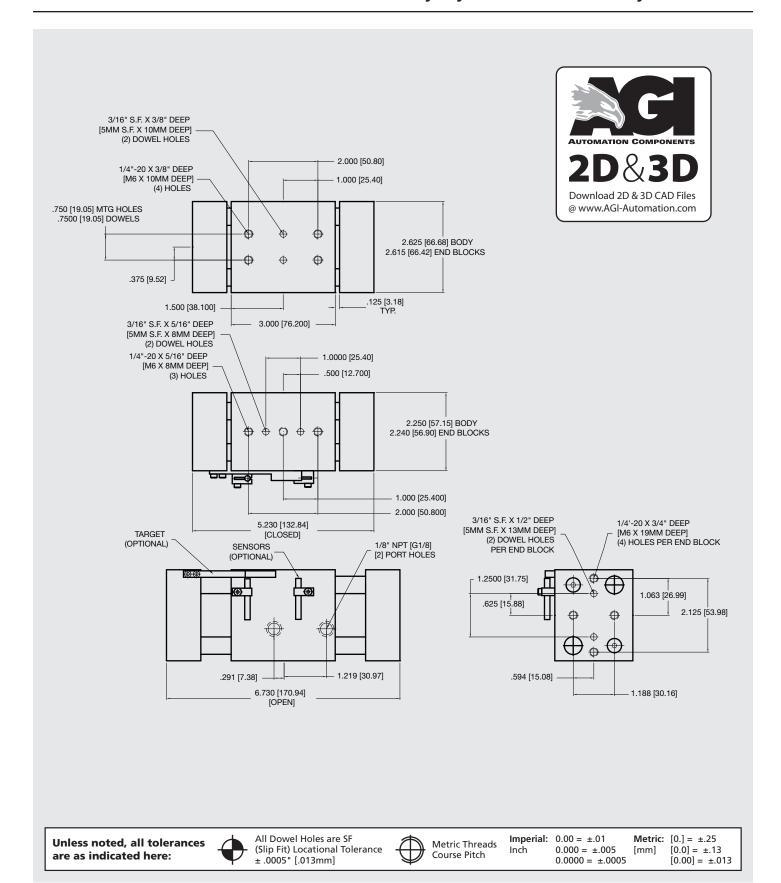
When ordering, please specify: Design/Model Number and Options.



* NOTE: Proximity 4mm dia., 5-24 VDC, 22 mA and comes with 2 meter cable.



AGW-500-1 Parallel Gripper Wide-Body, Synchronous/Non-Synchronous





AGW-500-2 Parallel Gripper

Wide-Body, Synchronous/Non-Synchronous



FEATURES AND BENEFITS

- Ultra high gripping force to weight ratio due to four opposing independent pistons that direct power to the jaws.
- True parallel jaw motion for easy tooling.
- Units are permanently lubricated for non-lube air operation, allowing for compliance with OSHA regulations.
- Large jaw support shafts are guided through the full width of the main body.
- Proximity switches are available to monitor open and closed position of the jaws.
- The AGW Series is fully field repairable for cost savings and minimum down time.
- Non-synchronous versions allow the gripper's jaws to comply to the part's centerline versus the gripper's centerline.

SPECIFICATIONS

Design: Parallel, Double Acting, Synchronized Jaws

Stroke: 2.5 in [63.5 mm]

Gripping Force @ 80 PSI Per Jaw [5.5 BAR]

Closing: 84 lbs [373 N] Opening: 86 lbs [383 N]

Time:

Close: 0.3 sec [0.3 sec] Open: 0.3 sec [0.3 sec]

Pressure Range:

Low/High 20-120 PSI [1.7-8 BAR]

Temperature Range:

Low/High -20°/180°F [-28°/80°C]

Side Play: ± 0.001 [.03 mm]

Repeatability

from Center: ± 0.002 [.06 mm]

Loading Capacity:

Static Dynamic Max Tensile T 500 lbs 50 lbs [2220 N] [222 N] Max Compressive C 500 lbs 50 lbs [2220 N] [222 N] 500 in/lb Max Moment M_x 50 in/lb [56.5 Nm] [5.6 Nm] Max Moment M_V 750 in/lb 75 in/lb [85 Nm] [8.5Nm] 500 in/lb 50 in/lb Max Moment M₇ [56.5 Nm] [5.6 Nm]

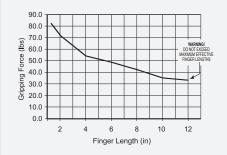
Material: High Strength, Hard Coated aluminum bronze alloys, Steel

Weight: 4 lbs [1.8 kg]

Piston Diameter: .875 in x 4 [22.3 mm]

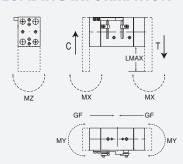
January 2009 - PATENTED Made in the USA

HOLDING FORCES CHART



WARNING! Do not exceed tooling jaw length. See Chart above.

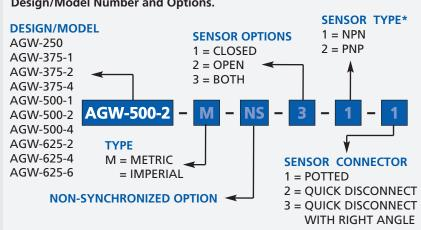
LOADING INFORMATION



LOOK! More Technical specifications for sensors on "Sensors Accessories" page.

HOW TO ORDER

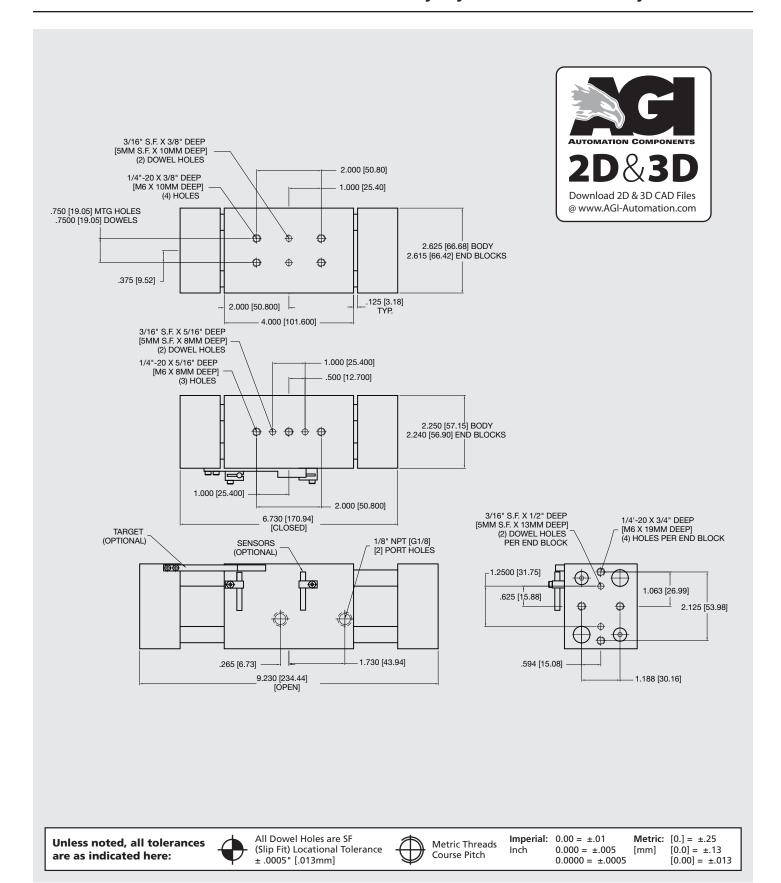
When ordering, please specify: Design/Model Number and Options.



* NOTE: Proximity 4mm dia., 5-24 VDC, 22 mA and comes with 2 meter cable.



AGW-500-2 Parallel Gripper Wide-Body, Synchronous/Non-Synchronous





AGW-500-4 Parallel Gripper

Wide-Body, Synchronous/Non-Synchronous



FEATURES AND BENEFITS

- Ultra high gripping force to weight ratio due to four opposing independent pistons that direct power to the jaws.
- True parallel jaw motion for easy tooling.
- Units are permanently lubricated for non-lube air operation, allowing for compliance with OSHA regulations.
- Large jaw support shafts are guided through the full width of the main body.
- Proximity switches are available to monitor open and closed position of the jaws.
- The AGW Series is fully field repairable for cost savings and minimum down time.
- Non-synchronous versions allow the gripper's jaws to comply to the part's centerline versus the gripper's centerline.

SPECIFICATIONS

Design: Parallel, Double Acting, Synchronized Jaws

Stroke: 4 in [101.6 mm]

Gripping Force @ 80 PSI Per Jaw [5.5 BAR]

Closing: 84 lbs [373 N] Opening: 86 lbs [383 N]

Time:

Close: 0.5 sec [0.5 sec] Open: 0.5 sec [0.5 sec]

Pressure Range:

Low/High 20-120 PSI [1.7-8 BAR]

Temperature Range:

Low/High -20°/180°F [-28°/80°C]

Side Play: ± 0.001 [.03 mm]

Repeatability

from Center: ± 0.002 [.06 mm]

Loading Capacity:

Dynamic Static Max Tensile T 500 lbs 50 lbs [2220 N] [222 N] Max Compressive C 500 lbs 50 lbs [2220 N] [222 N] 500 in/lb Max Moment M_x 50 in/lb [56.5 Nm] [5.6 Nm] Max Moment M_V 750 in/lb 75 in/lb [85 Nm] [8.5Nm] 500 in/lb 50 in/lb Max Moment M₇ [56.5 Nm] [5.6 Nm]

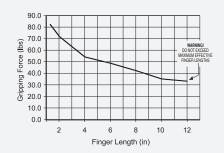
Material: High Strength, Hard Coated aluminum bronze alloys, Steel

Weight: 6 lbs [2.7 kg]

Piston Diameter: .875 in x 4 [22.3 mm]

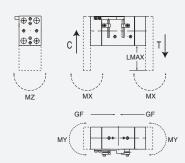
January 2009 - PATENTED Made in the USA

HOLDING FORCES CHART



WARNING! Do not exceed tooling jaw length. See Chart above.

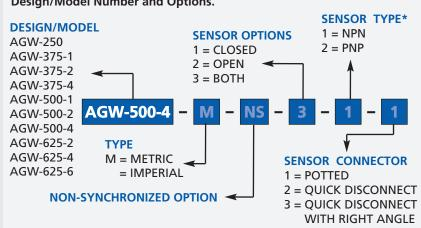
LOADING INFORMATION



LOOK! More Technical specifications for sensors on "Sensors Accessories" page.

HOW TO ORDER

When ordering, please specify: Design/Model Number and Options.

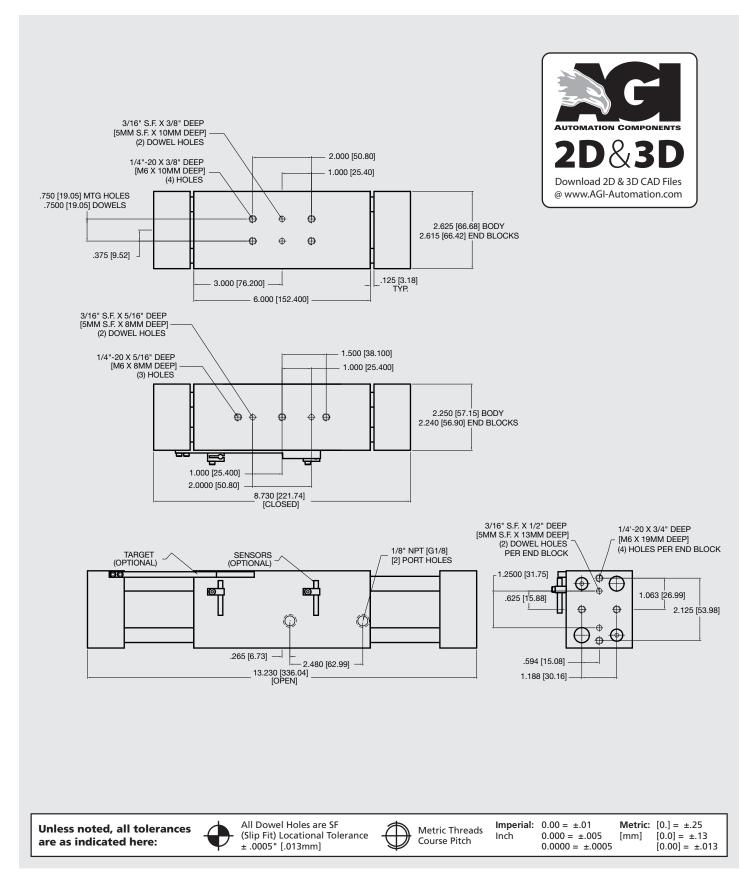


* NOTE: Proximity 4mm dia., 5-24 VDC, 22 mA and comes with 2 meter cable.



AGW-500-4 Parallel Gripper

Wide-Body, Synchronous/Non-Synchronous





AGW-625-2 Parallel Gripper

Wide-Body, Synchronous/Non-Synchronous



FEATURES AND BENEFITS

- Ultra high gripping force to weight ratio due to four opposing independent pistons that direct power to the jaws.
- True parallel jaw motion for easy tooling.
- Units are permanently lubricated for non-lube air operation, allowing for compliance with OSHA regulations.
- Pistons seals are quad ring type for long service life.
- Large jaw support shafts are guided through the full width of the main body.
- Proximity switches are available to monitor open and closed position of the jaws.
- The AGW Series is fully field repairable for cost savings and minimum down time.
- Non-synchronous versions allow the gripper's jaws to comply to the part's centerline versus the gripper's centerline.

SPECIFICATIONS

Design: Parallel, Double Acting,

Synchronized Jaws

Stroke: 2 in [50.8 mm]

Gripping Force @ 80 PSI Per Jaw [5.5 BAR] Closing: 130 lbs [578 N]

Opening: 130 lbs [576 N]

Time:

Close: 0.3 sec [0.3 sec] Open: 0.3 sec [0.3 sec]

Pressure Range:

Low/High 20-120 PSI [1.7-8 BAR]

Temperature Range:

Low/High -20°/180°F [-28°/80°C]

Side Play: ± 0.001 [.03 mm]

Repeatability

from Center: ± 0.002 [.06 mm]

Loading Capacity:

 Max Tensile T
 Static
 Dynamic

 1300 lbs
 150 lbs

 [5700 N]
 [667 N]

 Max Compressive C
 1300 lbs
 150 lbs

 [5700 N]
 [667 N]

Max Moment M_x 1100 in/lb 120 in/lb [124 Nm] [13.5 Nm]
Max Moment M_y 1500 in/lb 130 in/lb [170 Nm] [14.7Nm]

Max Moment M_z 1100 in/lb 120 in/lb [124 Nm] [13.5 Nm]

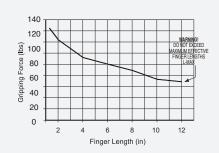
Material: High Strength, Hard Coated aluminum bronze alloys, Steel

Weight: 6.3 lbs [2.9 kg]

Piston Diameter: 1.625 in [41.3 mm]


January 2009 - PATENTED Made in the USA

HOLDING FORCES CHART



WARNING! Do not exceed tooling jaw length. See Chart above.

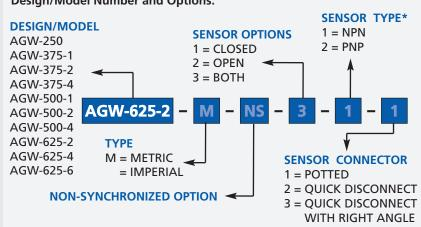
LOADING INFORMATION



LOOK! More Technical specifications for sensors on "Sensors Accessories" page.

HOW TO ORDER

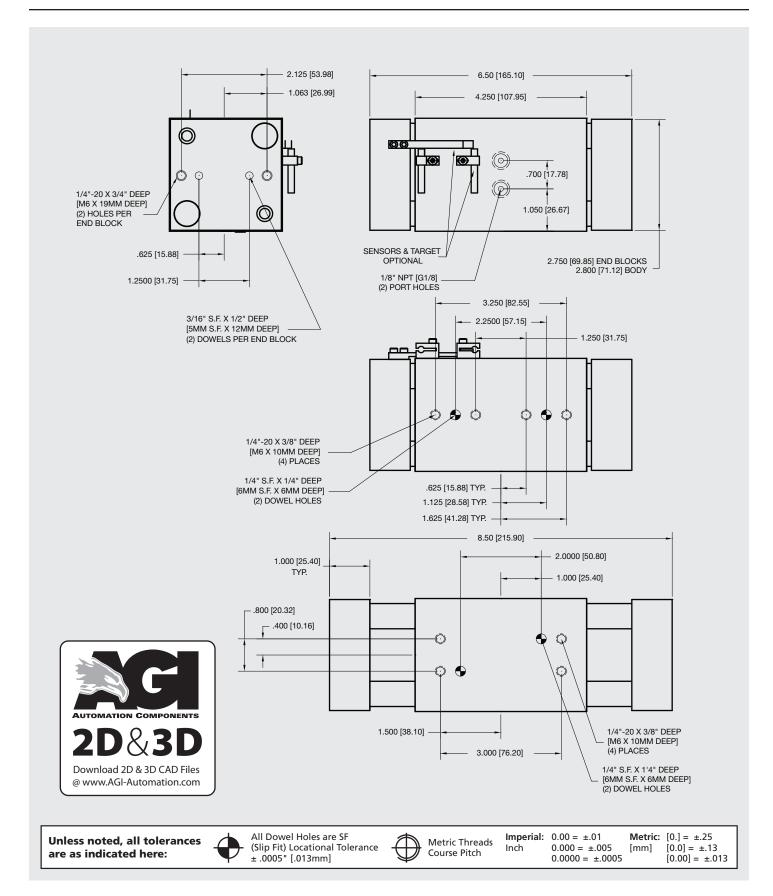
When ordering, please specify: Design/Model Number and Options.



* NOTE: Proximity 4mm dia., 5-24 VDC, 22 mA and comes with 2 meter cable.



AGW-625-2 Parallel Gripper Wide-Body, Synchronous/Non-Synchronous





AGW-625-4 Parallel Gripper

Wide-Body, Synchronous/Non-Synchronous



FEATURES AND BENEFITS

- Ultra high gripping force to weight ratio due to four opposing independent pistons that direct power to the jaws.
- True parallel jaw motion for easy tooling.
- Units are permanently lubricated for non-lube air operation, allowing for compliance with OSHA regulations.
- Large jaw support shafts are guided through the full width of the main body.
- Proximity switches are available to monitor open and closed position of the jaws.
- The AGW Series is fully field repairable for cost savings and minimum down time.
- Non-synchronous versions allow the gripper's jaws to comply to the part's centerline versus the gripper's centerline.

SPECIFICATIONS

Design: Parallel, Double Acting, Synchronized Jaws

Stroke: 4 in [101.6 mm]

Gripping Force @ 80 PSI Per Jaw [5.5 BAR]

Closing: 130 lbs [578 N]
Opening: 132 lbs [587 N]

Time:

Close: 0.3 sec [0.3 sec] Open: 0.3 sec [0.3 sec]

Pressure Range:

Low/High 20-120 PSI [1.7-8 BAR]

Temperature Range:

Low/High -20°/180°F [-28°/80°C]

Side Play: ± 0.001 [.03 mm]

Repeatability

from Center: ± 0.002 [.06 mm]

Static

Dynamic

[124 Nm] [13.5 Nm]

Loading Capacity:

Max Tensile T 1300 lbs 150 lbs [5700 N] [667 N]

Max Compressive C 1300 lbs 150 lbs [5700 N] [667 N]

Max Moment M_X

1100 in/lb 120 in/lb
[124 Nm] [13.5 Nm]

Max Moment M_y

1500 in/lb 130 in/lb
[170 Nm] [14.7Nm]

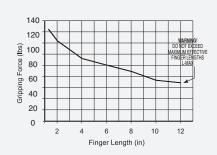
Max Moment M_z

1100 in/lb 120 in/lb

Material: High Strength, Hard Coated aluminum bronze alloys, Steel

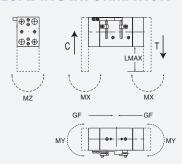
Weight: 8 lbs [3.6 kg]
Piston Diameter: 1.625 in [41.3 mm]
January 2009 - PATENTED Made in the USA

HOLDING FORCES CHART



WARNING! Do not exceed tooling jaw length. See Chart above.

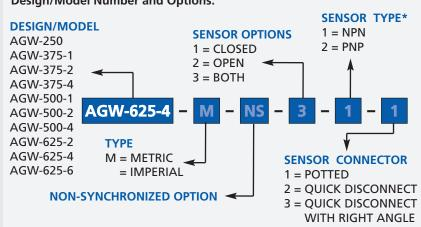
LOADING INFORMATION



LOOK! More Technical specifications for sensors on "Sensors Accessories" page.

HOW TO ORDER

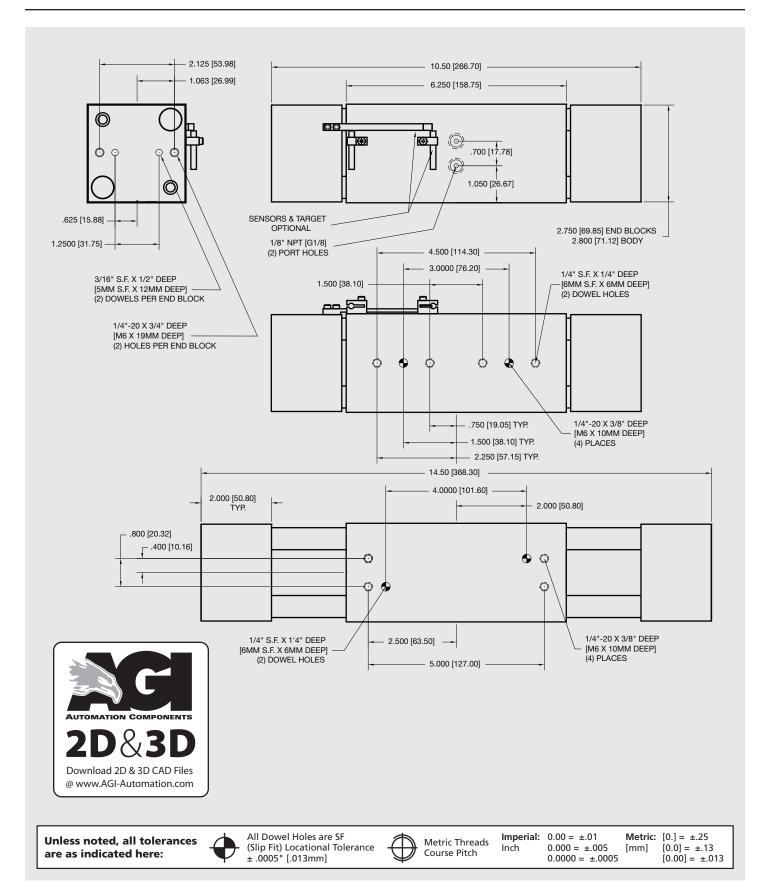
When ordering, please specify: Design/Model Number and Options.



* NOTE: Proximity 4mm dia., 5-24 VDC, 22 mA and comes with 2 meter cable.




AGW-625-4 Parallel Gripper Wide-Body, Synchronous/Non-Synchronous





AGW-625-6 Parallel Gripper

Wide-Body, Synchronous/Non-Synchronous



FEATURES AND BENEFITS

- Ultra high gripping force to weight ratio due to four opposing independent pistons that direct power to the jaws.
- True parallel jaw motion for easy tooling.
- Units are permanently lubricated for non-lube air operation, allowing for compliance with OSHA regulations.
- Large jaw support shafts are guided through the full width of the main body.
- Proximity switches are available to monitor open and closed position of the jaws.
- The AGW Series is fully field repairable for cost savings and minimum down time.
- Non-synchronous versions allow the gripper's jaws to comply to the part's centerline versus the gripper's centerline.

SPECIFICATIONS

Design: Parallel, Double Acting, Synchronized Jaws

Stroke: 6 in [152.4 mm]

Gripping Force @ 80 PSI Per Jaw [5.5 BAR]

Closing: 130 lbs [578 N] Opening: 132 lbs [587 N]

Time:

Close: 0.3 sec [0.3 sec]
Open: 0.3 sec [0.3 sec]

Pressure Range:

Low/High 20-120 PSI [1.7-8 BAR]

Temperature Range:

Low/High -20°/180°F [-28°/80°C]

Side Play: ± 0.001 [.03 mm]

Repeatability

from Center: ± 0.002 [.06 mm]

Loading Capacity:

 Max Tensile T
 1300 lbs [5700 N]
 150 lbs [667 N]

 Max Compressive C
 1300 lbs 150 lbs [5700 N]
 150 lbs [667 N]

Max Moment M_X

Max Moment M_y

Max Moment M_y

Max Moment M_z

1100 in/lb 120 in/lb

[124 Nm] [13.5 Nm]

1500 in/lb 130 in/lb

[170 Nm] [14.7Nm]

Max Moment M_z

1100 in/lb 120 in/lb

[124 Nm] [13.5 Nm]

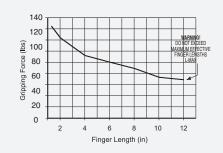
Material: High Strength, Hard Coated aluminum bronze alloys, Steel

 Weight:
 9.7 lbs
 [4.4 kg]

 Piston Diameter:
 1.625 in
 [41.3 mm]


January 2009 - PATENTED Made in the USA

HOLDING FORCES CHART



WARNING! Do not exceed tooling jaw length. See Chart above.

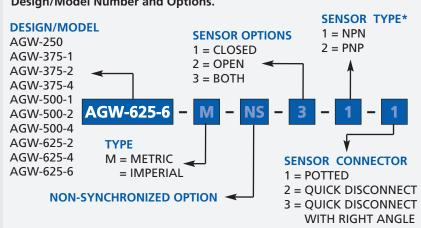
LOADING INFORMATION



LOOK! More Technical specifications for sensors on "Sensors Accessories" page.

HOW TO ORDER

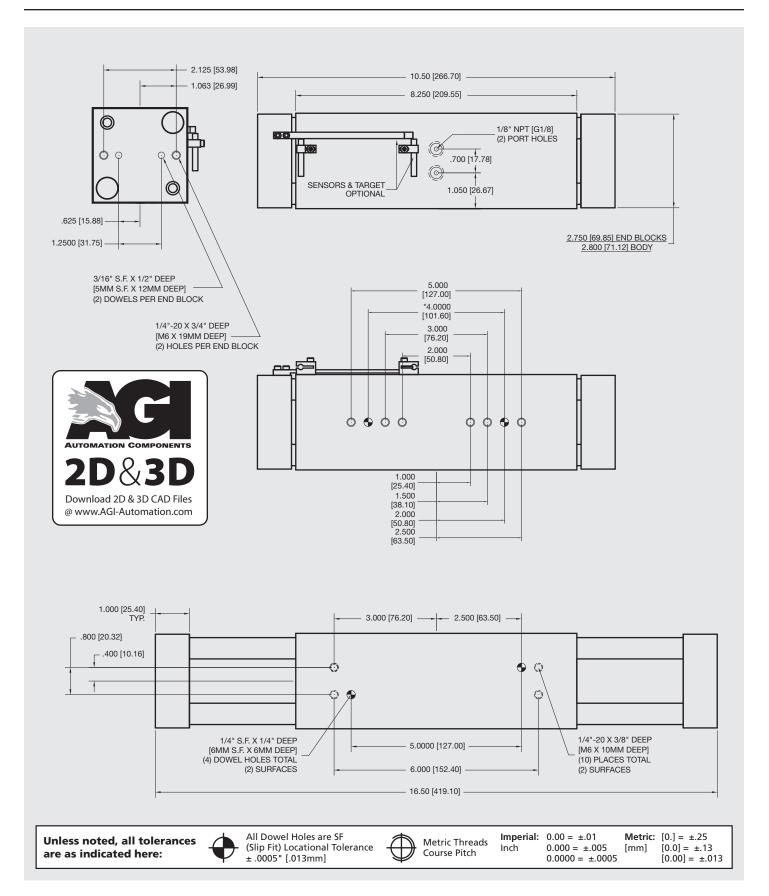
When ordering, please specify: Design/Model Number and Options.



* NOTE: Proximity 4mm dia., 5-24 VDC, 22 mA and comes with 2 meter cable.



AGW-625-6 Parallel Gripper Wide-Body, Synchronous/Non-Synchronous





AGP-23 Three Jaw Parallel Gripper

T-Slot Bearing Series



FEATURES AND BENEFITS

- Jaws are T-Slot bearing supported to prevent jaw breakage and offer superior load bearing performance.
- High gripping force to weight ratio.
- Compact design with long stroke.
- True parallel jaw motion for easy tooling.
- Units are permanently lubricated for non-lube air operation, allowing for compliance with OSHA regulations.
- Hall effect sensors are available to monitor open and closed position of the jaws.
- AGP is fully field repairable for cost savings and minimum down time.
- Multiple mounting surfaces on jaw for easy tooling.
- Optional stripper plate ensures part preload in location upon release.

SPECIFICATIONS

Design: Parallel, Double Acting,

Synchronized Jaws

Stroke: .30 in [7.6mm]

Gripping Force @ 80 PSI [5.5 BAR]

Closing: 29 lbs [129 N] Opening: 26 lbs [115 N]

Time:

Close: 0.22 sec [0.22 sec] Open: 0.22 sec [0.22 sec]

Pressure Range:

Low/High 30-120 PSI [2-8 BAR]

Temperature Range:

Low/High -20°/180°F [-28°/80°C]

Side Play: ± 0.001 [.03 mm]

Repeatability

from Center: ± 0.002 [.06 mm]

Loading Capacity:

 Max Tensile T
 Static
 Dynamic

 100 lbs
 100 lbs

 1300 N]
 [444 N]

 Max Compressive C
 300 lbs
 100 lbs

[1300 N]

[444 N]

Max Moment M_x 250 in/lb 75 in/lb

[2.8 Nm] [8.5 Nm]
Max Moment My

Max Moment Mz

[2.8 Nm] [8.5 Nm]
[2.8 Nm] [8.5 Nm]

Max Moment Mz

[150 in/lb 75 in/lb
[17 Nm] [8.5 Nm]

Material: High Strength, Hard Coated aluminum bronze alloys, Steel

L4: 0 -- (255 -1

Weight: 9 oz [255 g] **Piston Diameter:** 1.25 in [32 mm]

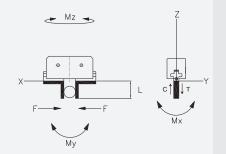
January 2009 - PATENTED Made in the USA

HOLDING FORCES CHART

30 25 WARNING! DO NOT EXCEED MEDICAL ENGINE PRIOR LENGTHIS PRIOR L

WARNING! Do not exceed tooling jaw length. See Chart above.

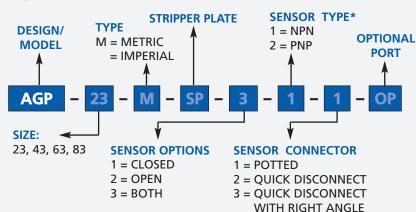
LOADING INFORMATION



LOOK! More Technical specifications for sensors on "Sensors Accessories" page.

HOW TO ORDER

When ordering, please specify: Design/Model Number and Options.

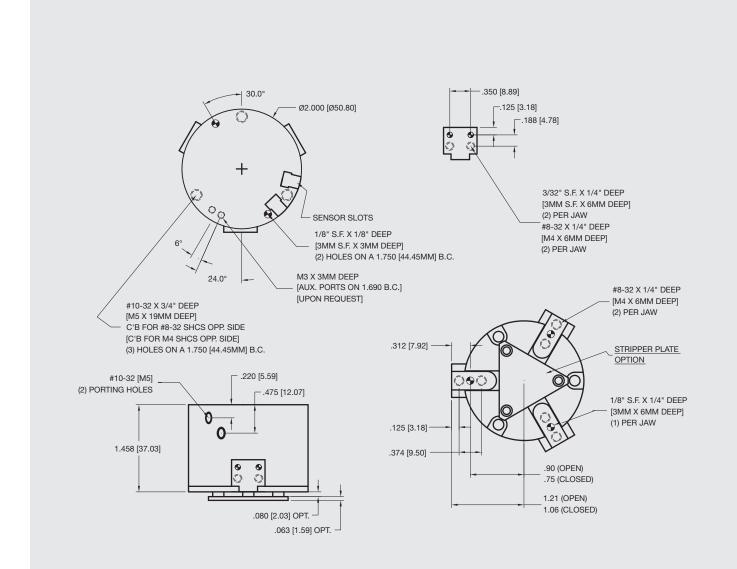


* NOTE: Hall Effect 4mm dia., 5-24 VDC, 22 mA and comes with 2 meter cable.

Sensor Part # SHN02, SHNQ4, SHP02, SHPQ4



AGP-23 Three Jaw Parallel Gripper T-Slot Bearing Series





Unless noted, all tolerances are as indicated here:



All Dowel Holes are SF (Slip Fit) Locational Tolerance ± .0005" [.013mm]



Metric Threads Course Pitch

Imperial: $0.00 = \pm .01$ $0.000 = \pm .005$ $0.0000 = \pm .0005$

Metric: $[0.] = \pm .25$ [mm] $[0.0] = \pm .13$ $[0.00] = \pm .013$



AGP-43 Three Jaw Parallel Gripper

T-Slot Bearing Series



FEATURES AND BENEFITS

- Jaws are T-Slot bearing supported to prevent jaw breakage and offer superior load bearing performance.
- High gripping force to weight ratio.
- Compact design with long stroke.
- True parallel jaw motion for easy tooling.
- Units are permanently lubricated for non-lube air operation, allowing for compliance with OSHA regulations.
- Hall effect sensors are available to monitor open and closed position of the jaws.
- AGP is fully field repairable for cost savings and minimum down time.
- Multiple mounting surfaces on jaw for easy tooling.
- Optional stripper plate ensures part preload in location upon release.

SPECIFICATIONS

Design: Parallel, Double Acting, Synchronized Jaws

Stroke: .40 in [10.2 mm]

Gripping Force @ 80 PSI [5.5 BAR]

Closing: 80 lbs [355 N] Opening: 86 lbs [382 N]

Time:

Close: 0.22 sec [0.22 sec] Open: 0.22 sec [0.22 sec]

Pressure Range:

Low/High 30-120 PSI [2-8 BAR]

Temperature Range:

Low/High -20°/180°F [-28°/80°C]

Side Play: ± 0.001 [.03 mm]

Repeatability

from Center: ± 0.002 [.06 mm]

Loading Capacity:

 Max Tensile T
 Static 760 lbs 270 lbs [3380 N]
 270 lbs [1200 N]

 Max Compressive C
 760 lbs 270 lbs

[3380 N] [1200 N]

760 in/lb 270 in/lb

Max Moment M_X Max Moment M_V

[85.8 Nm] [30.5 Nm] 760 in/lb 270 in/lb

Max Moment M₂

[85.8 Nm] [30.5 Nm] 300 in/lb 100 in/lb [34 Nm] [11.2 Nm]

Material: High Strength, Hard Coated aluminum bronze alloys, Steel

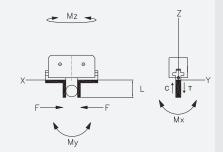
Weight: 1.0 lbs [.5 kg] **Piston Diameter:** 2.0 in. [50.8 mm]

January 2009 - PATENTED Made in the USA

HOLDING FORCES CHART

WARNING! Do not exceed tooling jaw length. See Chart above.

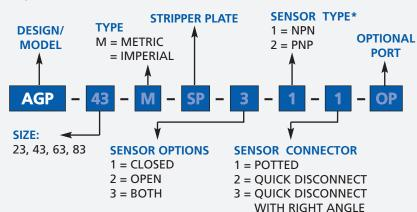
LOADING INFORMATION



LOOK! More Technical specifications for sensors on "Sensors Accessories" page.

HOW TO ORDER

When ordering, please specify: Design/Model Number and Options.

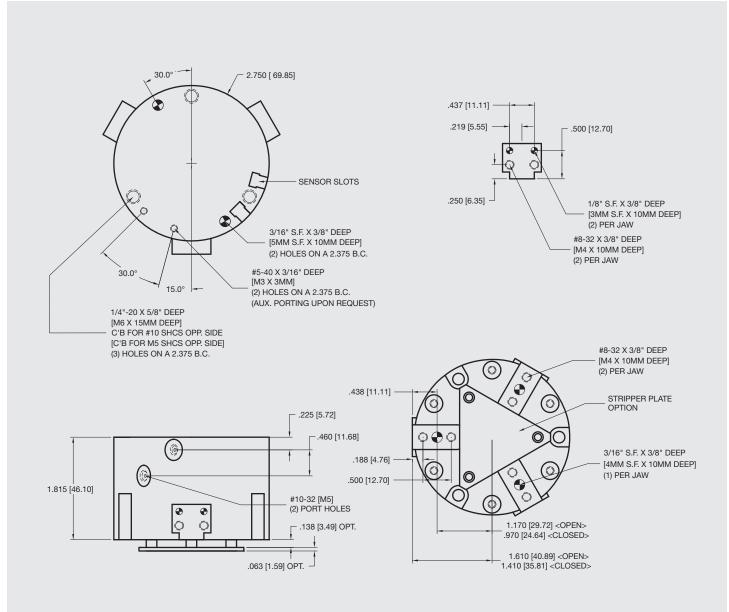


* NOTE: Hall Effect 4mm dia., 5-24 VDC, 22 mA and comes with 2 meter

Sensor Part # SHN02, SHNQ4, SHP02, SHPQ4



AGP-43 Three Jaw Parallel Gripper T-Slot Bearing Series





Unless noted, all tolerances are as indicated here:



All Dowel Holes are SF (Slip Fit) Locational Tolerance ± .0005" [.013mm]



Metric Threads Course Pitch

Imperial: $0.00 = \pm .01$ $0.000 = \pm .005$ $0.0000 = \pm .0005$

Metric: $[0.] = \pm .25$ [mm] $[0.0] = \pm .13$ $[0.00] = \pm .013$



AGP-63 Three Jaw Parallel Gripper

T-Slot Bearing Series



FEATURES AND BENEFITS

- Jaws are T-Slot bearing supported to prevent jaw breakage and offer superior load bearing performance.
- High gripping force to weight ratio.
- Compact design with long stroke.
- True parallel jaw motion for easy tooling.
- Units are permanently lubricated for non-lube air operation, allowing for compliance with OSHA regulations.
- Hall effect sensors are available to monitor open and closed position of the jaws.
- AGP is fully field repairable for cost savings and minimum down time.
- Multiple mounting surfaces on jaw for easy tooling.
- Optional stripper plate ensures part preload in location upon release.

SPECIFICATIONS

Design: Parallel, Double Acting,

Synchronized Jaws

Stroke: .62 in [15.7 mm]

Gripping Force @ 80 PSI [5.5 BAR]

Closing: 200 lbs [889 N] Opening: 194 lbs [862 N]

Time:

Close: 0.22 sec [0.22 sec] Open: 0.22 sec [0.22 sec]

Pressure Range:

Low/High 30-120 PSI [2-8 BAR]

Temperature Range:

Low/High -20°/180°F [-28°/80°C]

Side Play: ± 0.001 [.03 mm]

Repeatability

from Center: ± 0.002 [.06 mm]

Loading Capacity:

Piston Diameter:

 Max Tensile T
 Static
 Dynamic

 1250 lbs
 400 lbs

 [5560 N]
 [1780 N]

 Max Compressive C
 1250 lbs
 400 lbs

Max Compressive C 1250 lbs 400 lbs [5560 N] [1780 N]

Max Moment M_x

1000 in/lb 400 in/lb
[112 Nm] [45 Nm]
Max Moment M_y

1000 in/lb 400 in/lb
[112 Nm] [45 Nm]
[112 Nm] [45 Nm]
[1000 in/lb 200 in/lb

Max Moment M_z 1000 in/lb 300 in/lb [112 Nm] [33.9 Nm]

Material: High Strength, Hard Coated aluminum bronze alloys, Steel

Weight: 2.3 lbs [1 kg]

January 2009 - PATENTED Made in the USA

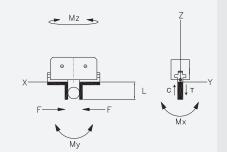
2.75 in

[69.8 mm]

HOLDING FORCES CHART

WARNING! Do not exceed tooling jaw length. See Chart above.

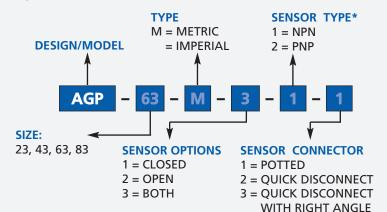
LOADING INFORMATION



LOOK! More Technical specifications for sensors on "Sensors Accessories" page.

HOW TO ORDER

When ordering, please specify: Design/Model Number and Options.

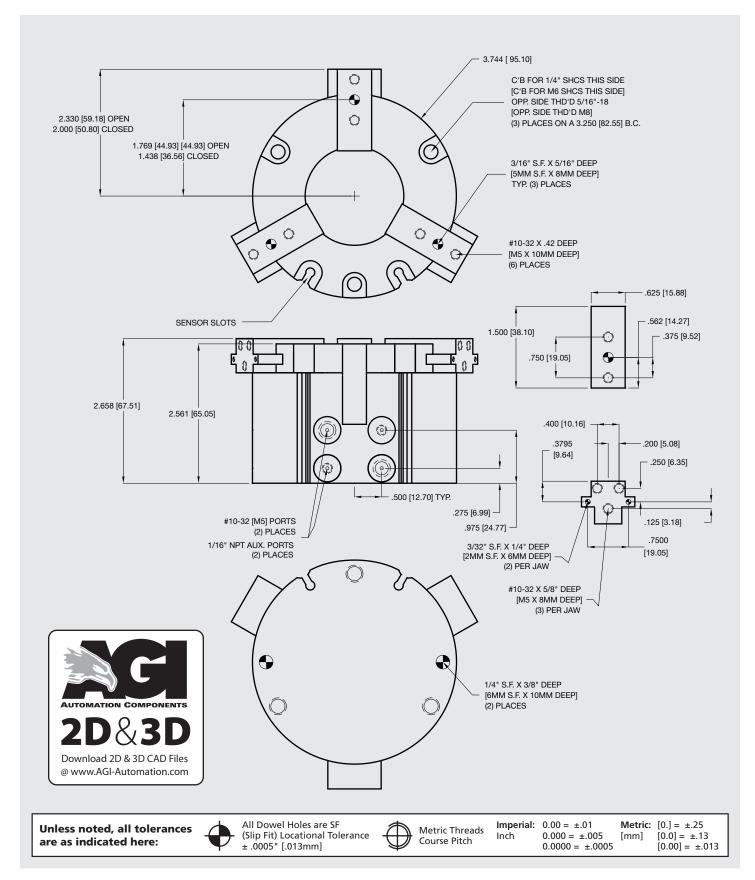


* NOTE: Hall Effect 4mm dia., 5-24 VDC, 22 mA and comes with 2 meter cable.

Sensor Part # SHN02, SHNQ4, SHP02, SHPQ4



AGP-63 Three Jaw Parallel Gripper T-Slot Bearing Series





AGP-83 Three Jaw Parallel Gripper

T-Slot Bearing Series



FEATURES AND BENEFITS

- Jaws are T-Slot bearing supported to prevent jaw breakage and offer superior load bearing performance.
- High gripping force to weight ratio.
- Compact design with long stroke.
- True parallel jaw motion for easy tooling.
- Units are permanently lubricated for non-lube air operation, allowing for compliance with OSHA regulations.
- Hall effect sensors are available to monitor open and closed position of the jaws.
- AGP is fully field repairable for cost savings and minimum down time.
- Multiple mounting surfaces on jaw for easy tooling.
- Optional stripper plate ensures part preload in location upon release.

SPECIFICATIONS

Design: Parallel, Double Acting,

Synchronized Jaws

Stroke: .88 in [22.3 mm]

Gripping Force @ 80 PSI [5.5 BAR]

Closing: 280 lbs [1245 N] Opening: 285 lbs [1267 N]

Time:

Close: 0.22 sec [0.22 sec] Open: 0.22 sec [0.22 sec]

Pressure Range:

Low/High 30-120 PSI [2-8 BAR]

Temperature Range:

Low/High -20°/180°F [-28°/80°C]

Side Play: ± 0.001 [.03 mm]

Repeatability

from Center: ± 0.002 [.06 mm]

Loading Capacity:

 Max Tensile T
 Static
 Dynamic

 100 lbs
 760 lbs

 19300 NJ
 [3380 NJ

 100 lbs
 760 lbs

 100 lbs
 760 lbs

[9300 N] [3380 N]

Max Moment M_X 2100 in/lb 760 in/lb [237 Nm] [85.8 Nm] 2100 in/lb 760 in/lb [237 Nm] [85.8 Nm] [85.8 Nm]

Max Moment **M_z** 1600 in/lb 550 in/lb [180 Nm] [62.1 Nm]

Material: High Strength, Hard Coated aluminum bronze alloys, Steel

Weight: 6.0 lbs [2.7 kg] **Piston Diameter:** 3.5 in [89 mm]

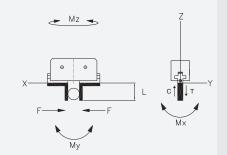
January 2009 - PATENTED Made in the USA

HOLDING FORCES CHART

280 | WARNING! | WARN

WARNING! Do not exceed tooling jaw length. See Chart above.

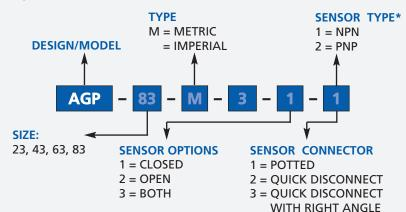
LOADING INFORMATION



LOOK! More Technical specifications for sensors on "Sensors Accessories" page.

HOW TO ORDER

When ordering, please specify: Design/Model Number and Options.

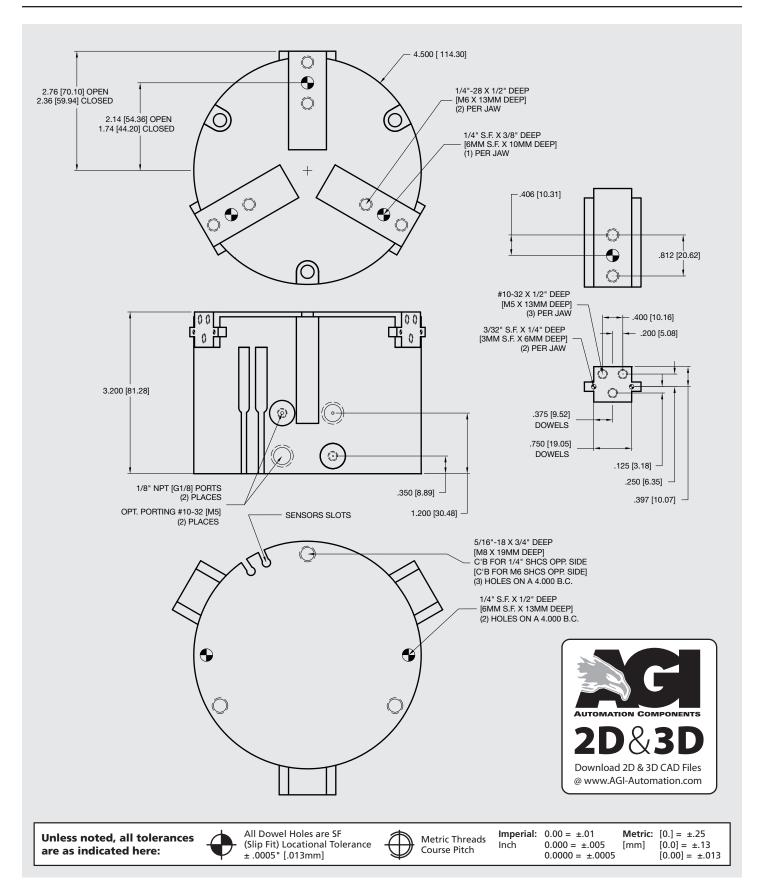


* NOTE: Hall Effect 4mm dia., 5-24 VDC, 22 mA and comes with 2 meter cable.

Sensor Part # SHN02, SHNQ4, SHP02, SHPQ4



AGP-83 Three Jaw Parallel Gripper T-Slot Bearing Series





AGM Gripper & Rotary Modules Rotary Manifold, Ultra Low Profile, Zero Backlash Units



ADVANCED FEATURES AND BENEFITS

- Internal Porting of Motion Module thru a rotary manifold.
- This prevents airlines from twisting, rubbing and sagging outside the unit.
- The rotary manifold connects the gripper and rotary actuator.
- This yields a versitile automation module system for assembly.

PRODUCT DETAILS:

Multi-Motion Actuators provide linear and rotary motion from one unit. The grip-and-turn motions are independent from one another, making it easy to sequence the two motions. The Multi Motion Module yields a versatile automation module for part pick and place applications and orientation operations. Internal porting prevents airlines from twisting, snagging, and breaking outside the unit.

MODULE COMBINATIONS:

Rotary	+	Gripper	=	Part #
AGR-1-90	+	AGP-250	=	AGM-1
AGR-1-180	+	AGP-250	=	AGM-2
AGR-2-90	+	AGP-250	=	AGM-3
AGR-2-180	+	AGP-250	=	AGM-4
AGR-2-90	+	AGP-375	=	AGM-5
AGR-2-180	+	AGP-375	=	AGM-6
AGR-2-90	+	AGP-500	=	AGM-7
AGR-2-180	+	AGP-500	=	AGM-8
AGR-2-90	+	AGW-250	=	AGM-9
AGR-2-180	+	AGW-250	=	AGM-10
AGR-3-90-M	+	AGW-375-1	=	AGM-11
AGR-3-180 -M	+	AGW-375-1	=	AGM-12
AGR-3-90-M	+	AGW-375-2	=	AGM-13
AGR-3-180-M	+	AGW-375-2	=	AGM-14
AGR-3-90-M	+	AGW-375-4	=	AGM-15
AGR-3-180-M	+	AGW-375-4	=	AGM-16

A total of 80 possible combinations available online

For detailed product specifications and CAD drawings, please visit our website at www.AGI-Automation.com





AGA Series





AGA-10 Angular Gripper

Double Guided, Low Profile



FEATURES AND BENEFITS

- Grippers provide up to 180° of angular jaw travel allowing the jaws to completely retract from the work area eliminating another required axis of travel.
- High gripping force to weight ratio.
- Compact design with long stroke.
- Jaw rotations can be adjusted from 0-90° to allow the gripper to be custom fit to each application.
- Units are permanently lubricated for non-lube air operation, allowing for compliance with OSHA regulation.
- Proximity sensors are available to monitor open and closed position of the jaws.
- AGA is fully field repairable for cost savings and minimum down time.
- The gripper body has two mounting surfaces with dowel pin holes to provide accurate mounting in a variety of positions.

SPECIFICATIONS

Design: Angular

Stroke: 0-180° adj

Gripping Force @ 80 PSI [5.5 BAR]

Closing: 20 lbs [88 N] Opening: 22 lb [97 N]

Time:

Close: 0.2 sec [0.2 sec]
Open: 0.2 sec [0.2 sec]

Pressure Range:

Low/High 10-120 PSI [.7-8 BAR]

Temperature Range:

Low/High -20°/180°F [-28°/80°C]

Side Play: ± 0.001 [.03 mm]

Repeatability

from Center: ± 0.002 [.06 mm]

Static

Dvnamic

Loading Capacity:

Max Tensile T 22 lbs 14 lbs [100 N] [65 N] 22 lbs 14 lbs Max Compressive C [100 N] [65 N] 26 in/lb 9 in/lb Max Moment Mx [3 Nm] [1 Nm] 26 in/lb 9 in/lb Max Moment M_V [3 Nm] [1Nm] Max Moment M2 26 in/lb 9 in/lb [3 Nm] [1 Nm]

Material: High Strength, Hard Coated aluminum bronze alloys, Steel

Weight: XX oz [XX g]
Piston Diameter: 0.5 in [13 mm]

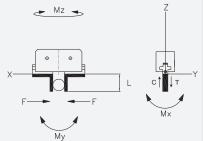
January 2009 - PATENTED Made in the USA

HOLDING FORCES CHART GRIPPING FORCES CHART AGA-10

GRIPPING FORCES CHART AGA-10 F 20 80 PSI 10 7 LBS. Max Tooling Length FINGER LENGTH

WARNING! Do not exceed tooling jaw length. See Chart above.

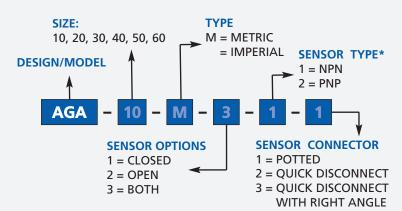
LOADING INFORMATION



LOOK! More Technical specifications for sensors on "Sensors Accessories" page.

HOW TO ORDER

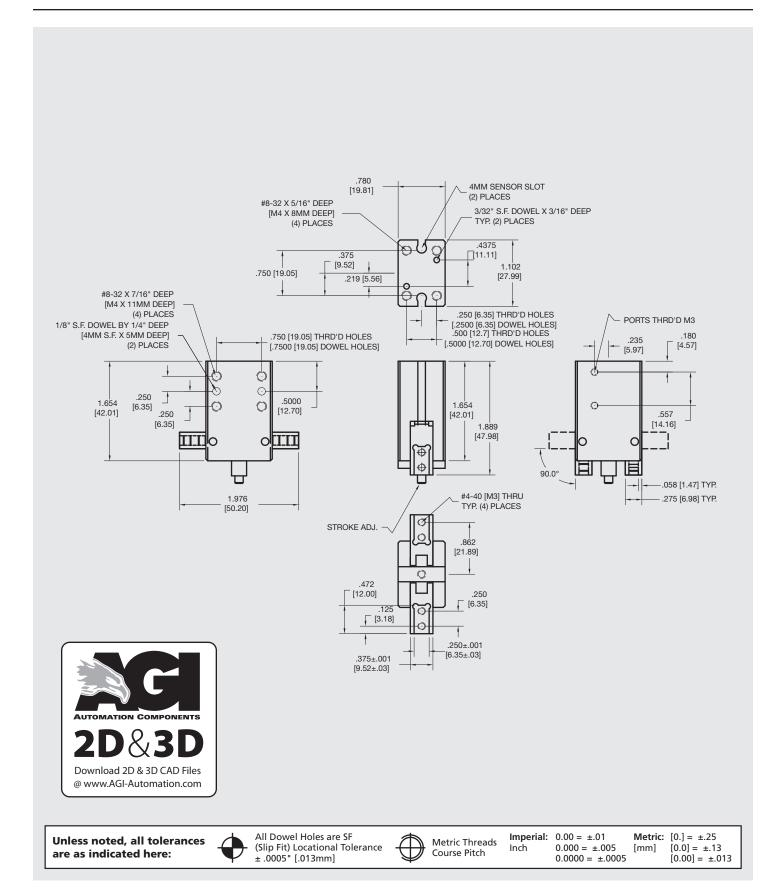
When ordering, please specify: Design/Model Number and Options.



* NOTE: Hall Effect 4mm dia., 5-24 VDC, 22 mA and comes with 2 meter cable.



AGA-10 Angular Gripper Double Guided, Low Profile





AGA-20 Angular Gripper

Double Guided, Low Profile



FEATURES AND BENEFITS

- Grippers provide up to 180° of angular jaw travel allowing the jaws to completely retract from the work area eliminating another required axis of travel.
- High gripping force to weight ratio.
- Compact design with long stroke.
- Jaw rotations can be adjusted from 0-90° to allow the gripper to be custom fit to each application.
- Units are permanently lubricated for non-lube air operation, allowing for compliance with OSHA regulation.
- Proximity sensors are available to monitor open and closed position of the jaws.
- AGA is fully field repairable for cost savings and minimum down time.
- The gripper body has two mounting surfaces with dowel pin holes to provide accurate mounting in a variety of positions.

SPECIFICATIONS

Design: Angular

Stroke: 0-180° adj

Gripping Force @ 80 PSI [5.5 BAR]

Closing: 52 lbs [231 N] Opening: 55 lb [245 N]

Time:

Close: 0.2 sec [0.2 sec]
Open: 0.2 sec [0.2 sec]

Pressure Range:

Low/High 10-120 PSI [.7-8 BAR]

Temperature Range:

Low/High -20°/180°F [-28°/80°C]

Side Play: ± 0.001 [.03 mm]

Repeatability

from Center: ± 0.002 [.06 mm]

Loading Capacity:

 Max Tensile T
 50 lbs
 20 lbs

 [222 N]
 [89 N]

 Max Compressive C
 50 lbs
 20 lbs

 [222 N]
 [89 N]

Max Moment M_X

Max Moment M_y

60 in/lb 20 in/lb [6.8 Nm] [2.3 Nm]

120 in/lb 40 in/lb

Max Moment **M_z** [13.6 Nm] [4.5Nm] 60 in/lb 20 in/lb [6.8 Nm] [2.3 Nm]

Material: High Strength, Hard Coated aluminum bronze alloys, Steel

Weight: 7 oz [198 g] **Piston Diameter:** 0.787 in [20 mm]

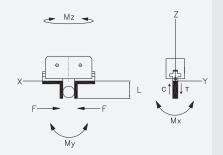
January 2009 - PATENTED Made in the USA

HOLDING FORCES CHART

GRIPPING FORCES CHART AGA-20 F 25 BO PSI Max Tooling Length FINGER LENGTH

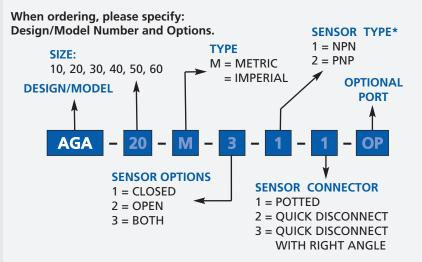
WARNING! Do not exceed tooling jaw length. See Chart above.

LOADING INFORMATION



LOOK! More Technical specifications for sensors on "Sensors Accessories" page.

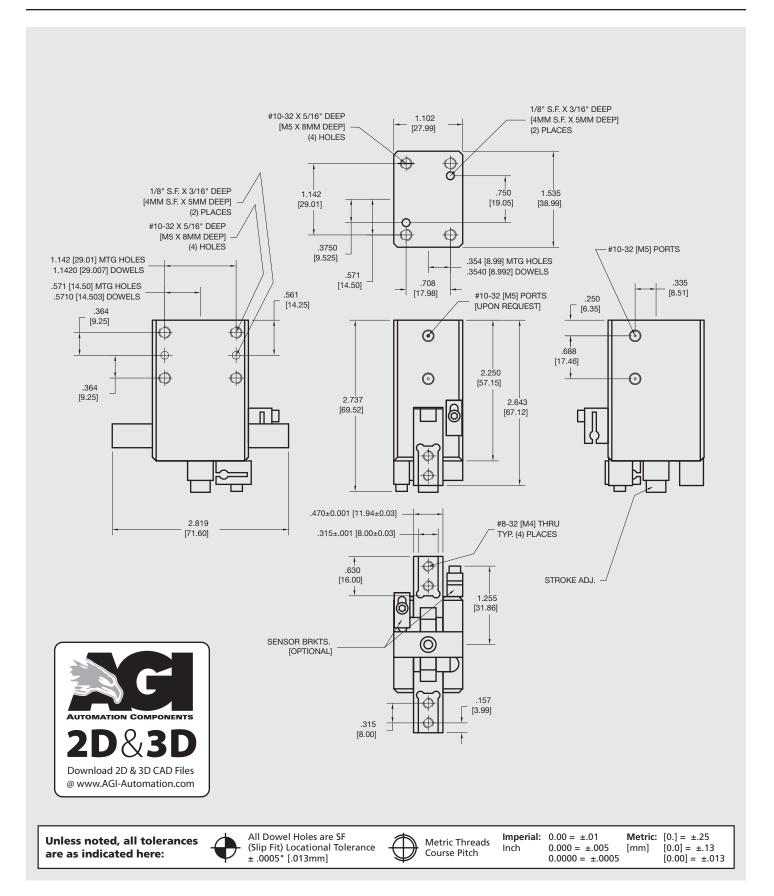
HOW TO ORDER



* NOTE: Hall Effect 4mm dia., 5-24 VDC, 22 mA and comes with 2 meter cable.



AGA-20 Angular Gripper Double Guided, Low Profile





AGA-30 Angular Gripper

Double Guided, Low Profile



FEATURES AND BENEFITS

- Grippers provide up to 180° of angular jaw travel allowing the jaws to completely retract from the work area eliminating another required axis of travel.
- High gripping force to weight ratio.
- Compact design with long stroke.
- Jaw rotations can be adjusted from 0-90° to allow the gripper to be custom fit to each application.
- Units are permanently lubricated for non-lube air operation, allowing for compliance with OSHA regulation.
- Proximity sensors are available to monitor open and closed position of the jaws.
- AGA is fully field repairable for cost savings and minimum down time.
- The gripper body has two mounting surfaces with dowel pin holes to provide accurate mounting in a variety of positions.

SPECIFICATIONS

Design: Angular

Stroke: 0-180° adj

Gripping Force @ 80 PSI [5.5 BAR]

Closing: 75 lbs [333 N] Opening: 62 lbs [275 N]

Time:

Close: 0.2 sec [0.2 sec]
Open: 0.2 sec [0.2 sec]

Pressure Range:

Low/High 10-120 PSI [.7-8 BAR]

Temperature Range:

Low/High -20°/180°F [-28°/80°C]

Side Play: ± 0.001 [.03 mm]

Repeatability

from Center: ± 0.002 [.06 mm]

Loading Capacity:

 Max Tensile T
 Static 60 lbs [266 N]
 Dynamic 30 lbs [130 N]

 Max Compressive C
 60 lbs 30 lbs

[266 N] [130 N]

Max Moment **M**_X 90 in/lb 30 in/lb
[10 Nm] [3.4 Nm]

Max Moment M_y 140 in/lb 35 in/lb [15.8 Nm] [4 Nm] Max Moment M₂ 90 in/lb 30 in/lb

[10 Nm] [3.4 Nm]

Material: High Strength, Hard Coated aluminum bronze alloys, Steel

 Weight:
 1.5 lbs
 [.7 kg]

 Piston Diameter:
 1.125 in
 [28.5 mm]

January 2009 - PATENTED Made in the USA

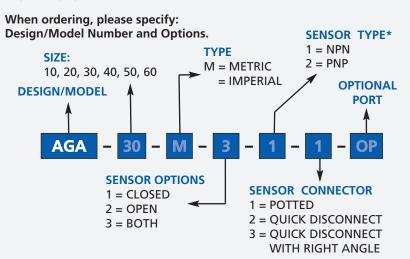
WARNING! Do not exceed tooling jaw length. See Chart above.

FINGER LENGTH

LOOK! More Technical specifications for sensors on "Sensors Accessories" page.

HOW TO ORDER

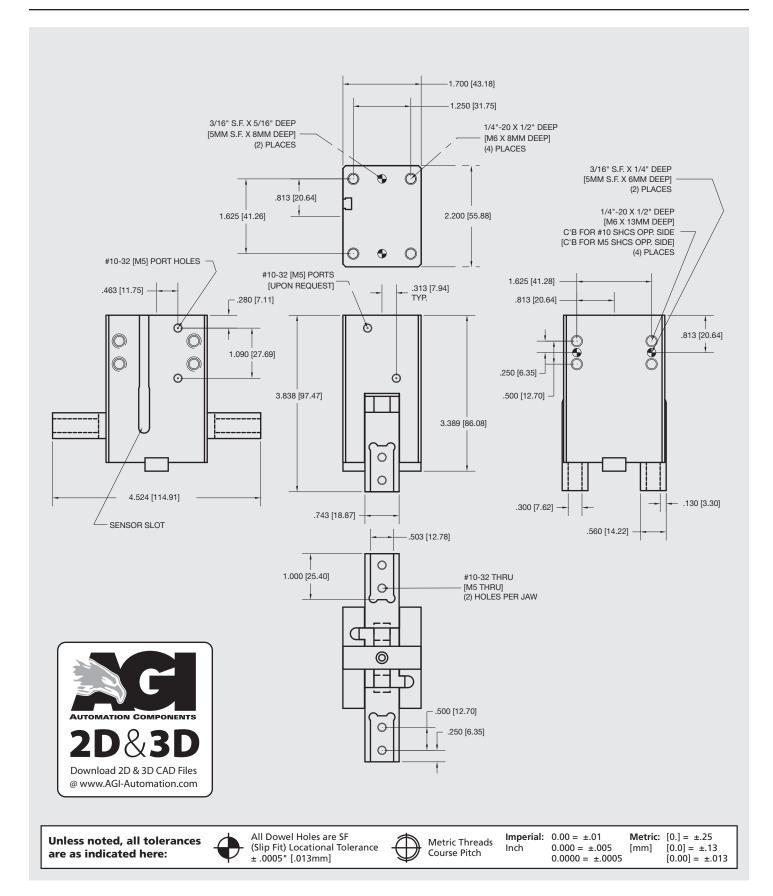
LBS



* NOTE: Hall Effect 4mm dia., 5-24 VDC, 22 mA and comes with 2 meter cable.



AGA-30 Angular Gripper Double Guided, Low Profile





AGA-40 Angular Gripper

Double Guided, Low Profile



FEATURES AND BENEFITS

- Grippers provide up to 180° of angular jaw travel allowing the jaws to completely retract from the work area eliminating another required axis of travel.
- High gripping force to weight ratio.
- Compact design with long stroke.
- Jaw rotations can be adjusted from 0-90° to allow the gripper to be custom fit to each application.
- Units are permanently lubricated for non-lube air operation, allowing for compliance with OSHA regulation.
- Proximity sensors are available to monitor open and closed position of the jaws.
- AGA is fully field repairable for cost savings and minimum down time.
- The gripper body has two mounting surfaces with dowel pin holes to provide accurate mounting in a variety of positions.

SPECIFICATIONS

Design: Angular

Stroke: 0-180° adj

Gripping Force @ 80 PSI [5.5 BAR]

Closing: 180 lbs [800 N] Opening: 168 lbs [747 N]

Time:

Close: 0.2 sec [0.2 sec]
Open: 0.2 sec [0.2 sec]

Pressure Range:

Low/High 10-120 PSI [.7-8 BAR]

Temperature Range:

Low/High -20°/180°F [-28°/80°C]

Side Play: ± 0.001 [.03 mm]

Repeatability

from Center: ± 0.002 [.06 mm]

Loading Capacity:

 Max Tensile T
 Static
 Dynamic

 40 lbs
 40 lbs

 [400 N]
 [177 N]

 Max Compressive C
 90 lbs
 40 lbs

 [400 N]
 [177 N]

Max Moment M_x 150 in/lb 430 in/lb [17 Nm] [4.5 Nm] Max Moment M_y 180 in/lb 45 in/lb [20.3 Nm] [5 Nm]

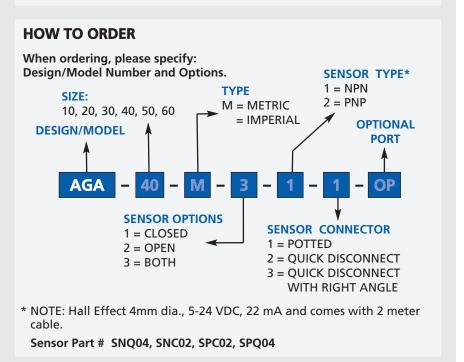
Max Moment **M_z** 150 in/lb 40 in/lb [17 Nm] [4.5 Nm]

Material: High Strength, Hard Coated aluminum bronze alloys, Steel

 Weight:
 2.25 lbs [1 kg]

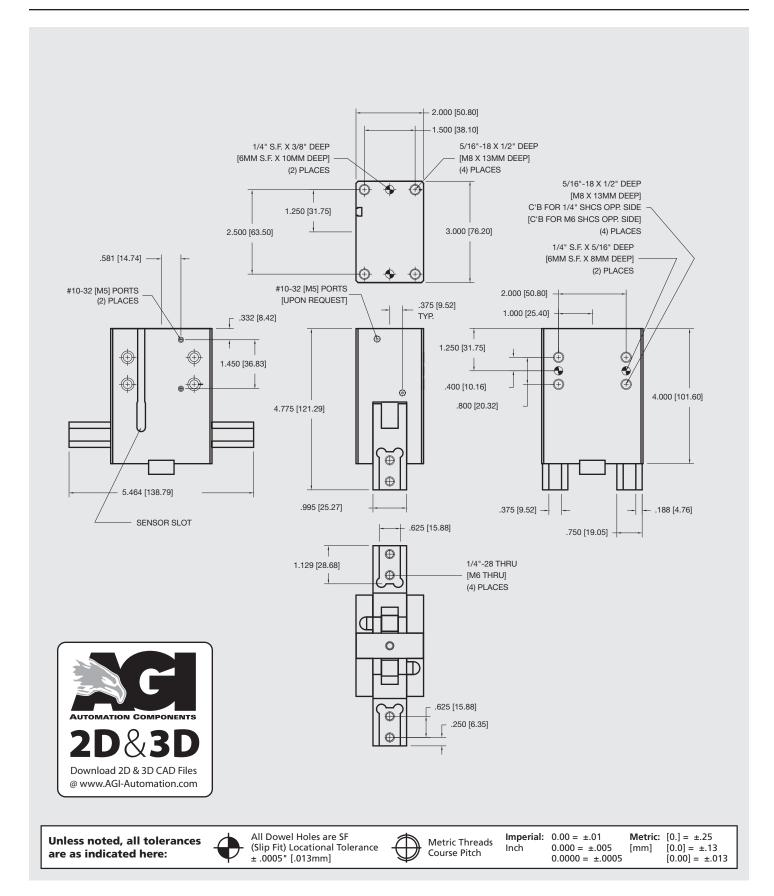
 Piston Diameter:
 1.5 in [38 mm]

January 2009 - PATENTED Made in the USA





AGA-40 Angular Gripper Double Guided, Low Profile





AGA-50 Angular Gripper

Double Guided, Low Profile



FEATURES AND BENEFITS

- Grippers provide up to 180° of angular jaw travel allowing the jaws to completely retract from the work area eliminating another required axis of travel.
- High gripping force to weight ratio.
- Compact design with long stroke.
- Jaw rotations can be adjusted from 0-90° to allow the gripper to be custom fit to each application.
- Units are permanently lubricated for non-lube air operation, allowing for compliance with OSHA regulation.
- Proximity sensors are available to monitor open and closed position of the jaws.
- AGA is fully field repairable for cost savings and minimum down time.
- The gripper body has two mounting surfaces with dowel pin holes to provide accurate mounting in a variety of positions.

SPECIFICATIONS

Design: Angular

Stroke: 0-180° adj

Gripping Force @ 80 PSI [5.5 BAR]

Closing: 720 lbs [3200 N] Opening: 685 lbs [3050 N]

Time:

Close: 0.2 sec [0.2 sec] Open: 0.2 sec [0.2 sec]

Pressure Range:

Low/High 10-120 PSI [.7-8 BAR]

Temperature Range:

Low/High -20°/180°F [-28°/80°C]

Side Play: ± 0.001 [.03 mm]

Repeatability

from Center: ± 0.002 [.06 mm]

Loading Capacity:

 Max Tensile T
 Static
 Dynamic

 1200 lbs
 400 lbs

 [5330 N]
 [1780 N]

 Max Compressive C
 1200 lbs
 400 lbs

 [5330 N]
 [1780 N]

Max Moment M_X 930 in/lb 310 in/lb [105 Nm] [35 Nm] 880 in/lb 276 in/lb [20.3 Nm] [31.2 Nm] Max Moment M_Z 880 in/lb 276 in/lb

[99.5 Nm] [31.2 Nm]

Material: High Strength, Hard Coated

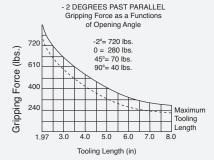
 Weight:
 5.5 lbs
 [2.3 kg]

 Piston Diameter:
 2.25 in
 [57.2 mm]

aluminum bronze alloys, Steel

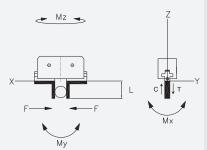
January 2009 - PATENTED Made in the USA

HOLDING FORCES CHART



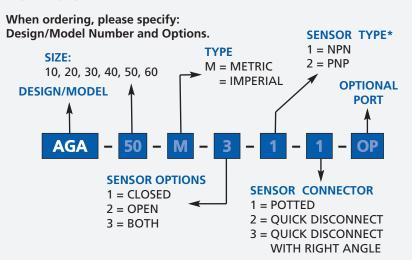
WARNING! Do not exceed tooling jaw length. See Chart above.

LOADING INFORMATION



LOOK! More Technical specifications for sensors on "Sensors Accessories" page.

HOW TO ORDER

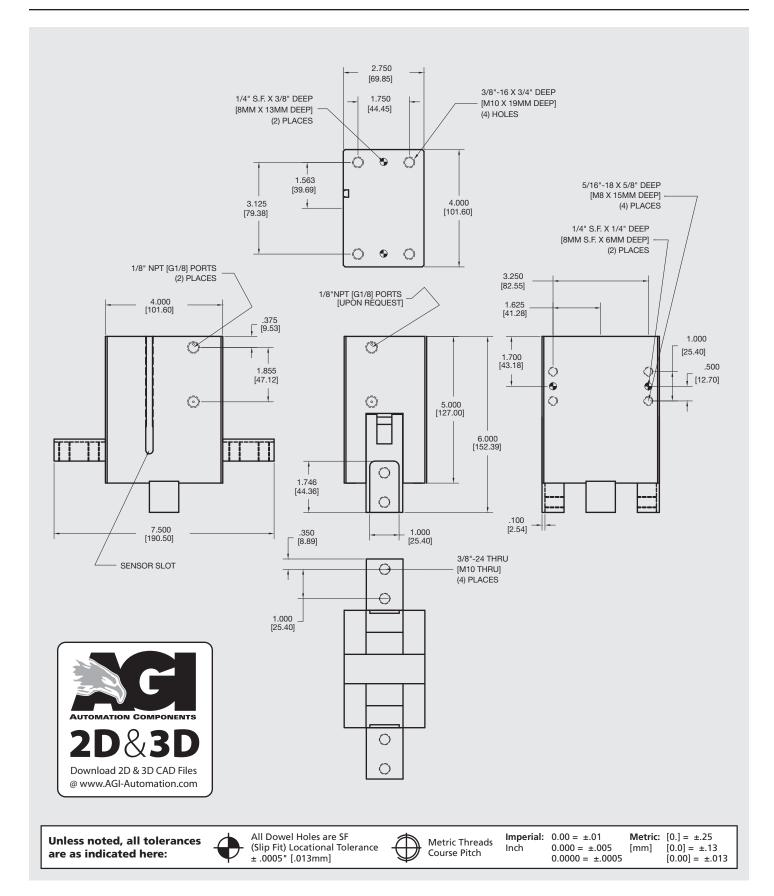


* NOTE: Hall Effect 4mm dia., 5-24 VDC, 22 mA and comes with 2 meter cable.

Sensor Part # SNQ04, SNC02, SPC02, SPQ04



AGA-50 Angular Gripper Double Guided, Low Profile





AGA-60 Angular Gripper

Double Guided, Low Profile



FEATURES AND BENEFITS

- Grippers provide up to 180° of angular jaw travel allowing the jaws to completely retract from the work area eliminating another required axis of travel.
- High gripping force to weight ratio.
- Compact design with long stroke.
- Jaw rotations can be adjusted from 0-90° to allow the gripper to be custom fit to each application.
- Units are permanently lubricated for non-lube air operation, allowing for compliance with OSHA regulation.
- Proximity sensors are available to monitor open and closed position of the jaws.
- AGA is fully field repairable for cost savings and minimum down time.
- The gripper body has two mounting surfaces with dowel pin holes to provide accurate mounting in a variety of positions.

SPECIFICATIONS

Design: Angular

Stroke: 0-180° adj

Gripping Force @ 80 PSI [5.5 BAR]

Closing: 820 lbs [3600 N] Opening: 691 lbs [3070 N]

Time:

Close: 0.5 sec [0.5 sec]
Open: 0.5 sec [0.5 sec]

Pressure Range:

Low/High 10-120 PSI [.7-8 BAR]

Temperature Range:

Low/High -20°/180°F [-28°/80°C]

Side Play: ± 0.001 [.03 mm]

Repeatability

from Center: ± 0.002 [.06 mm]

Static

Dvnamic

[99.5 Nm] [31.2 Nm]

Loading Capacity:

Max Tensile T 1200 lbs 400 lbs [5330 N] [1780 N] Max Compressive C 1200 lbs 400 lbs [5330 N] [1780 N]

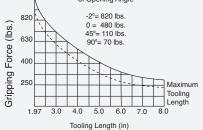
Max Moment M_X 930 in/lb 310 in/lb [105 Nm] [35 Nm]
Max Moment M_y 880 in/lb 276 in/lb [99.5 Nm] [31.2 Nm]
Max Moment M_z 880 in/lb 276 in/lb

Material: High Strength, Hard Coated aluminum bronze alloys, Steel

Weight: 6 lbs [2.7 kg]
Piston Diameter: 3.0 in [76 mm]

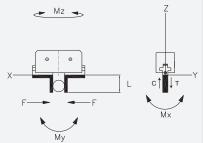
January 2009 - PATENTED Made in the USA

+ Coabling Forces CHART - 2 DEGREES PAST PARALLEL Gripping Force as a Functions of Opening Angle -2° = 820 lbs. 0 = 480 lbs.



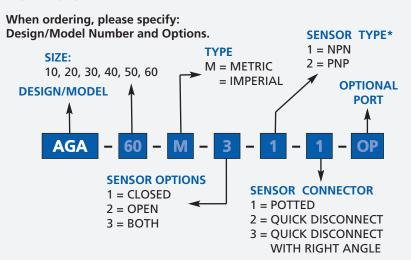
WARNING! Do not exceed tooling jaw length. See Chart above.

LOADING INFORMATION



LOOK! More Technical specifications for sensors on "Sensors Accessories" page.

HOW TO ORDER

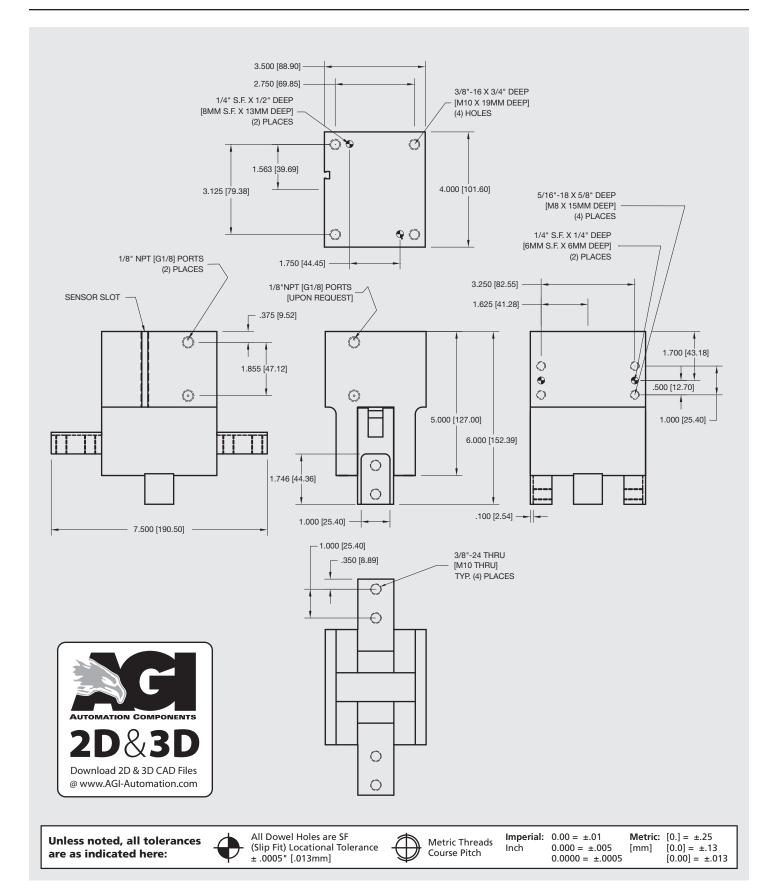


* NOTE: Hall Effect 4mm dia., 5-24 VDC, 22 mA and comes with 2 meter cable.

Sensor Part # SNQ04, SNC02, SPC02, SPQ04



AGA-60 Angular Gripper Double Guided, Low Profile





AGA-23 Angular Gripper 180° Three Jaw



FEATURES AND BENEFITS

- Grippers provide up to 180° of angular jaw travel allowing the jaws to completely retract from the work area eliminating another required
- High gripping force to weight ratio.
- Compact design with long, adjustable stroke.
- Jaw rotations can be adjusted from 0-90° to allow the gripper to be custom fit to each application.
- Units are permanently lubricated for non-lube air operation, allowing for compliance with OSHA regulation.
- Proximity sensors are available to monitor open and closed position of the jaws.
- AGA is fully field repairable for cost savings and minimum down time.
- The gripper body has two mounting surfaces with dowel pin holes to provide accurate mounting in a variety of positions.

SPECIFICATIONS

Design: 3-Jaw Angular

Stroke: 0-180° adjustable

Gripping Force @ 80 PSI [5.5 BAR]

Closing: 17 lbs [75 N] Opening: 20 lb [89 N]

Time:

0.2 sec [0.2 sec] Close: Open: 0.2 sec [0.2 sec]

Pressure Range:

Low/High 10-120 PSI [.7-8 BAR]

Temperature Range:

-20°/180°F [-28°/80°C] Low/High

[.03 mm] Side Play: ± 0.001

Repeatability

 ± 0.002 from Center: [.06 mm]

Loading Capacity:

Static **Dvnamic** Max Tensile T 50 lbs 20 lbs [222 N] [89 N] 20 lbs Max Compressive C 50 lbs [222 N] [89 N]

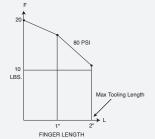
Max Moment Mx 60 in/lb 20 in/lb [6.8 Nm] [2.3 Nm] 120 in/lb Max Moment M_V 40 in/lb [13.6 Nm] [4.5Nm] 60 in/lb 20 in/lb Max Moment M₂ [6.8 Nm] [2.3 Nm]

Material: High Strength, Hard Coated aluminum bronze alloys, Steel

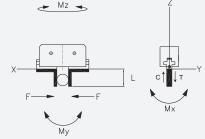
Weight: 1.0 lb [0.45 kg]**Piston Diameter:** 0.787 in [20 mm]

January 2009 - PATENTED Made in the USA

LOADING INFORMATION HOLDING FORCES CHART ∠ Mz ✓



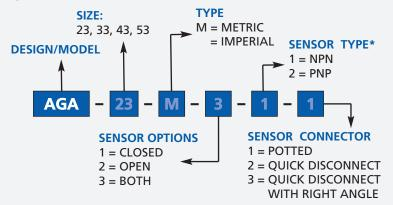
WARNING! Do not exceed tooling jaw length. See Chart above.



LOOK! More Technical specifications for sensors on "Sensors Accessories" page.

HOW TO ORDER

When ordering, please specify: Design/Model Number and Options.

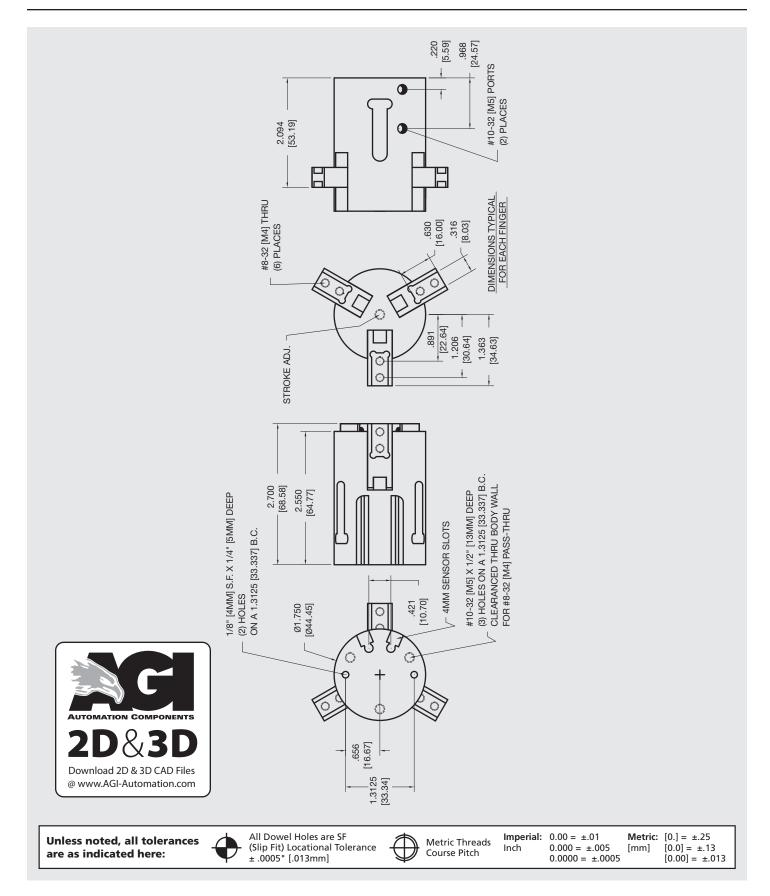


* NOTE: Hall Effect 4mm dia., 5-24 VDC, 22 mA and comes with 2 meter

Sensor Part # SNQ04, SNC02, SPC02, SPQ04



AGA-23 Angular Gripper 180° Three Jaw





AGA-33 Angular Gripper 180° Three Jaw



FEATURES AND BENEFITS

- Grippers provide up to 180° of angular jaw travel allowing the jaws to completely retract from the work area eliminating another required
- High gripping force to weight ratio.
- Compact design with long, adjustable stroke.
- Jaw rotations can be adjusted from 0-90° to allow the gripper to be custom fit to each application.
- Units are permanently lubricated for non-lube air operation, allowing for compliance with OSHA regulation.
- Proximity sensors are available to monitor open and closed position of the jaws.
- AGA is fully field repairable for cost savings and minimum down time.
- The gripper body has two mounting surfaces with dowel pin holes to provide accurate mounting in a variety of positions.

SPECIFICATIONS

Design: 3-Jaw Angular

Stroke: 0-180° adjustable

Gripping Force @ 80 PSI [5.5 BAR]

[115 N] Closing: 26 lbs Opening: 22 lbs [97 N]

Time:

0.3 sec [0.3 sec] Close: Open: 0.3 sec [0.3 sec]

Pressure Range:

Low/High 10-120 PSI [.7-8 BAR]

Temperature Range:

-20°/180°F [-28°/80°C] Low/High

 ± 0.001 [.03 mm] Side Play:

Repeatability

 ± 0.002 from Center: [.06 mm]

Loading Capacity:

Static **Dvnamic** Max Tensile T 60 lbs 30 lbs [266 N] [130 N] 60 lbs Max Compressive C 30 lbs [266 N] [130 N]

Max Moment Mx 90 in/lb 30 in/lb [10 Nm] [3.4 Nm] Max Moment M_V 140 in/lb 35 in/lb

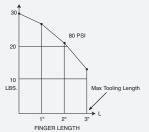
[15.8 Nm] [4 Nm] Max Moment M₇ 90 in/lb 30 in/lb [10 Nm] [3.4 Nm]

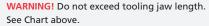
Material: High Strength, Hard Coated aluminum bronze alloys, Steel

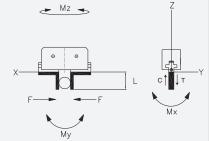
Weight: 2 lbs [1 kg] **Piston Diameter:** 1.125 in [28.5 mm]

January 2009 - PATENTED Made in the USA

LOADING INFORMATION HOLDING FORCES CHART ∠ Mz ✓



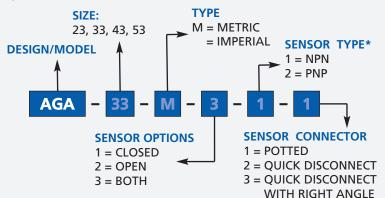




LOOK! More Technical specifications for sensors on "Sensors Accessories" page.

HOW TO ORDER

When ordering, please specify: Design/Model Number and Options.

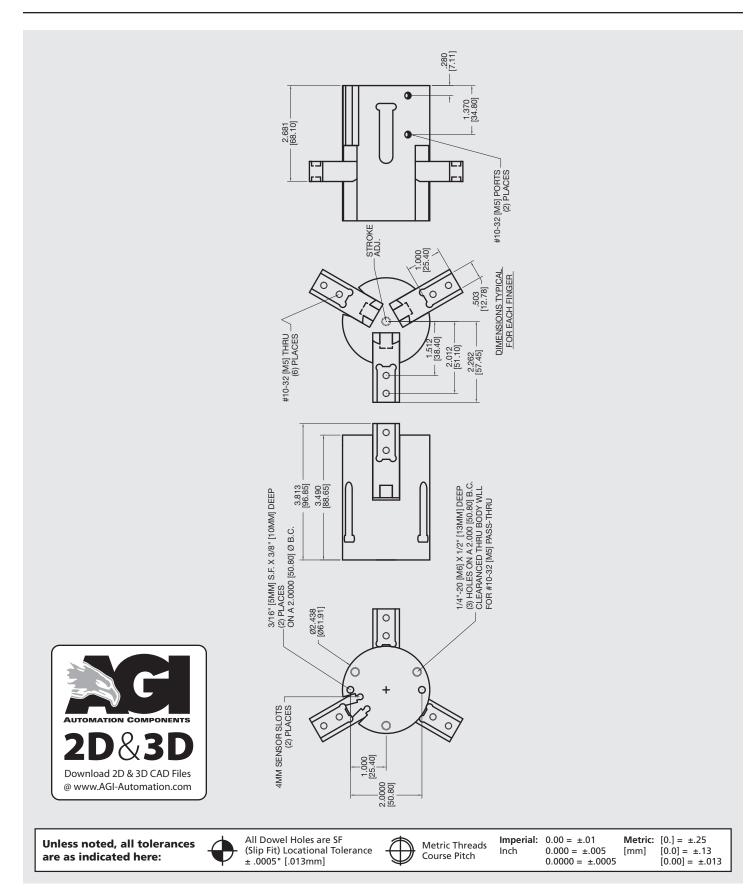


* NOTE: Hall Effect 4mm dia., 5-24 VDC, 22 mA and comes with 2 meter

Sensor Part # SNQ04, SNC02, SPC02, SPQ04



AGA-33 Angular Gripper 180° Three Jaw





AGA-43 Angular Gripper 180° Three Jaw



FEATURES AND BENEFITS

- Grippers provide up to 180° of angular jaw travel allowing the jaws to completely retract from the work area eliminating another required
- High gripping force to weight ratio.
- Compact design with long, adjustable stroke.
- Jaw rotations can be adjusted from 0-90° to allow the gripper to be custom fit to each application.
- Units are permanently lubricated for non-lube air operation, allowing for compliance with OSHA regulation.
- Proximity sensors are available to monitor open and closed position of the jaws.
- AGA is fully field repairable for cost savings and minimum down time.
- The gripper body has two mounting surfaces with dowel pin holes to provide accurate mounting in a variety of positions.

SPECIFICATIONS

Design: 3-Jaw Angular

Stroke: 0-180° adjustable

Gripping Force @ 80 PSI [5.5 BAR]

[266 N] Closing: 60 lbs Opening: 55 lbs [244 N]

Time:

0.4 sec [0.4 sec] Close: Open: 0.4 sec [0.4 sec]

Pressure Range:

Low/High 10-120 PSI [.7-8 BAR]

Temperature Range:

-20°/180°F [-28°/80°C] Low/High

 ± 0.001 [.03 mm] Side Play:

Repeatability

 ± 0.002 from Center: [.06 mm]

Loading Capacity:

Static **Dvnamic** Max Tensile T 90 lbs 40 lbs [400 N] [177 N] 90 lbs Max Compressive C 40 lbs [400 N] [177 N]

Max Moment M_x 150 in/lb 430 in/lb [4.5 Nm] [17 Nm] Max Moment M_v 180 in/lb 45 in/lb [20.3 Nm] [5 Nm]


150 in/lb Max Moment M₂ 40 in/lb [17 Nm] [4.5 Nm]

Material: High Strength, Hard Coated aluminum bronze alloys, Steel

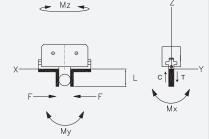
Weight: 3.5 lbs [1.6 kg]**Piston Diameter:** 1.5 in [38 mm]

January 2009 - PATENTED Made in the USA

LOADING INFORMATION HOLDING FORCES CHART -2 DEGREES PAST PARALLEL GRIPPING FORCES CHART ∠ Mz ✓



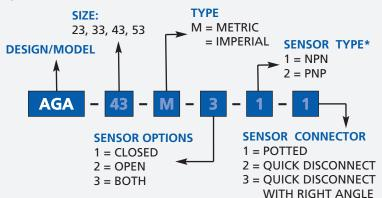
WARNING! Do not exceed tooling jaw length. See Chart above.



LOOK! More Technical specifications for sensors on "Sensors Accessories" page.

HOW TO ORDER

When ordering, please specify: Design/Model Number and Options.

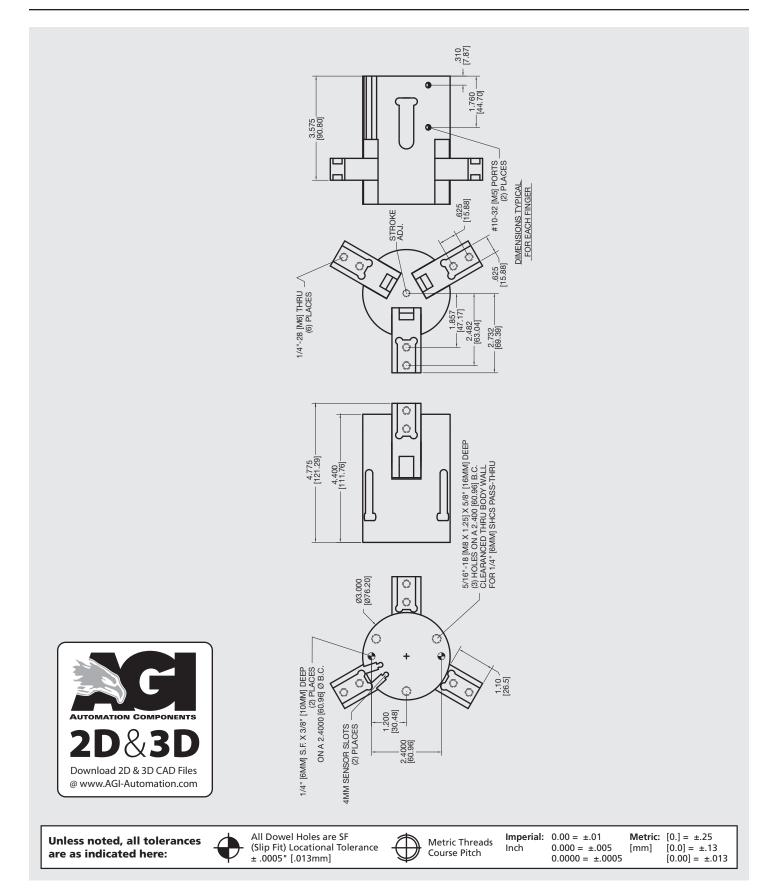


* NOTE: Hall Effect 4mm dia., 5-24 VDC, 22 mA and comes with 2 meter

Sensor Part # SNQ04, SNC02, SPC02, SPQ04



AGA-43 Angular Gripper 180° Three Jaw





AGA-53 Angular Gripper 180° Three Jaw



FEATURES AND BENEFITS

- Grippers provide up to 180° of angular jaw travel allowing the jaws to completely retract from the work area eliminating another required
- High gripping force to weight ratio.
- Compact design with long, adjustable stroke.
- Jaw rotations can be adjusted from 0-90° to allow the gripper to be custom fit to each application.
- Units are permanently lubricated for non-lube air operation, allowing for compliance with OSHA regulation.
- Proximity sensors are available to monitor open and closed position of the jaws.
- AGA is fully field repairable for cost savings and minimum down time.
- The gripper body has two mounting surfaces with dowel pin holes to provide accurate mounting in a variety of positions.

SPECIFICATIONS

Design: 3-Jaw Angular

Stroke: 0-180° adjustable

Gripping Force @ 80 PSI [5.5 BAR]

200 lbs [888 N] Closing: Opening: 170 lbs [758 N]

Time:

0.4 sec [0.4 sec] Close: Open: 0.4 sec [0.4 sec]

Pressure Range:

Low/High 10-120 PSI [.7-8 BAR]

Temperature Range:

-20°/180°F [-28°/80°C] Low/High

Side Play: ± 0.001 [.03 mm]

Repeatability

 ± 0.002 from Center: [.06 mm]

Loading Capacity:

Static **Dvnamic** Max Tensile T 1200 lbs 400 lbs [5330 N] [1780 N] Max Compressive C 1200 lbs 400 lbs [5330 N] [1780 N]

Max Moment M_x 930 in/lb 310 in/lb [105 Nm] [35 Nm] 880 in/lb Max Moment M_V 276 in/lb [99.5 Nm] [31.2 Nm]

880 in/lb 276 in/lb Max Moment M₂ [99.5 Nm] [31.2 Nm]

Material: High Strength, Hard Coated aluminum bronze alloys, Steel

Weight: 8 lbs [3.6 kg]**Piston Diameter:** 2.25 in [57.2 mm]

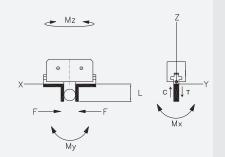
January 2009 - PATENTED Made in the USA

HOLDING FORCES CHART

2 DEGREES PAST PARALLEL of Opening Angle -2°= 20 lbs 200 (lbs.) 150 Force 100 Gripping Lenath 2.0 3.0 Tooling Length (in)

WARNING! Do not exceed tooling jaw length. See Chart above.

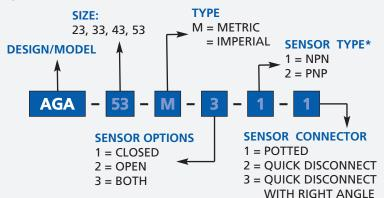
LOADING INFORMATION



LOOK! More Technical specifications for sensors on "Sensors Accessories" page.

HOW TO ORDER

When ordering, please specify: Design/Model Number and Options.

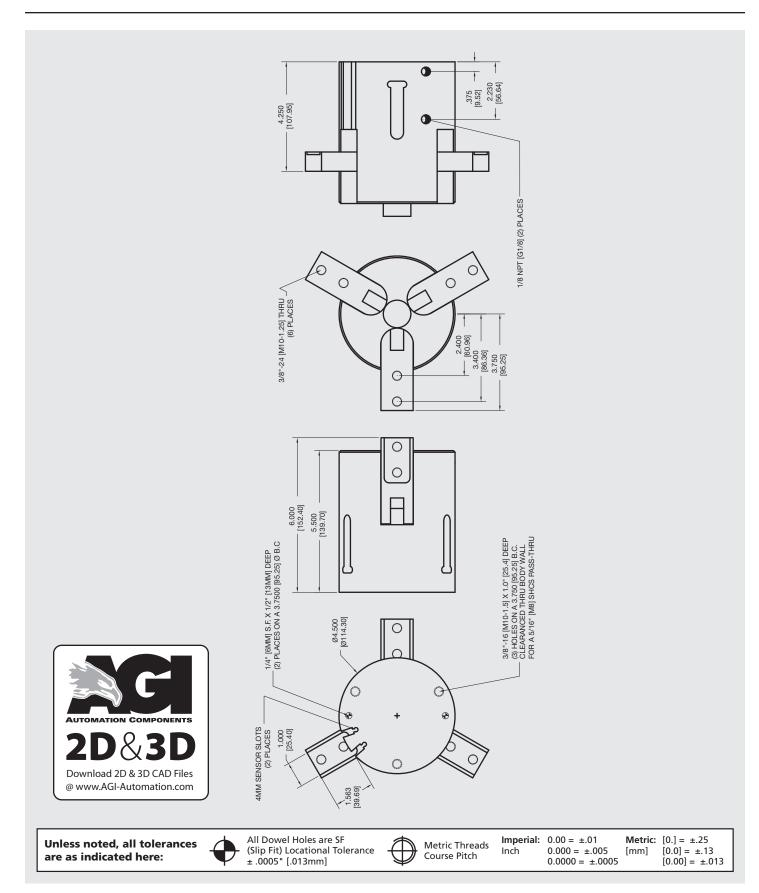


* NOTE: Hall Effect 4mm dia., 5-24 VDC, 22 mA and comes with 2 meter

Sensor Part # SNQ04, SNC02, SPC02, SPQ04




AGA-53 Angular Gripper 180° Three Jaw






Notes









AGR Series





AGR-1 Rotary Actuator

Low Profile, Zero Backlash



FEATURES AND BENEFITS

- Built in adjustable hardstops on output flange stops against a dowel pin imbedded in the body to prevent pinion breakage, and give accurate specific rotation requirements.
- Two large bearings, one on either side of the pinion, provides for steady output flange with high loading capacity.
- Ultra high torque to weight ratio for faster cycle times.
- Compact body design to fit into tight space applications.
- Units are permanently lubricated for non-lube air operation, allowing compliance with OSHA regulations.
- All rotary units have zero backlash at either end of rotation, this keeps the output flange against the hard stop.
- Built in adjustable flow controls allow for maximum cycle times and smooth deceleration.
- Proximity switches are available to monitor end of rotation.
- The AGR unit is fully repairable for cost savings and minimum down time.

SPECIFICATIONS

Design: Rack and Pinion with Flange Hard Stop

0°-180° (Adi. +/- 5°) **Rotation Range:** Payload: 1 lb central to axis of rotation [.44 Kg]

Torque:

@80 psi [5.5 BAR] 5 in/lb [.56 Nm]

Bearing Load:

198 lbs [880 N] Dynamic Static 385 lbs [1620 N] **Rotation Time:** No load .1 second

Pressure Range:

30-120 PSI [2-8 BAR] Low/High

Temperature Range:

Low/High -20°/180°F [-28°/80°C]

Backlash: Zero

.001 concentric and **Accuracy:**

perpendicular to axis

of rotation

Material: High Strength, Hard Coated Aluminum Alloys, Steel

7 oz Weight: [198 g] Piston Diameter: (2x) .5 in [12.7 mm]

January 2009 - PATENTED Made in the USA

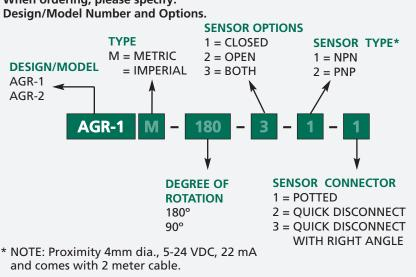
LOADING INFORMATION LOADING CAPACITY

Static **Dynamic** Max Tensile T 50 lbs 12 lbs [222 N] [53 N] Max Compressive C 250 lbs 50 lbs [1110 N] [222 N] 100 in/lb 25 in/lb Max Moment M_x [11.3 Nm] [2.8 Nm] Max Moment M_V 100 in/lb 25 in/lb [11.3 Nm] [2.8 Nm]

LOOK! More Technical specifications for sensors on "Sensors Accessories" page.

HOW TO ORDER

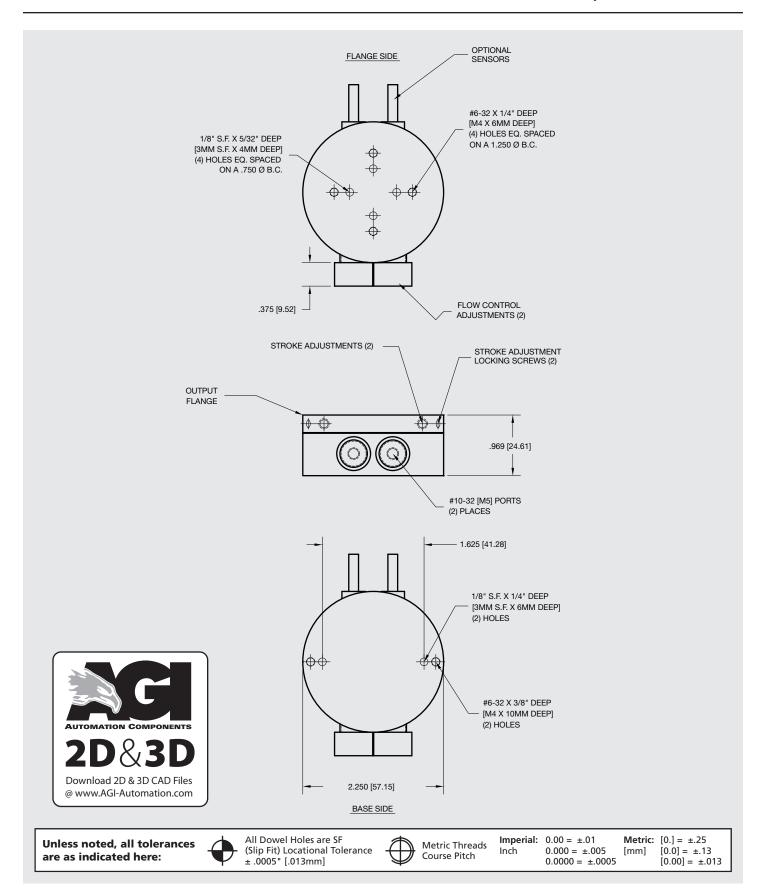
When ordering, please specify:



Sensor Part # SPC05, SPQ05, SNC05, SNQ05



AGR-1 Rotary Actuator Low Profile, Zero Backlash





AGR-2 Rotary Actuator

Low Profile, Zero Backlash



FEATURES AND BENEFITS

- Built in adjustable hardstops on output flange stops against a dowel pin imbedded in the body to prevent pinion breakage, and give accurate specific rotation requirements.
- Two large bearings, one on either side of the pinion, provides for steady output flange with high loading capacity.
- Ultra high torque to weight ratio for faster cycle times.
- Compact body design to fit into tight space applications.
- Units are permanently lubricated for non-lube air operation, allowing compliance with OSHA regulations.
- All rotary units have zero backlash at either end of rotation, this keeps the output flange against the hard stop.
- Built in adjustable flow controls allow for maximum cycle times and smooth deceleration.
- Proximity switches are available to monitor end of rotation.
- The AGR unit is fully repairable for cost savings and minimum down time.

SPECIFICATIONS

Design: Rack and Pinion with Flange Hard Stop

0°-180° (Adi. +/- 5°) **Rotation Range:** Payload: 3 lbs central to axis of

rotation [1.4 Kg]

Torque:

@80 psi [5.5 BAR] 17 in/lb [1.9 Nm]

Bearing Load:

198 lbs [880 N] Dynamic Static 385 lbs [1620 N] **Rotation Time:** No load .2 second

Pressure Range:

30-120 PSI [2-8 BAR] Low/High

Temperature Range:

Low/High -20°/180°F [-28°/80°C]

Backlash: Zero

.001 concentric and **Accuracy:**

perpendicular to axis

of rotation

Material: High Strength, Hard Coated Aluminum Alloys, Steel

1.2 lb Weight: [1.2 kg] Piston Diameter: (2x) .75 in [19 mm]

January 2009 - PATENTED Made in the USA

LOADING INFORMATION LOADING CAPACITY

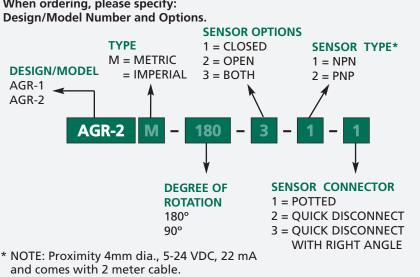
Static **Dynamic** 75 lbs Max Tensile T 20 lbs [333 N] [88 N] Max Compressive C 350 lbs **75** lbs [1550 N] [333 N] 200 in/lb 50 in/lb Max Moment M_x [22.6 Nm] [5.6 Nm] Max Moment M_V 200 in/lb 50 in/lb

[22.6 Nm] [5.6 Nm]

LOOK! More Technical specifications for sensors on "Sensors Accessories" page.

HOW TO ORDER

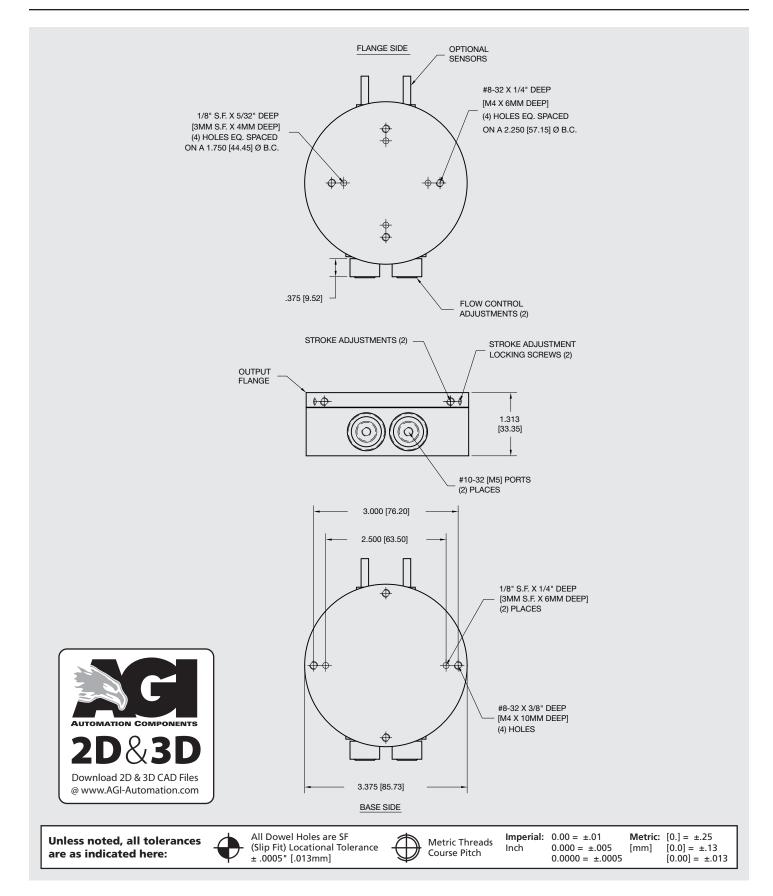
When ordering, please specify:



Sensor Part # SPC05, SPQ05, SNC05, SNQ05




AGR-2 Rotary Actuator Low Profile, Zero Backlash





AGR-2P/AGR-2H Rotary Actuator Mid Position and External Shock Options





SPECIFICATIONS

Design: Rack and Pinion with Flange Hard Stop

0°-180° (Adj. +/- 5°) **Rotation Range:**

Payload: 3 lbs central to axis of

rotation [1.4 Kg]

Torque:

@80 psi [5.5 BAR] 17 in/lb [1.9 Nm]

Bearing Load:

Dynamic 198 lbs [N 088] Static 385 lbs [1620 N]

Rotation Time:

No load .2 Sec [.2 sec]

Pressure Range:

Low/High 30-120 PSI [2-8 BAR]

Temperature Range:

Low/High -20°/180°F [-28°/80°C]

Backlash: Zero

.001 concentric and **Accuracy:**

perpendicular to axis

of rotation

Material: High Strength, Hard Coated

Aluminum Alloys, Steel

1.2 lb Weight: [.5 kg]

Piston Diameter: (2x) .75 in [1.9 mm]

January 2009 - PATENTED Made in the USA

THREE POSITION STOP

The three-position stop option is available on the AGR-2. It provides an extra stop at 90 degrees between 0 and 180 degree of rotation. The mid stop cylinder is single acting, so a three way / two-position valve is required to actuate it. The rotary will need its own four way / two-position

SEQUENCING

The rotary actuator ports A and B will only control clockwise and counter clockwise rotation. Port C will control the mid position stop. With no air pressure on port C the 180 degree rotary will stop at 90 degree. With air pressure on port C the rotary will travel the full 180 degree.

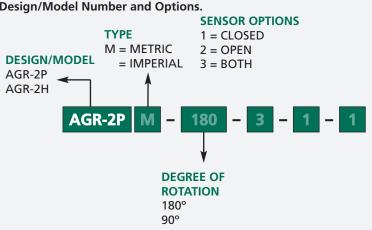
CAUTION: Rotary actuator must be in the full clockwise position before removing pressure from port C.

EXTERNAL SHOCK OPTION

Double the payload of the AGR-2 with the external shock option. Two shocks decelerate the load and allow higher payloads and fast cycle times.

HOW TO ORDER

When ordering, please specify: Design/Model Number and Options.

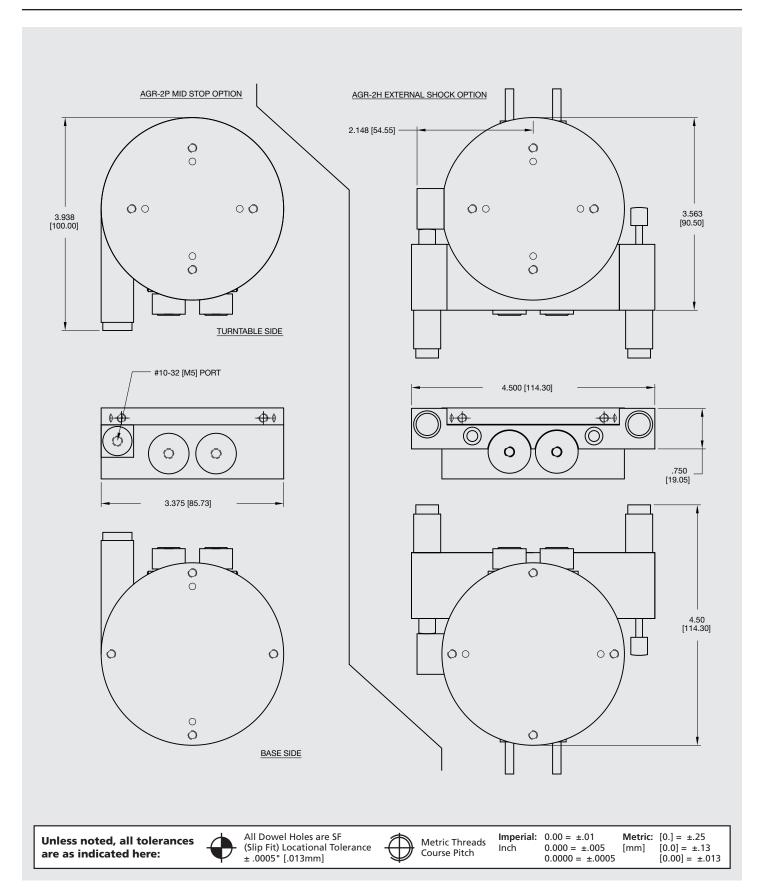


* NOTE: Proximity 4mm dia., 5-24 VDC, 22 mA and comes with 2 meter cable.

Sensor Part # SPC05, SPQ05, SNC05, SNQ05




AGR-2P/AGR-2H Rotary Actuator Mid Position and External Shock Options





AGR-3 Rotary Actuator

Low Profile, Zero Backlash, Optional Rotary Manifold



FEATURES AND BENEFITS

- Built in adjustable hardstops on output flange stops against a dowel pin imbedded in the body to prevent pinion breakage, and give accurate specific rotation requirements.
- Two large bearings, one on either side of the pinion, provides for steady output flange with high loading capacity.
- Ultra high torque to weight ratio for faster cycle times.
- Compact body design to fit into tight space applications.
- Units are permanently lubricated for non-lube air operation, allowing compliance with OSHA regulations.
- All rotary units have zero backlash at either end of rotation, this keeps the output flange against the hard stop.
- Built in adjustable flow controls allow for maximum cycle times and smooth deceleration.
- Proximity switches are available to monitor end of rotation.
- The AGR unit is fully repairable for cost savings and minimum down time.

SPECIFICATIONS

Design: Rack and Pinion with Flange Hard Stop

Rotation Range: 0°-180° (Adj. +/- 5°)

Payload: 8 lbs central to axis of

rotation [3.6 Kg]

Torque:

@80 psi [5.5 BAR] 50 in/lb [5.6 Nm]

Bearing Load:

Dynamic 360 lbs [1600 N] Static 940 lbs [4180 N]

Rotation Time: No load .35 second

Pressure Range:

30-120 PSI [2-8 BAR] Low/High

Temperature Range:

Low/High -20°/180°F [-28°/80°C]

Backlash: 7ero

Accuracy: .001 concentric and

perpendicular to axis

of rotation

Material: High Strength, Hard Coated Aluminum Alloys, Steel

3.0 lb Weight: [1.4 kg]

Piston Diameter: (2x) 1.0 in [25.4 mm]

January 2009 - PATENTED Made in the USA

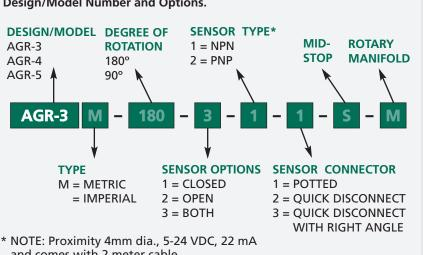
LOADING INFORMATION



WARNING! Do not exceed tooling jaw length.

HOW TO ORDER

When ordering, please specify: Design/Model Number and Options.

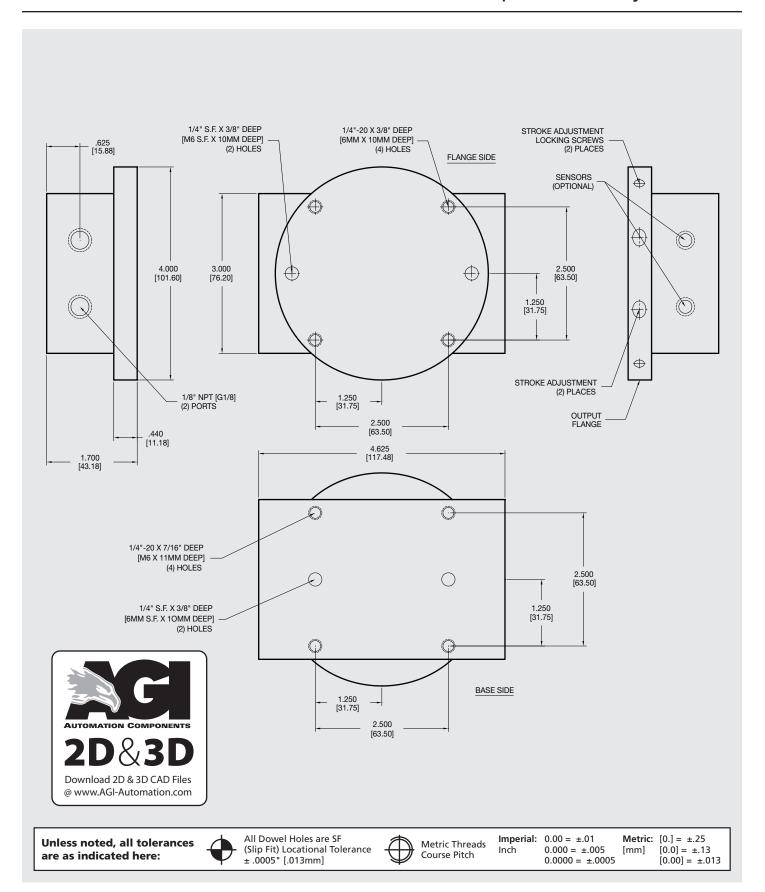


and comes with 2 meter cable.

Sensor Part # SPC05, SPQ05, SNC05, SNQ05

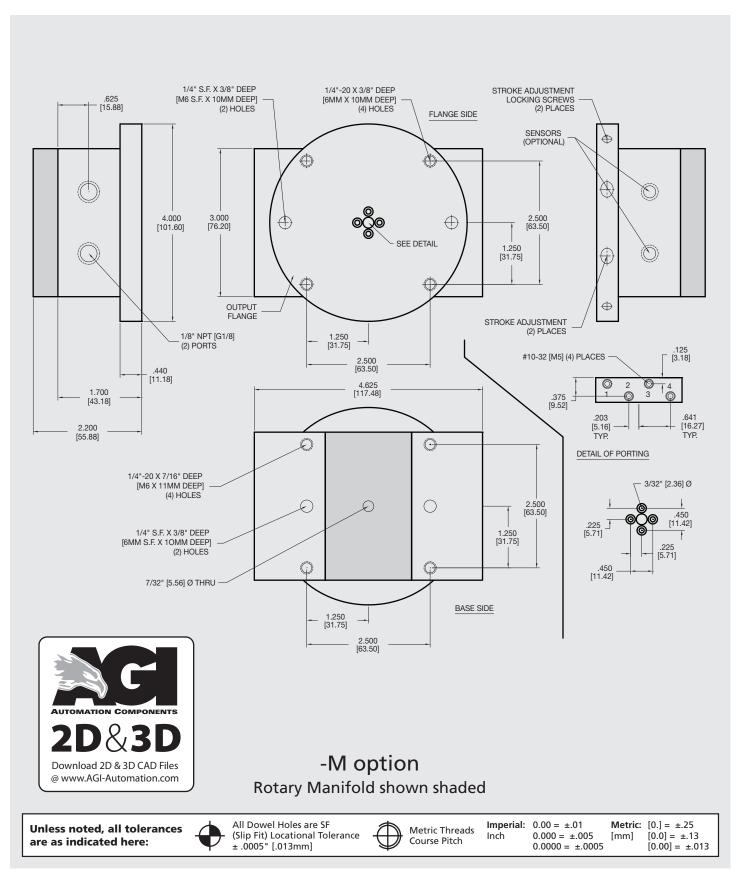


AGR-3 Rotary Actuator Low Profile, Zero Backlash, Optional Rotary Manifold



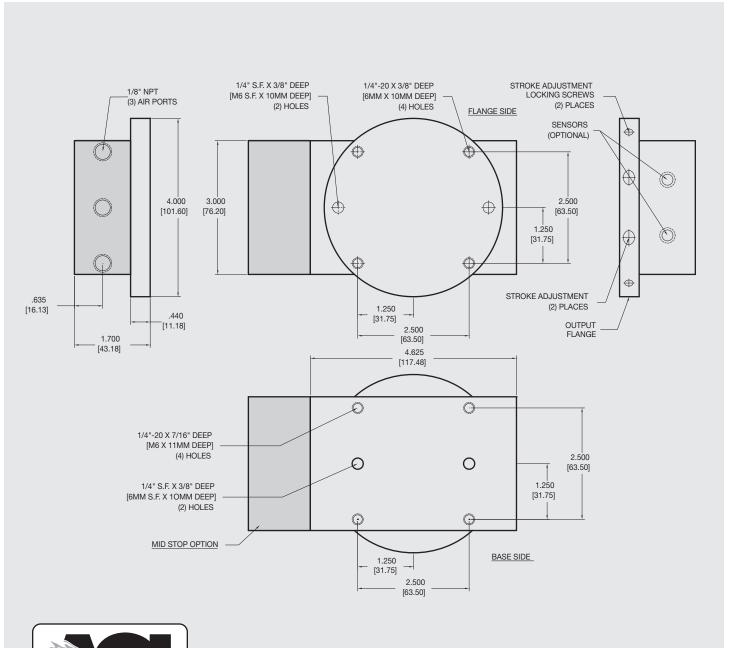


AGR-3 Rotary Actuator Low Profile, Zero Backlash, Optional Rotary Manifold





AGR-3 Rotary Actuator Low Profile, Zero Backlash, Optional Rotary Manifold





-S option Mid-Stop shown shaded

Unless noted, all tolerances are as indicated here:



All Dowel Holes are SF (Slip Fit) Locational Tolerance ± .0005" [.013mm]



Metric Threads Course Pitch

Imperial: $0.00 = \pm .01$ $0.000 = \pm .005$ Inch


 $0.0000 = \pm .0005$

Metric: $[0.] = \pm .25$ [mm] $[0.0] = \pm .13$ $[0.00] = \pm .013$



AGR-4 Rotary Actuator

Low Profile, Zero Backlash, Optional Rotary Manifold



FEATURES AND BENEFITS

- Built in adjustable hardstops on output flange stops against a dowel pin imbedded in the body to prevent pinion breakage, and give accurate specific rotation requirements.
- Two large bearings, one on either side of the pinion, provides for steady output flange with high loading capacity.
- Ultra high torque to weight ratio for faster cycle times.
- Compact body design to fit into tight space applications.
- Units are permanently lubricated for non-lube air operation, allowing compliance with OSHA regulations.
- All rotary units have zero backlash at either end of rotation, this keeps the output flange against the hard stop.
- Built in adjustable flow controls allow for maximum cycle times and smooth deceleration.
- Proximity switches are available to monitor end of rotation.
- The AGR unit is fully repairable for cost savings and minimum down time.

SPECIFICATIONS

Design: Rack and Pinion with Flange Hard Stop

Rotation Range: 0°-180° (Adj. +/- 5°)

Payload: 15 lbs central to axis of

rotation [6.8 Kg]

Torque:

@80 psi [5.5 BAR] 100 in/lb [11.3 Nm]

Bearing Load:

Dynamic 1390 lbs [6180 N] Static 2150 lbs [9560 N]

Rotation Time: No load .40 second

Pressure Range:

30-120 PSI [2-8 BAR] Low/High

Temperature Range:

Low/High -20°/180°F [-28°/80°C]

Backlash: 7ero

Accuracy: .001 concentric and

perpendicular to axis

of rotation

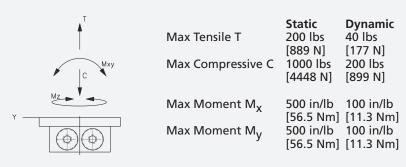
Material: High Strength, Hard Coated Aluminum Alloys, Steel

5.0 lb Weight: [2.3 kg]

Piston Diameter: (2x) 1.25 in [32 mm]

January 2009 - PATENTED Made in the USA

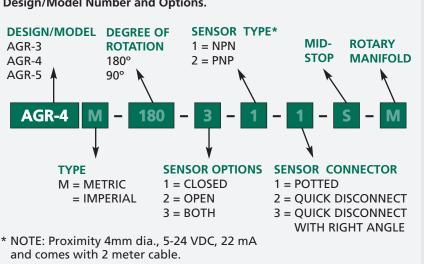
LOADING INFORMATION



WARNING! Do not exceed tooling jaw length.

HOW TO ORDER

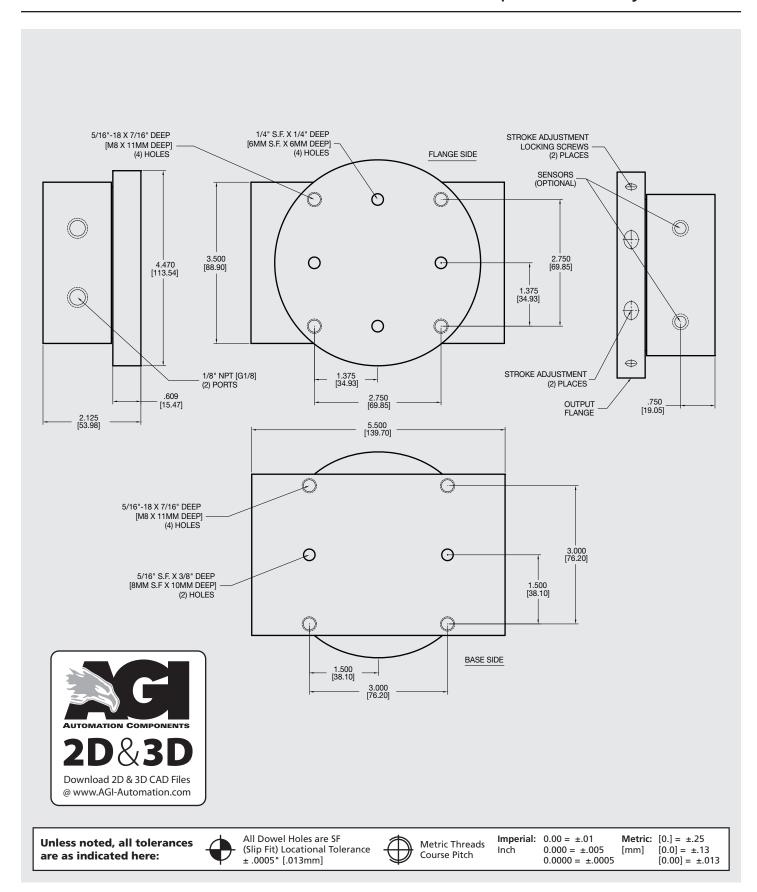
When ordering, please specify: Design/Model Number and Options.



Sensor Part # SPC05, SPQ05, SNC05, SNQ05

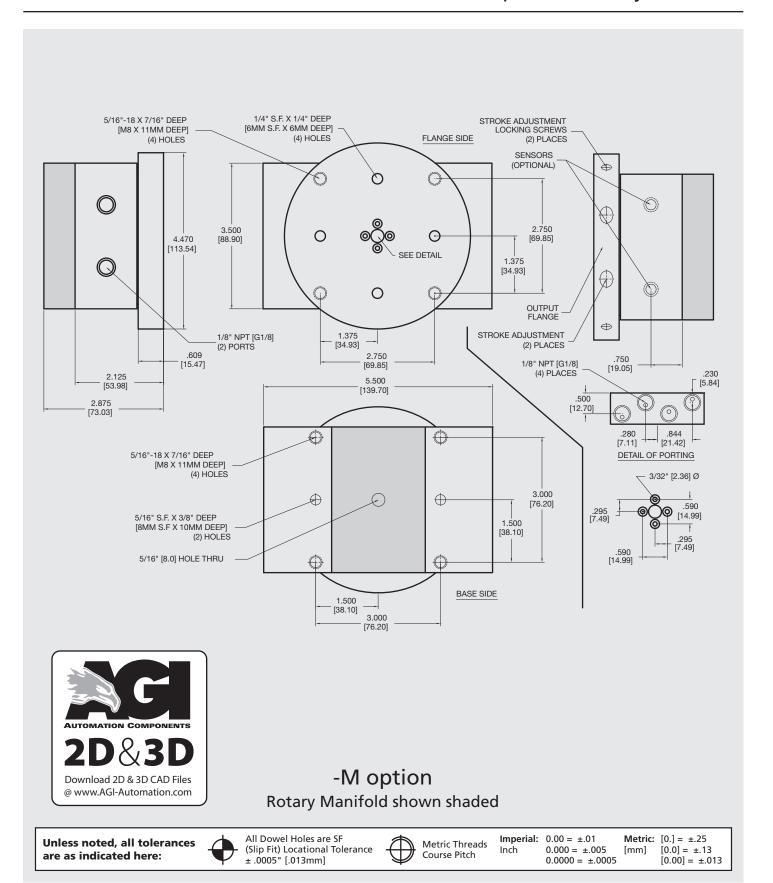


AGR-4 Rotary Actuator Low Profile, Zero Backlash, Optional Rotary Manifold



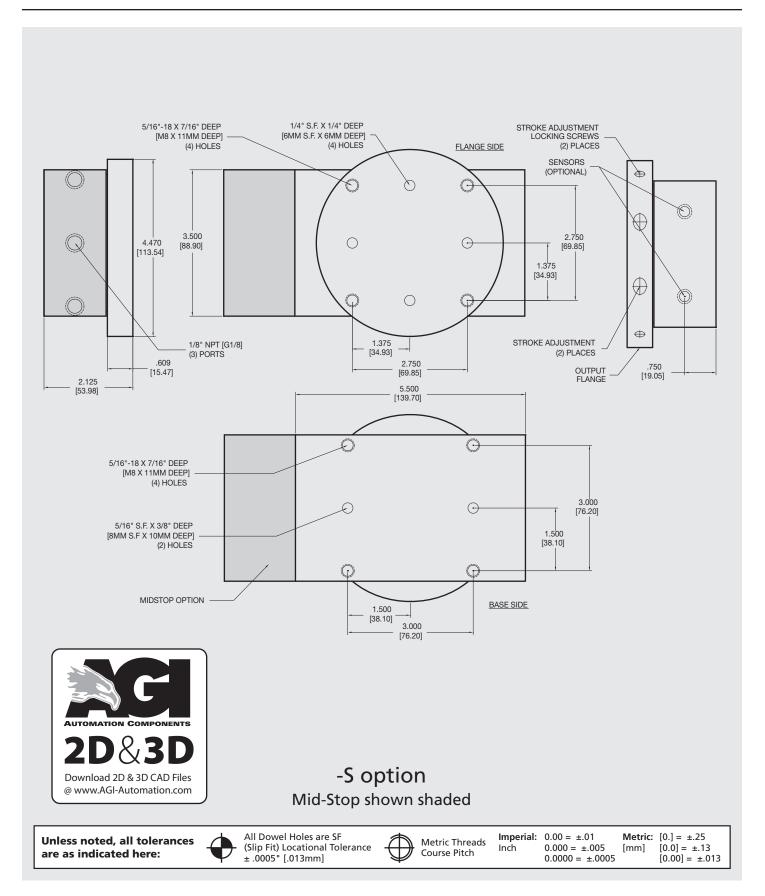


AGR-4 Rotary Actuator Low Profile, Zero Backlash, Optional Rotary Manifold





AGR-4 Rotary Actuator Low Profile, Zero Backlash, Optional Rotary Manifold





AGR-5 Rotary Actuator

Low Profile, Zero Backlash



FEATURES AND BENEFITS

- Built in adjustable hardstops on output flange stops against a dowel pin imbedded in the body to prevent pinion breakage, and give accurate specific rotation requirements.
- Two large bearings, one on either side of the pinion, provides for steady output flange with high loading capacity.
- Ultra high torque to weight ratio for faster cycle times.
- Compact body design to fit into tight space applications.
- Units are permanently lubricated for non-lube air operation, allowing compliance with OSHA regulations.
- All rotary units have zero backlash at either end of rotation, this keeps the output flange against the hard stop.
- Built in adjustable flow controls allow for maximum cycle times and smooth deceleration.
- Proximity switches are available to monitor end of rotation.
- The AGR unit is fully repairable for cost savings and minimum down time.

SPECIFICATIONS

Design: Rack and Pinion with Flange Hard Stop

Rotation Range: 0°-180° (Adj. +/- 5°)

Payload: 30 lbs central to axis of

rotation [13.6 Kg]

Torque:

@80 psi [5.5 BAR] 248 in/lb [28 Nm]

Bearing Load:

Dynamic 1495 lbs [6650 N] Static 2260 lbs [10050 N]

Rotation Time: No load .40 second

Pressure Range:

Low/High 30-120 PSI [2-8 BAR]

Temperature Range:

Low/High -20°/180°F [-28°/80°C]

Backlash: Zero

Accuracy: .001 concentric and

perpendicular to axis

of rotation

Material: High Strength, Hard Coated

Aluminum Alloys, Steel

Weight: 8.5 lb [3.9 kg]

Piston Diameter: (2x) 1.625 in [41.3 mm]

January 2009 - PATENTED Made in the USA

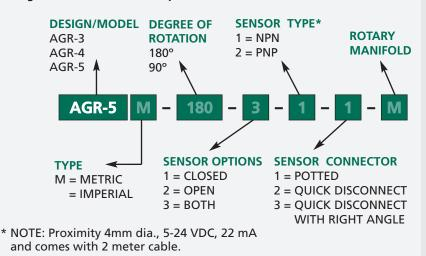
LOADING INFORMATION



WARNING! Do not exceed tooling jaw length.

HOW TO ORDER

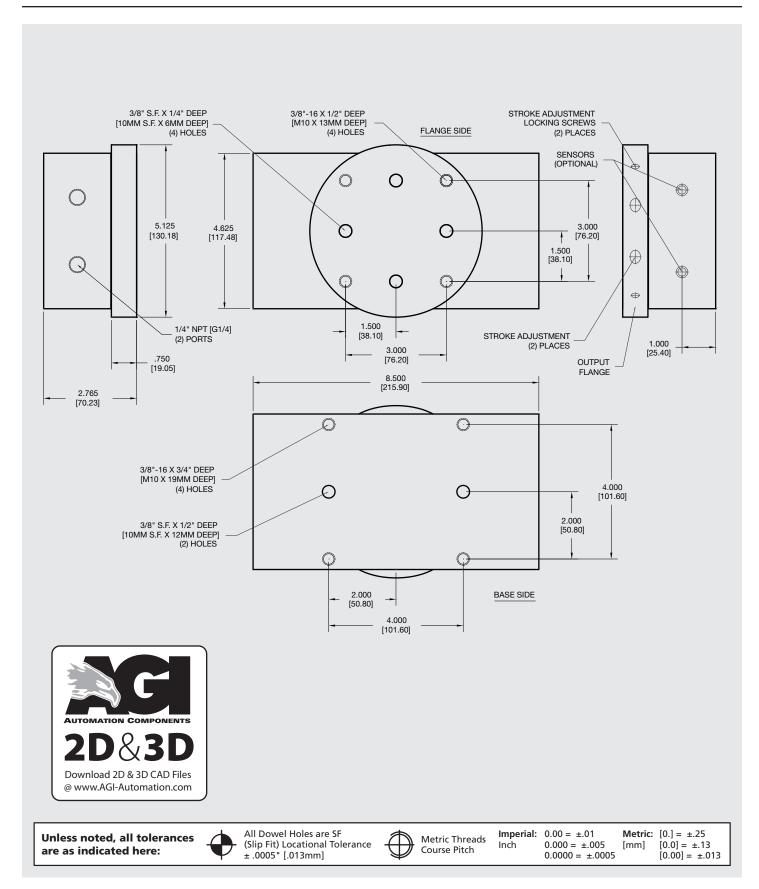
When ordering, please specify: Design/Model Number and Options.



Sensor Part # SPC05, SPQ05, SNC05, SNQ05

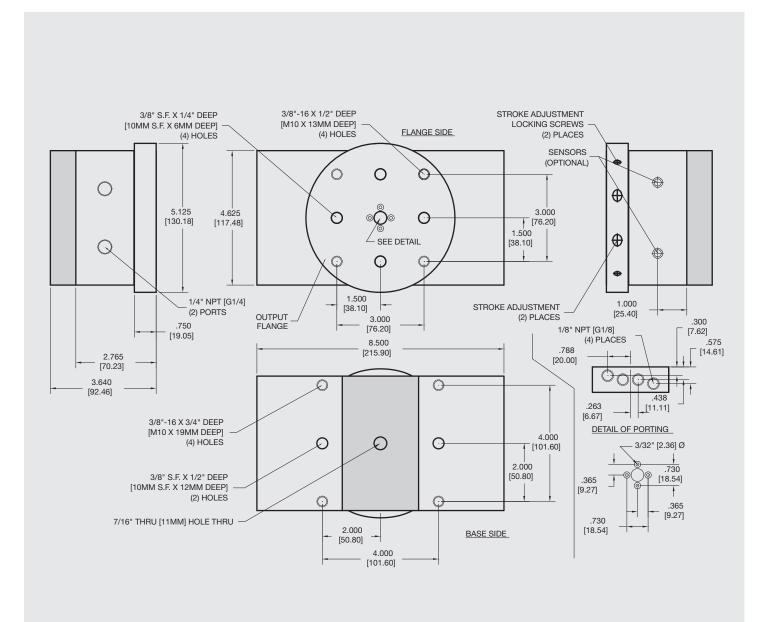


AGR-5 Rotary Actuator Low Profile, Zero Backlash





AGR-5 Rotary Actuator Low Profile, Zero Backlash, Optional Rotary Manifold





-M option Rotary Manifold shown shaded

Unless noted, all tolerances are as indicated here:



All Dowel Holes are SF (Slip Fit) Locational Tolerance ± .0005" [.013mm]



Metric Threads Course Pitch

Imperial: $0.00 = \pm .01$ $0.000 = \pm .005$ Inch

 $0.0000 = \pm .0005$

Metric: $[0.] = \pm .25$ [mm] $[0.0] = \pm .13$ $[0.00] = \pm .013$





AGMS Series AGS Series AGT Series





AGMS-1-1 Mini Powered Slide

Built-In Air Cylinder



FEATURES AND BENEFITS

- T-Slot bearing support for the carriage and end plate offers superior load bearing performance throughout the stoke.
- Standard built-in stroke adjustment and stroke lock for precise, repetitive operation.
- Compact, lightweight unit with built-in cylinder.
- Piston seals are U-CUP type for long service life.
- Hall Effect sensors are available to monitor stroke position.
- Multiple mounting surfaces on the body and endplate with threaded and counterbored holes for easy mounting choices.

SPECIFICATIONS

Design: Built-in air cylinder

T-slot slide

Stroke: .5 in adj [12.7 mm]

Thrust Force @ 80 PSI [5.5 BAR]

Extended: 15 lbs [66.7 N] Retract: 13 lbs [57.8 N]

Recommended

Speed: 2-12 in/sec

[0.5-.3m/sec]

Pressure Range:

Low/High 20-120 PSI [1.4-8 BAR]

Temperature Range:

Low/High -20°/150°F [-28°/80°C]

Side Play: ± 0.001 [.03 mm]

Maximum Payload: 3 lbs [1.3 kg]

Material: High Strength, Aluminum Alloys,

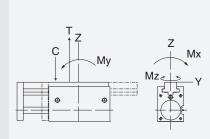
Bronze

Weight: 2.5 oz [70.1 g]

Piston Diameter: .50 in [12.7 mm]

January 2009 - PATENTED Made in the USA

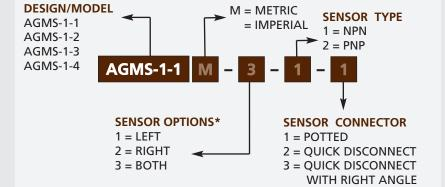
MAXIMUM FORCES & MOMENTS



	Static	Dynamic
Max Tensile T	50 lbs	20 lbs
	[222 N]	[89 N]
Max Compressive C	50 lbs	20 lbs
	[222 N]	[89 N]
Max Moment M _x	25 in/lb	15 in/lb
^	[2.8 Nm]	[1.7Nm]
Max Moment M _V	30 in/lb	15 in/lb
y	[3.4 Nm]	[1.7Nm]
Max Moment M ₇	30 in/lb	15 in/lb
_	[3.4 Nm]	[1.7Nm]

HOW TO ORDER

When ordering, please specify: Design/Model Number and Options.



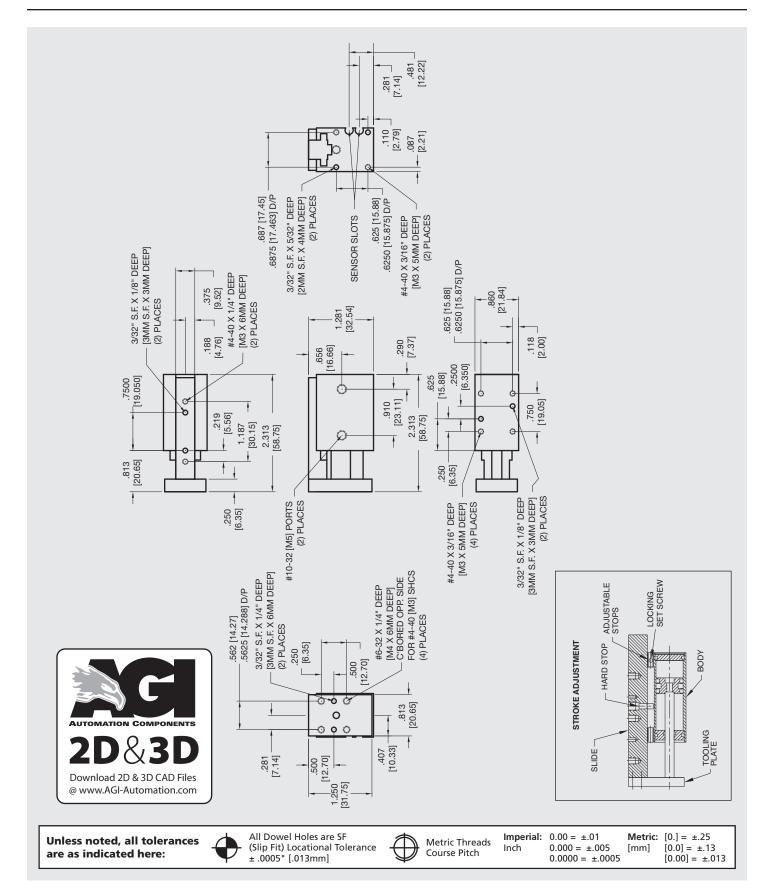
* NOTE: Hall Effect sensors – Potted or Quick disconnect.

Sensor Part # SHN01, SHP01, SHNQ3, SHPQ3



AGMS-1-1 Mini Powered Slide

Built-In Air Cylinder





AGMS-1-2 Mini Powered Slide

Built-In Air Cylinder



FEATURES AND BENEFITS

- T-Slot bearing support for the carriage and end plate offers superior load bearing performance throughout the stoke.
- Standard built-in stroke adjustment and stroke lock for precise, repetitive operation.
- Compact, lightweight unit with built-in cylinder.
- Piston seals are U-CUP type for long service life.
- Hall Effect sensors are available to monitor stroke position.
- Multiple mounting surfaces on the body and endplate with threaded and counterbored holes for easy mounting choices.

SPECIFICATIONS

Design: Built-in air cylinder

T-slot slide

Stroke: 1 inch [25.4 mm]

Thrust Force @ 80 PSI [5.5 BAR]

Extended: 15 lbs [66.7 N] Retract: 13 lbs [57.8 N]

Recommended

Speed: 2-12 in/sec

[0.5-.3m/sec]

Pressure Range:

Low/High 20-120 PSI [1.4-8 BAR]

Temperature Range:

Low/High -20°/150°F [-28°/80°C]

Side Play: ± 0.001 [.03 mm]

Maximum Payload: 7 lbs [3.2 kg]

Material: High Strength, Aluminum Alloys,

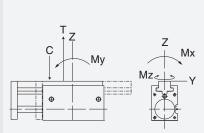
Bronze

Weight: 3.2 oz [90 g]

Piston Diameter: .50 in [12.7 mm]

January 2009 - PATENTED Made in the USA

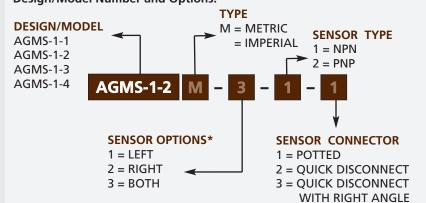
MAXIMUM FORCES & MOMENTS



Max Tensile T Max Compressive C	Static 75 lbs [333 N] 75 lbs [333 N]	Dynamic 32 lbs [142 N] 32 lbs [142 N]
$Max\;Moment\;M_X$	60 in/lb [6.7 Nm]	30 in/lb [3.4 Nm]
Max Moment M _y	60 in/lb [6.7 Nm]	30 in/lb [3.4 Nm]
Max Moment M _Z	60 in/lb [6.7 Nm]	30 in/lb [3.4 Nm]

HOW TO ORDER

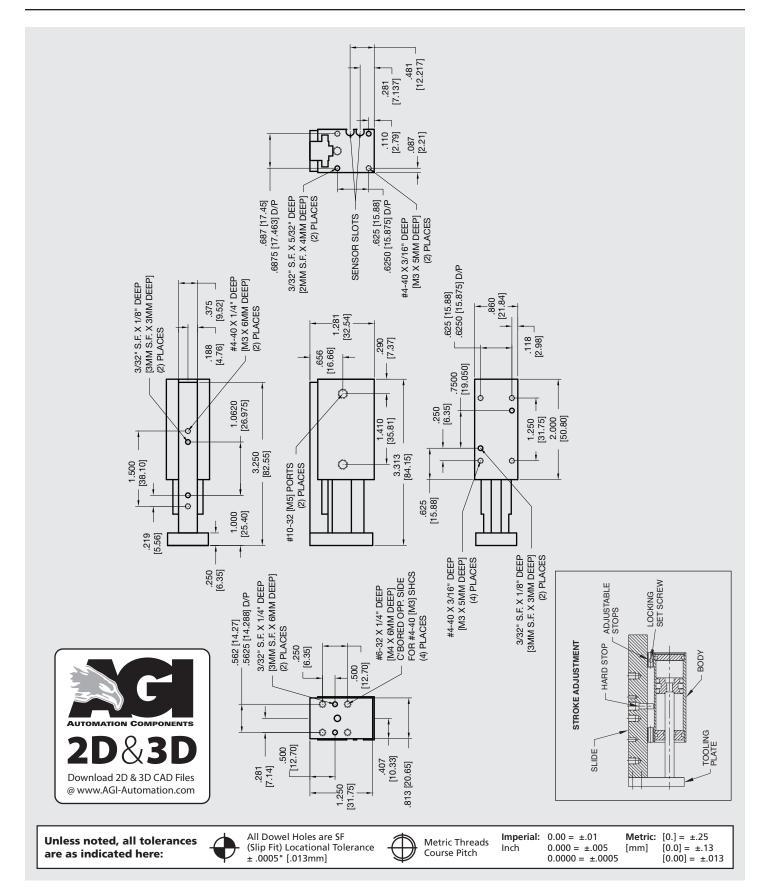
When ordering, please specify: Design/Model Number and Options.



* NOTE: Hall Effect sensors – Potted or Quick disconnect.
Sensor Part # SHN01, SHP01, SHNQ3, SHPQ3



AGMS-1-2 Mini Powered Slide





AGMS-1-3 Mini Powered Slide

Built-In Air Cylinder



FEATURES AND BENEFITS

- T-Slot bearing support for the carriage and end plate offers superior load bearing performance throughout the stoke.
- Standard built-in stroke adjustment and stroke lock for precise, repetitive operation.
- Compact, lightweight unit with built-in cylinder.
- Piston seals are U-CUP type for long service life.
- Hall Effect sensors are available to monitor stroke position.
- Multiple mounting surfaces on the body and endplate with threaded and counterbored holes for easy mounting choices.

SPECIFICATIONS

Design: Built-in air cylinder

T-slot slide

Stroke: 1.5 in [38.1 mm]

Thrust Force @ 80 PSI [5.5 BAR]

Extended: 15 lbs [66.7 N] Retract: 13 lbs [57.8 N]

Recommended

Speed: 2-12 in/sec

[0.5-.3m/sec]

Pressure Range:

Low/High 20-120 PSI [1.4-8 BAR]

Temperature Range:

Low/High -20°/150°F [-28°/80°C]

Side Play: ± 0.001 [.03 mm]

Maximum Payload: 12 lbs [5.4 kg]

Material: High Strength, Aluminum Alloys,

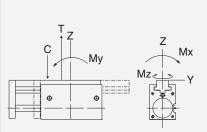
Bronze

Weight: 4 oz [113 g]

Piston Diameter: .50 in [12.7 mm]

January 2009 - PATENTED Made in the USA

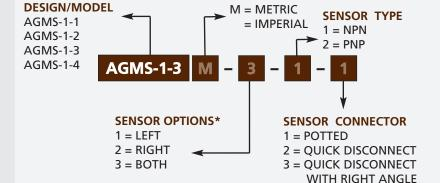
MAXIMUM FORCES & MOMENTS



Static **Dynamic** Max Tensile T 100 lbs 42 lbs [444 N] [186 N] Max Compressive C 100 lbs 42 lbs [444 N] [186 N] Max Moment M_x 80 in/lb 40 in/lb [4.5 Nm] [9 Nm] 80 in/lb 40 in/lb Max Moment M_v [9 Nm] [4.5 Nm] Max Moment M₇ 80 in/lb 40 in/lb [9 Nm] [4.5 Nm]

HOW TO ORDER

When ordering, please specify: Design/Model Number and Options.

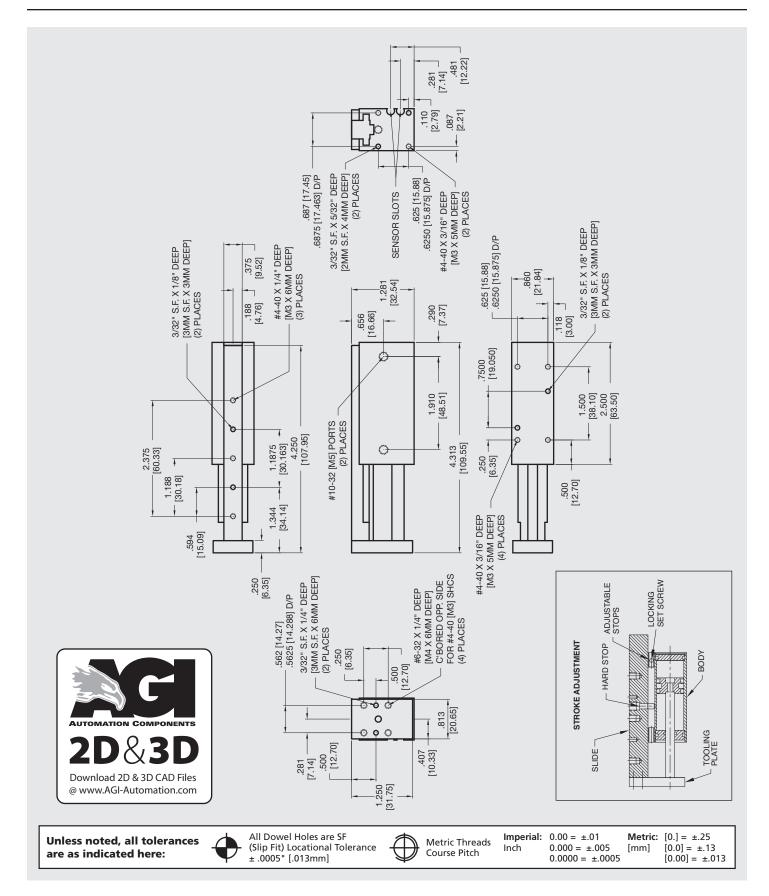


* NOTE: Hall Effect sensors – Potted or Quick disconnect.

Sensor Part # SHN01, SHP01, SHNQ3, SHPQ3



AGMS-1-3 Mini Powered Slide





AGMS-1-4 Mini Powered Slide

Built-In Air Cylinder



FEATURES AND BENEFITS

- T-Slot bearing support for the carriage and end plate offers superior load bearing performance throughout the stoke.
- Standard built-in stroke adjustment and stroke lock for precise, repetitive operation.
- Compact, lightweight unit with built-in cylinder.
- Piston seals are U-CUP type for long service life.
- Hall Effect sensors are available to monitor stroke position.
- Multiple mounting surfaces on the body and endplate with threaded and counterbored holes for easy mounting choices.

SPECIFICATIONS

Design: Built-in air cylinder

T-slot slide

Stroke: 2.0 in [50.8 mm]

Thrust Force @ 80 PSI [5.5 BAR]

Extended: 15 lbs [66.7 N] Retract: 13 lbs [57.8 N]

Recommended

Speed: 2-12 in/sec

[0.5-.3m/sec]

Pressure Range:

Low/High 20-120 PSI [1.4-8 BAR]

Temperature Range:

Low/High -20°/150°F [-28°/80°C]

Side Play: ± 0.001 [.03 mm]

Maximum Payload: 18 lbs [81.6 kg]

Material: High Strength, Aluminum Alloys,

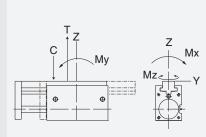
Bronze

Weight: 5 oz [142 g]

Piston Diameter: .50 in [12.7 mm]

January 2009 - PATENTED Made in the USA

MAXIMUM FORCES & MOMENTS



 Max Tensile T
 Static
 Dynamic

 130 lbs
 55 lbs

 [578 N]
 [244 N]

 Max Compressive C
 130 lbs
 55 lbs

 [578 N]
 [244 N]

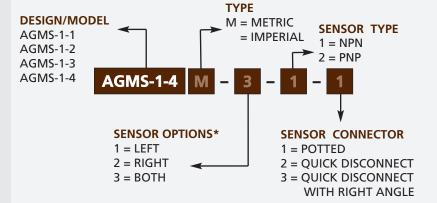
Max Moment M_X Max Moment M_Y

Max Moment M₇

110 in/lb 50 in/lb [12.5 Nm] [6.7 Nm] 110 in/lb 50 in/lb [12.5 Nm] [6.7 Nm] 110 in/lb 50 in/lb [12.5 Nm] [6.7 Nm]

HOW TO ORDER

When ordering, please specify: Design/Model Number and Options.

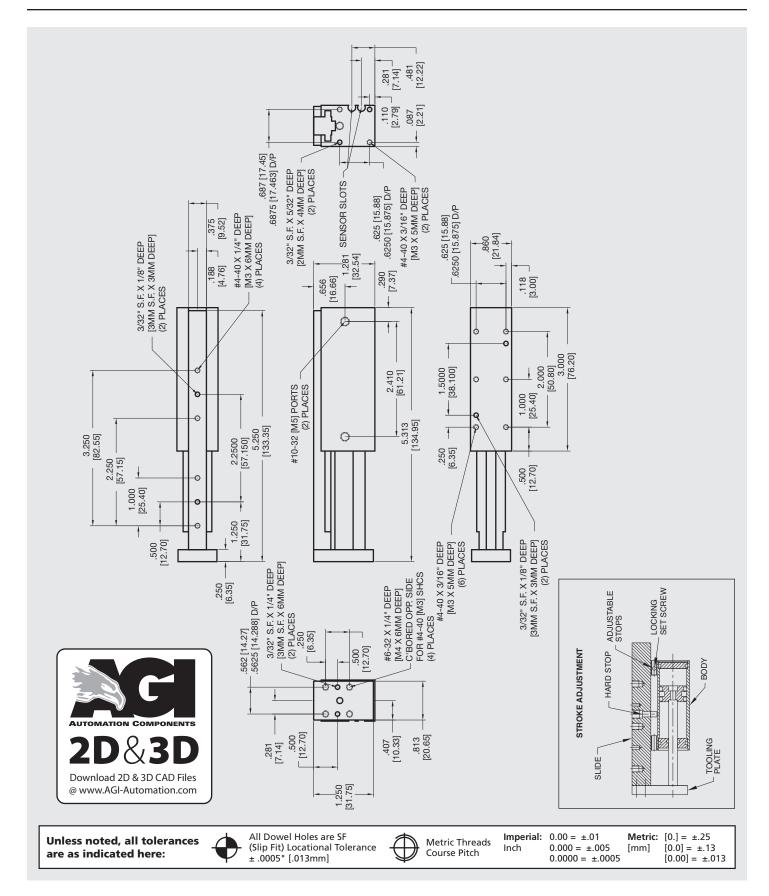


* NOTE: Hall Effect sensors – Potted or Quick disconnect.

Sensor Part # SHN01, SHP01, SHNQ3, SHPQ3



AGMS-1-4 Mini Powered Slide





AGMS-2-1 Mini Powered Slide

Built-In Air Cylinder



FEATURES AND BENEFITS

- T-Slot bearing support for the carriage and end plate offers superior load bearing performance throughout the stoke.
- Standard built-in stroke adjustment and stroke lock for precise, repetitive operation.
- Compact, lightweight unit with built-in cylinder.
- Piston seals are U-CUP type for long service life.
- Hall Effect sensors are available to monitor stroke position.
- Multiple mounting surfaces on the body and endplate with threaded and counterbored holes for easy mounting choices.

SPECIFICATIONS

Design: Built-in air cylinder

T-slot slide

Stroke: 0.5 in [12.7 mm]

Thrust Force @ 80 PSI [5.5 BAR]

Extended: 35 lbs [155 N] Retract: 33 lbs [146 N]

Recommended

Speed: 2-12 in/sec

[0.5-.3m/sec]

Pressure Range:

Low/High 20-120 PSI [1.4-8 BAR]

Temperature Range:

Low/High -20°/150°F [-28°/80°C]

Side Play: ± 0.001 [.03 mm]

Maximum Payload: 7 lbs [3.2 kg]

Material: High Strength, Aluminum Alloys,

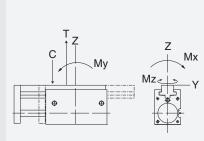
Bronze

Weight: 4.2 oz [120 g]

Piston Diameter: .750 in [19 mm]

January 2009 - PATENTED Made in the USA

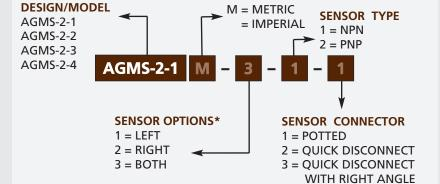
MAXIMUM FORCES & MOMENTS



	Static	Dynamic
Max Tensile T	80 lbs	34 lbs
	[355 N]	[151 N]
Max Compressive C	80 lbs	34 lbs
	[355 N]	[151 N]
Max Moment M _x	35 in/lb	19 in/lb
	[3.9 Nm]	[2.2 Nm]
Max Moment M _V	35 in/lb	19 in/lb
,	[3.9 Nm]	[2.2 Nm]
Max Moment M _z	35 in/lb	19 in/lb
_	[3.9 Nm]	[2.2 Nm]

HOW TO ORDER

When ordering, please specify: Design/Model Number and Options.

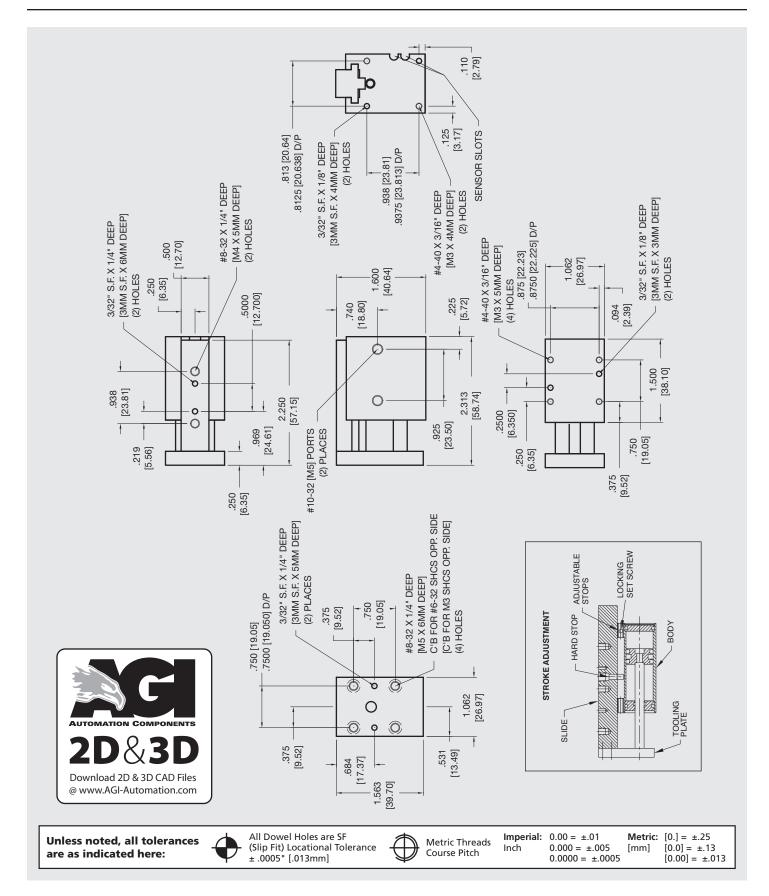


* NOTE: Hall Effect sensors are hard wired with 20" pigtail.

Sensor Part # SHN01, SHP01, SHNQ3, SHPQ3



AGMS-2-1 Mini Powered Slide





AGMS-2-2 Mini Powered Slide

Built-In Air Cylinder



FEATURES AND BENEFITS

- T-Slot bearing support for the carriage and end plate offers superior load bearing performance throughout the stoke.
- Standard built-in stroke adjustment and stroke lock for precise, repetitive operation.
- Compact, lightweight unit with built-in cylinder.
- Piston seals are U-CUP type for long service life.
- Hall Effect sensors are available to monitor stroke position.
- Multiple mounting surfaces on the body and endplate with threaded and counterbored holes for easy mounting choices.

SPECIFICATIONS

Design: Built-in air cylinder

T-slot slide

Stroke: 1 in [25.4 mm]

Thrust Force @ 80 PSI [5.5 BAR]

Extended: 35 lbs [155 N] Retract: 33 lbs [146 N]

Recommended

Speed: 2-12 in/sec

[0.5-.3m/sec]

Pressure Range:

Low/High 20-120 PSI [1.4-8 BAR]

Temperature Range:

Low/High -20°/150°F [-28°/80°C]

Side Play: ± 0.001 [.03 mm]

Maximum Payload: 13 lbs [5.9 kg]

Material: High Strength, Aluminum Alloys,

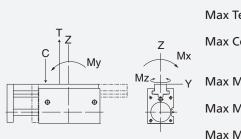
Bronze

Weight: 5.6 oz [160 g]

Piston Diameter: .750 in [19 mm]

January 2009 - PATENTED Made in the USA

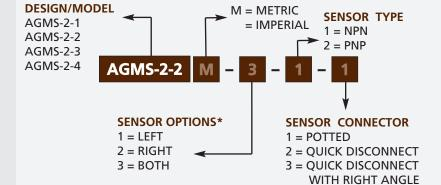
MAXIMUM FORCES & MOMENTS



Static	Dynamic
140 lbs	60 lbs
[622 N]	[266 N]
140 lbs	60 lbs
[622 N]	[266 N]
70 in/lb	30 in/lb
[8 Nm]	[3.4 Nm]
70 in/lb	30 in/lb
[8 Nm]	[3.4 Nm]
70 in/lb	30 in/lb
[8 Nm]	[3.4 Nm]
	140 lbs [622 N] 140 lbs [622 N] 70 in/lb [8 Nm] 70 in/lb [8 Nm] 70 in/lb

HOW TO ORDER

When ordering, please specify: Design/Model Number and Options.

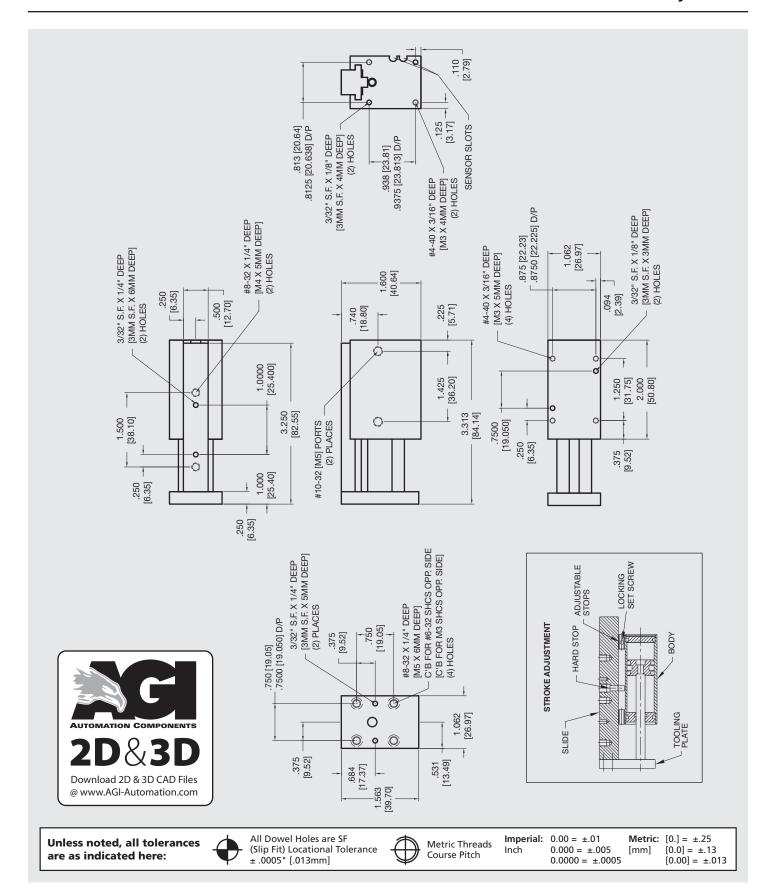


* NOTE: Hall Effect sensors are hard wired with 20" pigtail.

Sensor Part # SHN01, SHP01, SHNQ3, SHPQ3



AGMS-2-2 Mini Powered Slide





AGMS-2-3 Mini Powered Slide

Built-In Air Cylinder



FEATURES AND BENEFITS

- T-Slot bearing support for the carriage and end plate offers superior load bearing performance throughout the stoke.
- Standard built-in stroke adjustment and stroke lock for precise, repetitive operation.
- Compact, lightweight unit with built-in cylinder.
- Piston seals are U-CUP type for long service life.
- Hall Effect sensors are available to monitor stroke position.
- Multiple mounting surfaces on the body and endplate with threaded and counterbored holes for easy mounting choices.

SPECIFICATIONS

Design: Built-in air cylinder

T-slot slide

Stroke: 1.5 in [38.1 mm]

Thrust Force @ 80 PSI [5.5 BAR]

Extended: 35 lbs [155 N] Retract: 33 lbs [146 N]

Recommended

Speed: 2-12 in/sec

[0.5-.3m/sec]

Pressure Range:

Low/High 20-120 PSI [1.4-8 BAR]

Temperature Range:

Low/High -20°/150°F [-28°/80°C]

Side Play: ± 0.001 [.03 mm]

Maximum Payload: 24 lbs [10.8 kg]

Material: High Strength, Aluminum Alloys,

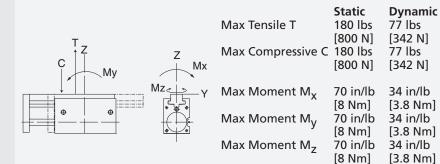
Bronze

Weight: 6.8 oz [193 g]

Piston Diameter: .750 in [19 mm]

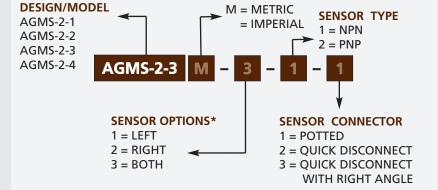
January 2009 - PATENTED Made in the USA

MAXIMUM FORCES & MOMENTS



HOW TO ORDER

When ordering, please specify: Design/Model Number and Options.

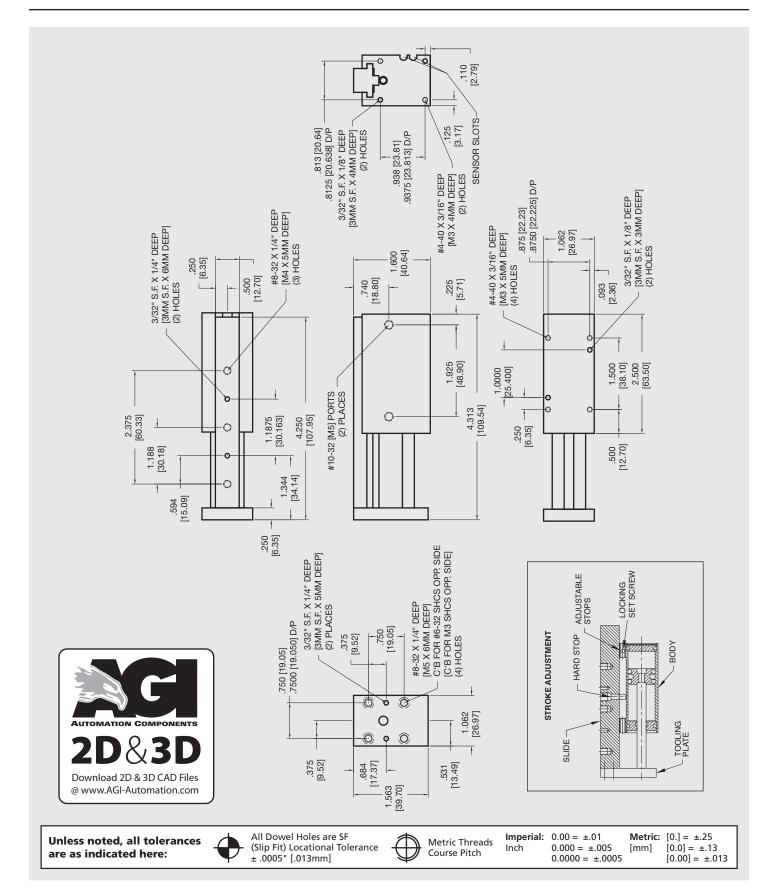


* NOTE: Hall Effect sensors are hard wired with 20"pigtail.

Sensor Part # SHN01, SHP01, SHNQ3, SHPQ3



AGMS-2-3 Mini Powered Slide





AGMS-2-4 Mini Powered Slide

Built-In Air Cylinder



FEATURES AND BENEFITS

- T-Slot bearing support for the carriage and end plate offers superior load bearing performance throughout the stoke.
- Standard built-in stroke adjustment and stroke lock for precise, repetitive operation.
- Compact, lightweight unit with built-in cylinder.
- Piston seals are U-CUP type for long service life.
- Standard built-in stroke adjustment and stroke lock for precise, repetitive operation.
- Hall Effect sensors are available to monitor stroke position.
- Multiple mounting surfaces on the body and endplate with threaded and counterbored holes for easy mounting choices.

SPECIFICATIONS

Design: Built-in air cylinder

T-slot slide

Stroke: 2 in [50.8 mm]

Thrust Force @ 80 PSI [5.5 BAR]

Extended: 35 lbs [155 N] Retract: 33 lbs [146 N]

Recommended

Speed: 2-12 in/sec

[0.5-.3m/sec]

Pressure Range:

Low/High 20-120 PSI [1.4-8 BAR]

Temperature Range:

Low/High -20°/150°F [-28°/80°C]

Side Play: ± 0.001 [.03 mm]

Maximum Payload: 30 lbs [13.6 kg]

Material: High Strength, Aluminum Alloys,

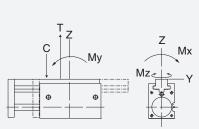
Bronze

Weight: 8.4 oz [240 g]

Piston Diameter: .750 in [19 mm]

January 2009 - PATENTED Made in the USA

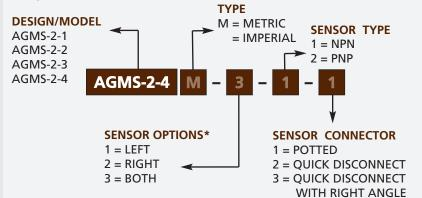
MAXIMUM FORCES & MOMENTS



Static **Dynamic** Max Tensile T 250 lbs 108 lbs [1112 N] [800 N] Max Compressive C 250 lbs 108 lbs [1112 N] [800 N] Max Moment M_x 120 in/lb 62 in/lb [7 Nm] [8 Nm] 120 in/lb 62 in/lb Max Moment M_v [8 Nm] [7 Nm] Max Moment M₇ 120 in/lb 62 in/lb [8 Nm] [7 Nm]

HOW TO ORDER

When ordering, please specify: Design/Model Number and Options.

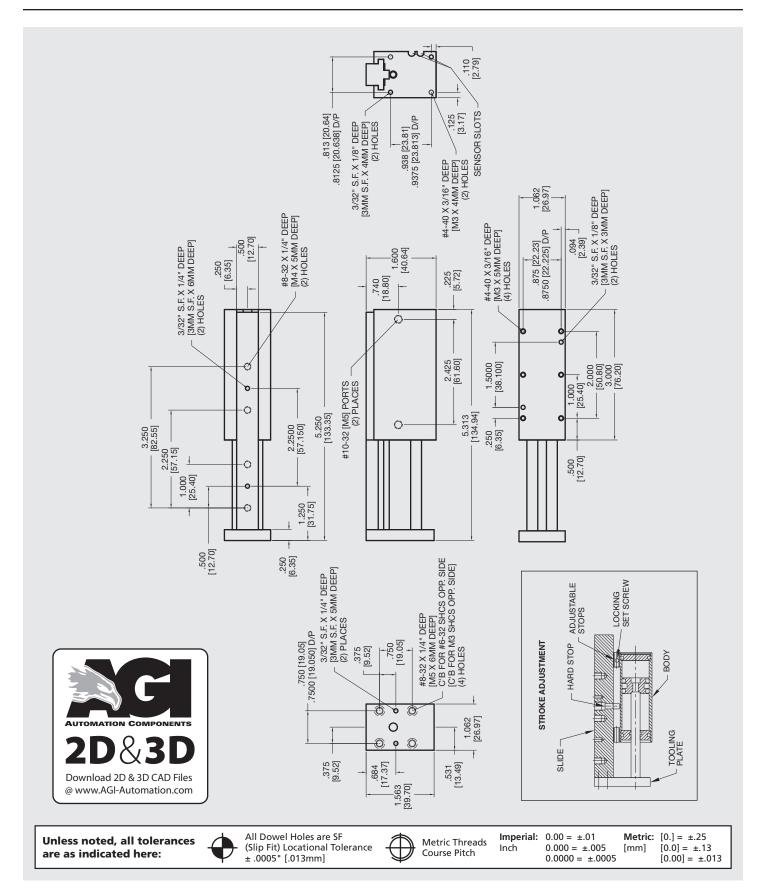



* NOTE: Hall Effect sensors are hard wired with 20"pigtail.

Sensor Part # SHN01, SHP01, SHNQ3, SHPQ3



AGMS-2-4 Mini Powered Slide





FEATURES AND BENEFITS

- Compact lightweight unit with built-in air cylinder.
- Linear ball bearings ride on precision hardened ground steel shafts.
- Units are permanently lubricated.
- Pistons seals are U-Cup type for long service life.
- Aluminum body and end blocks contain tapped holes and dowel pin holes for precision mounting or fixturing.
- Custom mounting holes and air ports can be added. Please consult factory.
- Main body or end blocks can be anchored due to the 1/16" height clearance.
- Standard built-in stroke adjustment for precise repetitive operation.
- Proximity switches are available to monitor end of stroke position of the body.
- Optional shock absorbers can be ordered for smooth operation.
- Series AGS is fully field repairable for cost savings and minimum down time. Repair kits are available for repairs or maintenance.

SPECIFICATIONS: AGS-4

Design: Built-in air cylinder, linear bearings on steel hardened shafts

Stroke: 1 to 4 in

[25.4 mm to 101 mm]

Thrust Force @ 80 PSI [5.5 BAR]

25 lbs [111 N]

Recommended

Speed: 2-14 in/sec

[0.5-.35 m/sec]

Pressure Range:

Low/High 20-120 PSI [1.4-8 BAR]

Temperature Range:

Low/High -20°/150°F [-28°/80°C]

Side Play: ± 0.001 [.03 mm]

Maximum Payload: 25 lbs [11.3 kg]

Material: High Strength, Aluminum Alloys,

Steel Components

Weight: 3.5 lbs [1.6 kg]

Piston Diameter: .750 in [19 mm]

SPECIFICATIONS: AGS-4-X

Custom Stroke: X= 0 to 4 in [101.6 mm] **All Other Specifications:** Same As Above

PAYLOAD DATA

 Max Tensile T
 90 lbs
 [400 N]

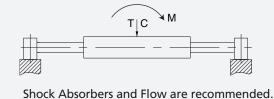
 Max Compressive C
 90 lbs
 [400 N]

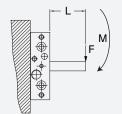
 Max Moment M_X
 220 in/lb
 [25 Nm]

 Max Moment M_Y
 220 in/lb
 [25 Nm]

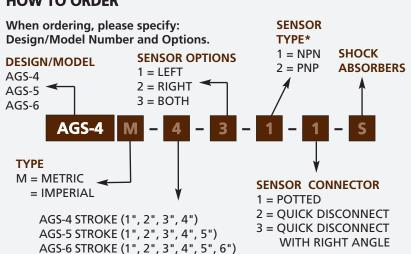
 Max Moment M_Z
 220 in/lb
 [25 Nm]

Deflection @ Max load 0.003 Maximum Payload (25 lbs) Recommended load for smooth operation.





HOW TO ORDER



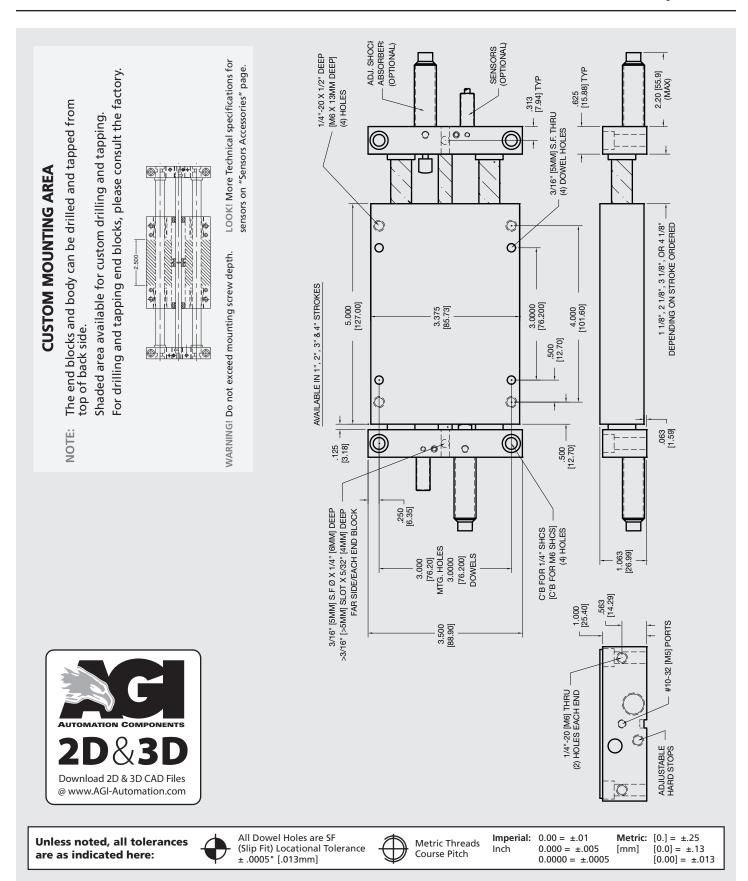
* NOTE: Proximity sensors are 8 mm diam., 12-30 VDC, 50 mA and come with 2 meter cable.

Sensor Part # SNC08, SNQ08, SPC08, SPQ08


January 2009 - PATENTED Made in the USA



AGS-4 Powered Slide







FEATURES AND BENEFITS

- Compact lightweight unit with built-in air cylinder.
- Linear ball bearings ride on precision hardened ground steel shafts.
- Units are permanently lubricated.
- Pistons seals are U-Cup type for long service life.
- Aluminum body and end blocks contain tapped holes and dowel pin holes for precision mounting or fixturing.
- Custom mounting holes and air ports can be added. Please consult factory.
- Main body or end blocks can be anchored due to the 1/16" height clearance.
- Standard built-in stroke adjustment for precise repetitive operation.
- Proximity switches are available to monitor end of stroke position of the body.
- Optional shock absorbers can be ordered for smooth operation.
- Series AGS is fully field repairable for cost savings and minimum down time. Repair kits are available for repairs or maintenance.

SPECIFICATIONS: AGS-5

Design: Built-in air cylinder, linear bearings on steel hardened shafts

Stroke: 5 in

Thrust Force @ 80 PSI [5.5 BAR]

50 lbs [222 N]

Recommended

Speed: 2-14 in/sec

[0.5-.35 m/sec]

Pressure Range:

Low/High 20-120 PSI [1.4-8 BAR]

Temperature Range:

Low/High -20°/150°F [-28°/80°C]

Side Play: ± 0.001 [.03 mm]

Maximum Payload: 50 lbs [22.6 kg]

Material: High Strength, Aluminum Alloys,

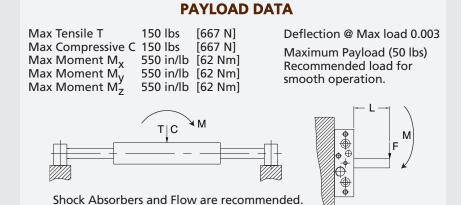
Steel Components

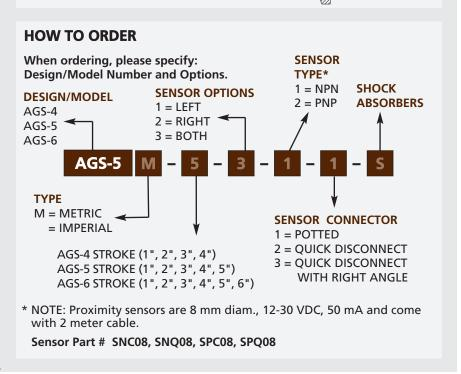
Weight: 6.5 lbs [3 kg]

Piston Diameter: 1.0 in [25 mm]

SPECIFICATIONS: AGS-5-X

Custom Stroke: X= 0 to 5 in [XXX mm]
All Other Specifications: Same As Above

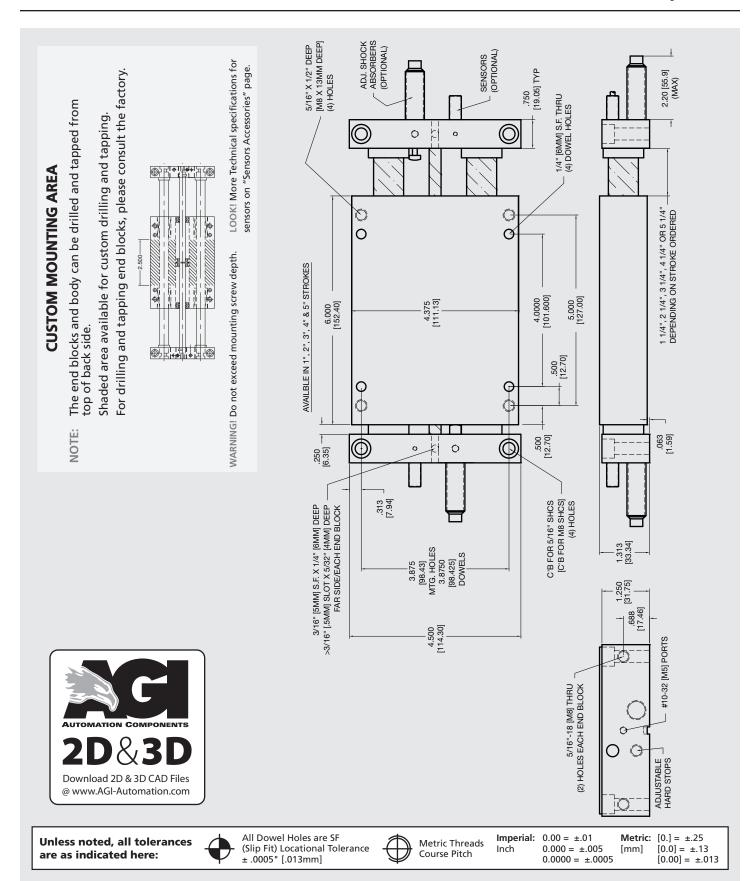





January 2009 - PATENTED Made in the USA



AGS-5 Powered Slide







FEATURES AND BENEFITS

- Compact lightweight unit with built-in air cylinder.
- Linear ball bearings ride on precision hardened ground steel shafts.
- Units are permanently lubricated.
- Pistons seals are U-Cup type for long service life.
- Aluminum body and end blocks contain tapped holes and dowel pin holes for precision mounting or fixturing.
- Custom mounting holes and air ports can be added. Please consult factory.
- Main body or end blocks can be anchored due to the 1/16" height clearance.
- Standard built-in stroke adjustment for precise repetitive operation.
- Proximity switches are available to monitor end of stroke position of the body.
- Optional shock absorbers can be ordered for smooth operation.
- Series AGS is fully field repairable for cost savings and minimum down time. Repair kits are available for repairs or maintenance.

SPECIFICATIONS: AGS-6

Design: Built-in air cylinder, linear bearings on steel hardened shafts

Stroke: 1-6 in

Thrust Force @ 80 PSI [5.5 BAR]

80 lbs [355 N]

Recommended

Speed: 2-14 in/sec

[0.5-.35 m/sec]

Pressure Range:

Low/High 20-120 PSI [1.4-8 BAR]

Temperature Range:

Low/High -20°/150°F [-28°/80°C]

Side Play: ± 0.001 [.03 mm]

Maximum Payload: 100 lbs [45.3 kg]

Material: High Strength, Aluminum Alloys,

Steel Components

Weight: 12 lbs [5.5 kg]

Piston Diameter: 1.25 in [31.7 mm]

SPECIFICATIONS: AGS-6-X

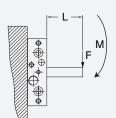
Custom Stroke: X= 0 to 6 in [152 mm]
All Other Specifications: Same As Above

PAYLOAD DATA

Max Tensile T 220 lbs [980 N]
Max Compressive C 220 lbs [980 N]
Max Moment M_X 1000 in/lb[113 Nm]
Max Moment M_Y 1000 in/lb[113 Nm]
Max Moment M_Z 1000 in/lb[113 Nm]

Deflection @ Max load 0.003 Maximum Payload (100 lbs) Recommended load for smooth operation.





HOW TO ORDER

When ordering, please specify:

Design/Model Number and Options. TYPE* 1 = NPN**SHOCK SENSOR OPTIONS DESIGN/MODEL** 2 = PNP**ABSORBERS** 1 = LEFTAGS-4 2 = RIGHTAGS-5 3 = BOTHAGS-6 AGS-6 **TYPE** M = METRICSENSOR CONNECTOR = IMPERIAL 1 = POTTED

AGS-4 STROKE (1", 2", 3", 4") AGS-5 STROKE (1", 2", 3", 4", 5") AGS-6 STROKE (1", 2", 3", 4", 5", 6") 2 = QUICK DISCONNECT 3 = QUICK DISCONNECT WITH RIGHT ANGLE

SENSOR

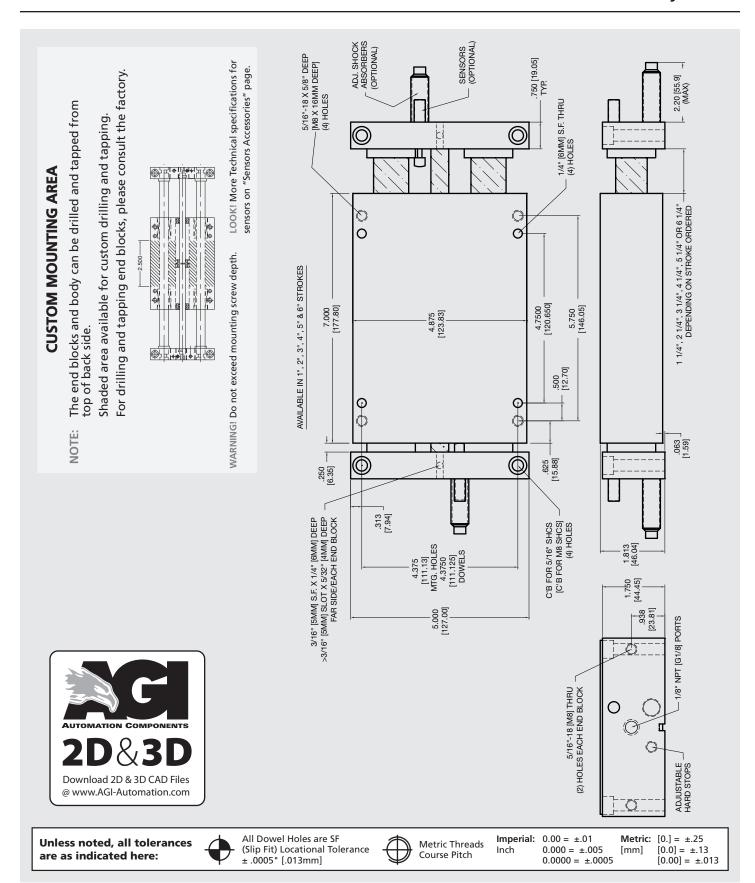
* NOTE: Proximity sensors are 8 mm diam., 12-30 VDC, 50 mA and come with 2 meter cable.

Sensor Part # SNC08, SNQ08, SPC08, SPQ08

January 2009 - PATENTED Made in the USA



AGS-6 Powered Slide





FEATURES AND BENEFITS

- Floating piston rod coupling eliminates cylinder binding.
- Compact, lightweight unit with replaceable air-cylinder.
- Units are permanently lubricated.
- Optional stroke adjustment for precise, repetitive operation.
- Proximity switches are available to monitor end of stroke position of the body.
- Optional shock absorbers can be ordered for smooth operation.
- Aluminum body end blocks contain taped holes and dowel pin holes for precision mounting or fixturing.
- Standard end plate to stop shaft vibrations.

SPECIFICATIONS

Design: Replaceable air cylinder, linear

bearings on steel hardened shafts

4 in max. (1" increments) Stroke:

[100 mm] [25.4 mm]

Thrust Force @ 80 PSI [5.5 BAR]

30 lbs (multiply force factor by

input pressure in PSI)

Extended: 20 lbs [89 N] Retract: 19 lbs [85 N]

Recommended

1-40 in/sec Speed:

Pressure Range:

Low/High 20-120 PSI [1.4-8 BAR]

Temperature Range:

Low/High -20°/150°F [-28°/80°C] Side Play: ± 0.001 [.03 mm]

Deflection: See Chart

Maximum Payload: 5 lbs [2.2 kg]

Material: High Strength, Aluminum Alloys,

Steel Components

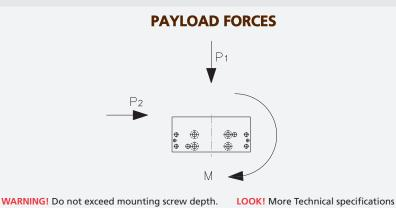
Weight: 0.50 lbs + 0.05 lb/in

[0.23 kg + 0.86 g/mm]

[5 mm] **Shaft Diameter:** 3/16 in

Piston Diameter: 9/16 in [14 mm]

January 2009 - PATENTED Made in the USA



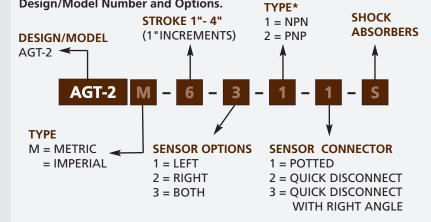
LOOK! More Technical specifications for sensors on "Sensors Accessories" page.

SENSOR



When ordering, please specify:

Design/Model Number and Options.



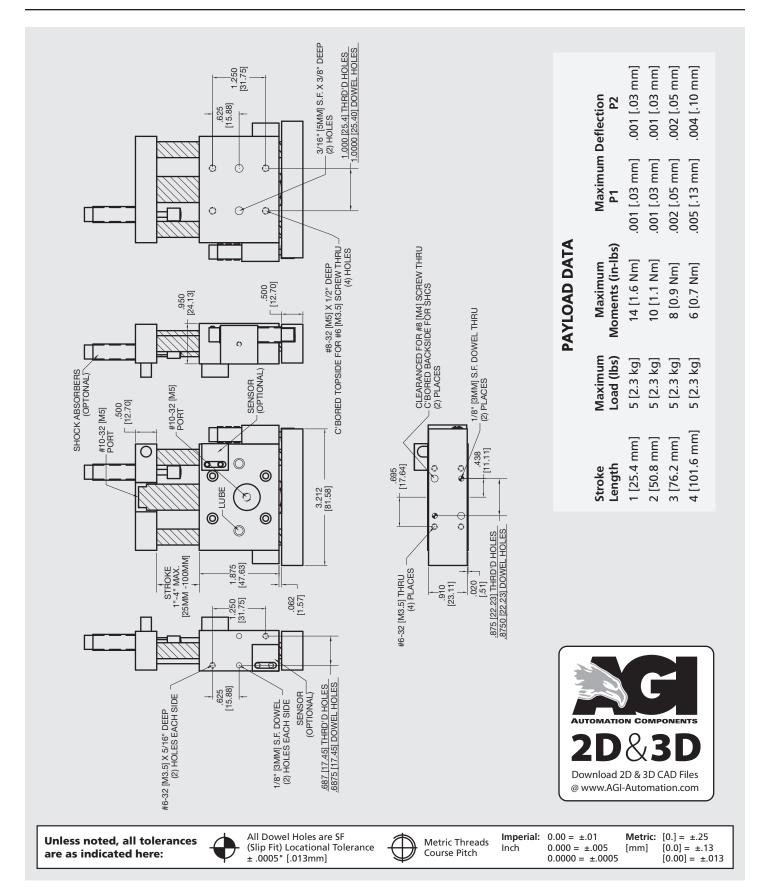
* NOTE: Proximity sensors are 8 mm diam., 12-30 VDC, 50 mA and come with 2 meter cable.

Sensor Part # SNC08, SNQ08, SPC08, SPQ08



AGT-2 Powered Slide

Linear Thruster





FEATURES AND BENEFITS

- Floating piston rod coupling eliminates cylinder binding.
- Compact, lightweight unit with replaceable air-cylinder.
- Units are permanently lubricated.
- Optional stroke adjustment for precise, repetitive operation.
- Proximity switches are available to monitor end of stroke position of the body.
- Optional shock absorbers can be ordered for smooth operation.
- Aluminum body end blocks contain taped holes and dowel pin holes for precision mounting or fixturing.
- Standard end plate to stop shaft vibrations.

SPECIFICATIONS

Design: Replaceable air cylinder, linear

bearings on steel hardened shafts

6 in max. (1" increments) Stroke:

[152 mm] [25.4 mm]

Thrust Force @ 80 PSI [5.5 BAR]

30 lbs (multiply force factor by

input pressure in PSI)

Extended: 44 lbs [196 N] Retract: 39 lbs [174 N]

Recommended

1-40 in/sec Speed:

Pressure Range:

Low/High 20-120 PSI [1.4-8 BAR]

Temperature Range:

Low/High -20°/150°F [-28°/80°C] Side Play: ± 0.001 [.03 mm]

Deflection: See Chart

Maximum Payload: 10 lbs [4.5 kg]

Material: High Strength, Aluminum Alloys,

Steel Components

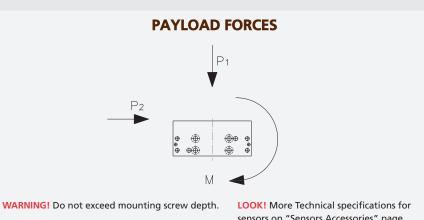
1.50 lbs + 2 oz/in Weight:

[.7 kg + 1.4 g/mm]

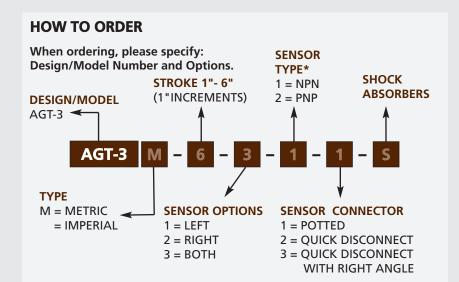
Shaft Diameter: 3/8 in [9.5 mm]

Piston Diameter: 3/4 in [19 mm]

January 2009 - PATENTED Made in the USA



sensors on "Sensors Accessories" page.



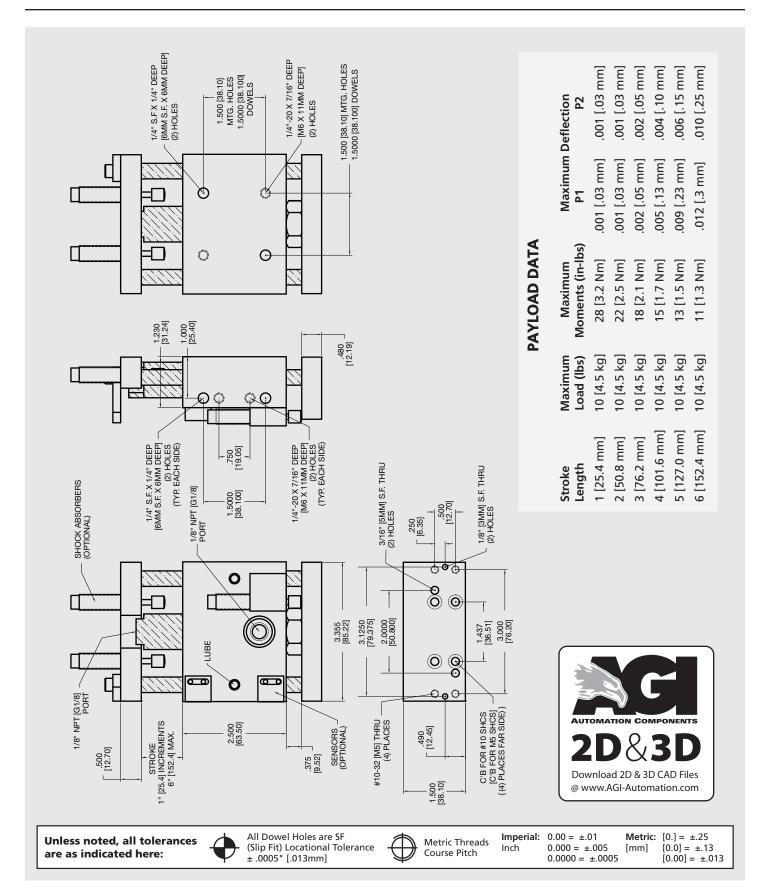
* NOTE: Proximity sensors are 8 mm diam., 12-30 VDC, 50 mA and come with 2 meter cable.

Sensor Part # SNC08, SNQ08, SPC08, SPQ08



AGT-3 Powered Slide

Linear Thruster





FEATURES AND BENEFITS

- Floating piston rod coupling eliminates cylinder binding.
- Compact, lightweight unit with replaceable air-cylinder.
- Units are permanently lubricated.
- Optional stroke adjustment for precise, repetitive operation.
- Proximity switches are available to monitor end of stroke position of the body.
- Optional shock absorbers can be ordered for smooth operation.
- Aluminum body end blocks contain taped holes and dowel pin holes for precision mounting or fixturing.
- Standard end plate to stop shaft vibrations.

SPECIFICATIONS

Design: Replaceable air cylinder, linear

bearings on steel hardened shafts

Stroke: 8 in max. (1" increments)

[203 mm] [25.4 mm]

Thrust Force @ 80 PSI [5.5 BAR]

70 lbs (multiply force factor by

input pressure in PSI)

Extended: 88 lbs [392 N]

Retract: 81 lbs [360 N]

Recommended

Speed: 1-40 in/sec

Pressure Range:

Low/High 20-120 PSI [1.4-8 BAR]

Temperature Range:

Low/High $-20^{\circ}/150^{\circ}F$ [-28°/80°C] Side Play: ± 0.001 [.03 mm]

Deflection: See Chart

Maximum Payload: 25 lbs [11.3 kg]

Material: High Strength, Aluminum Alloys,

Steel Components

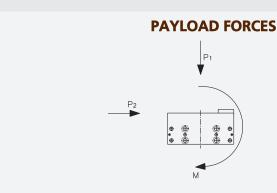
Weight: 3.75 lbs + 3 oz/in

[1.7 kg + 2.6 g/mm]

Shaft Diameter: 1/2 in [12.7 mm]

Piston Diameter: 1 1/16 in [27 mm]

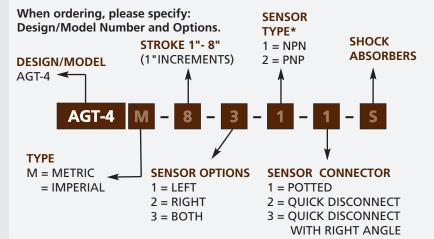
January 2009 - PATENTED Made in the USA



WARNING! Do not exceed mounting screw depth.

LOOK! More Technical specifications for sensors on "Sensors Accessories" page.





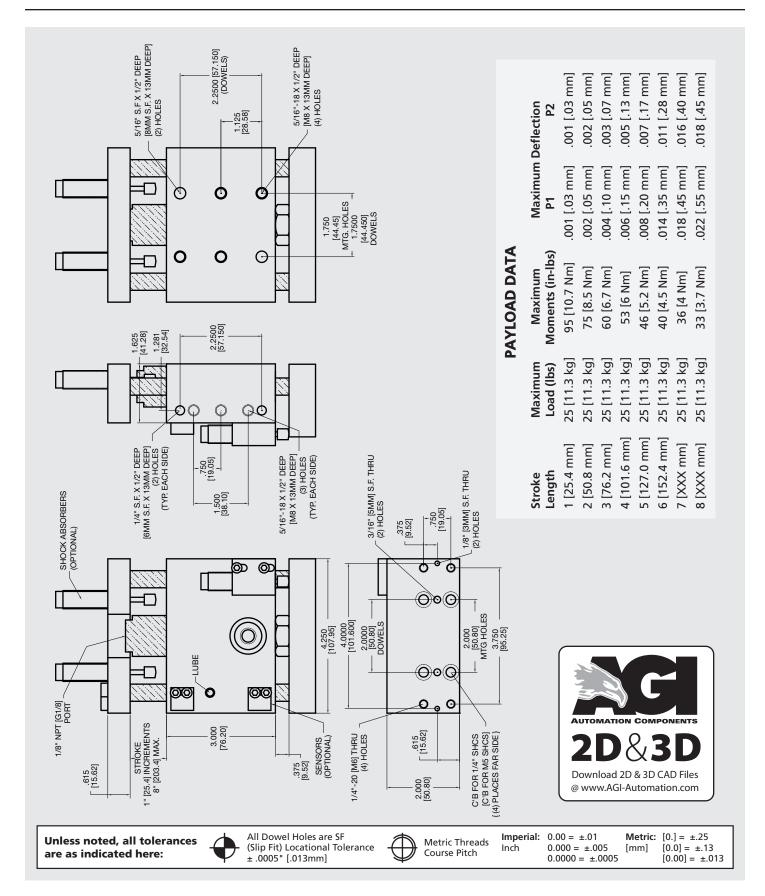
* NOTE: Proximity sensors are 8 mm diam., 12-30 VDC, 50 mA and come with 2 meter cable.

Sensor Part # SNC08, SNQ08, SPC08, SPQ08



AGT-4 Powered Slide

Linear Thruster







FEATURES AND BENEFITS

- Floating piston rod coupling eliminates cylinder binding.
- Compact, lightweight unit with replaceable air-cylinder.
- Units are permanently lubricated.
- Optional stroke adjustment for precise, repetitive operation.
- Proximity switches are available to monitor end of stroke position of the body.
- Optional shock absorbers can be ordered for smooth operation.
- Aluminum body end blocks contain taped holes and dowel pin holes for precision mounting or fixturing.
- Standard end plate to stop shaft vibrations.

SPECIFICATIONS

Design: Replaceable air cylinder, linear

bearings on steel hardened shafts

12 in max. (1" increments) Stroke:

[304.8 mm] [25.4 mm]

Thrust Force @ 80 PSI [5.5 BAR]

140 lbs (multiply force factor by input pressure in PSI)

Extended: 1.76 lbs [8 N] Retract: 1.61 lbs [7 N]

Recommended

1-40 in/sec Speed:

[XX-XX m/sec]

Pressure Range:

20-120 PSI [1.4-8 BAR] Low/High

Temperature Range:

Low/High -20°/150°F [-28°/80°C] Side Play: ± 0.001 [.03 mm]

Deflection: See Chart

Maximum Payload: 40 lbs [18.2 kg]

Material: High Strength, Aluminum Alloys,

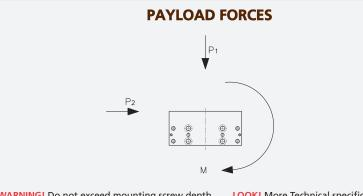
Steel Components

Weight: 7.0 lbs + 6.7 oz/in

[3.2 kg + 5.2 g/mm]

Shaft Diameter: 3/4 in [19 mm]

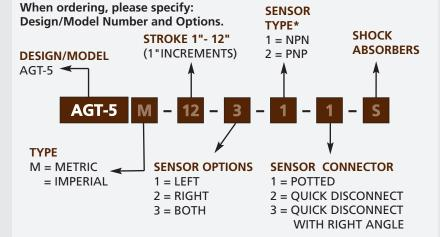
Piston Diameter: 1 1/2 in [38 mm]



WARNING! Do not exceed mounting screw depth.

LOOK! More Technical specifications for sensors on "Sensors Accessories" page.





* NOTE: Proximity sensors are 8 mm diam., 12-30 VDC, 50 mA and come with 2 meter cable.

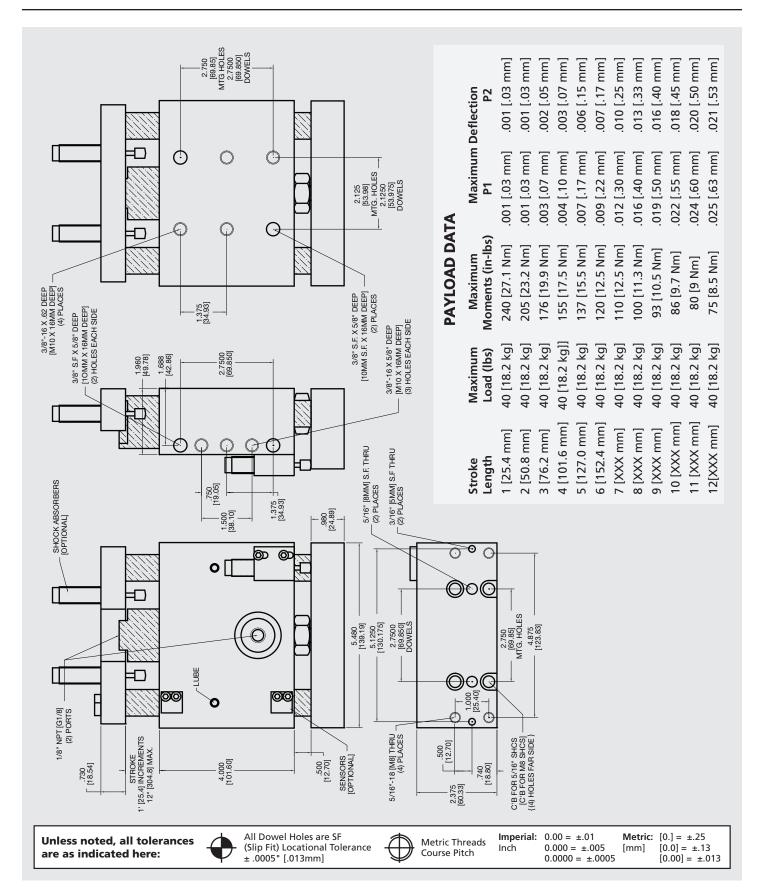
Sensor Part # SNC08, SNQ08, SPC08, SPQ08

January 2009 - PATENTED Made in the USA




AGT-5 Powered Slide


Linear Thruster





Notes





AGE Series





AGE-1 Feed Escapement

Built-in Air Cylinder



FEATURES AND BENEFITS

- Compact, Long Stroke Escapements made for separating and isolating individual parts from tracks, vibratory feeders or conveyors.
- Internal sequencing and cross porting make sure both rods are extended before either rod can retract, ensuring positive part feeding.
- Easy part jam clearing due to internal back pressure cross port design, this allows both rods to be retracted with the air off.
- Piston seals are U-CUP type for long service life.
- Hall effect sensors are available to monitor stroke position at any point in the stroke.
- Adjustable stroke on retraction.

SPECIFICATIONS

Design: Double Acting, Internal Sequencing

Stroke 1 in 25 mm

Option: Adjustable Stroke

Thrust Force: @80 psi [5.5 BAR] Extend Force: 18 lb

 Extend Force:
 18 lb
 [80 N]

 Retract Force:
 10 lb
 [45 N]

 Time:
 .35 Sec
 [.35 sec]

Pressure Range:

Low/High 20-120 PSI [1.4-8 BAR]

Temperature Range:

Low/High $-20^{\circ}/180^{\circ}F$ [$-28^{\circ}/80^{\circ}C$] Side Play: $\pm .002$ in ± 0.06 mm

Loading Capacity:

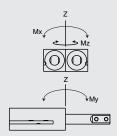
Static Dynamic
Max Moment M_x 50 lbs 5 lbs

[6 Nm] [0.6 Nm]

Max Moment M_y 50 lbs 5 lbs

[6 Nm] [0.6 Nm]
Moment M₂ 50 lbs 5 lbs

Max Moment M_Z 50 lbs 5 lbs [6 Nm] [0.6 Nm]



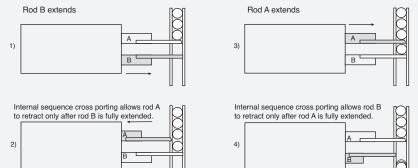
Material: High Strength, Aluminum Alloys,

Bronze

Weight: 8 oz [227 g]
Piston Diameter: .563 in [14 mm]

January 2009 - PATENTED Made in the USA

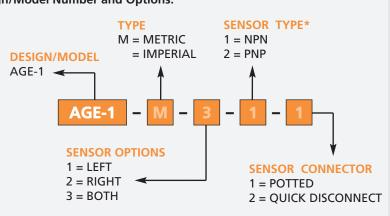
TYPICAL OPERATION:



AGI Escapements are two double acting cylinders that are cross ported and internally sequenced. A four way, two position valve is needed to operate this escapement. *Rods A and B must be allowed to extend to the end of it's stroke to operate.

HOW TO ORDER

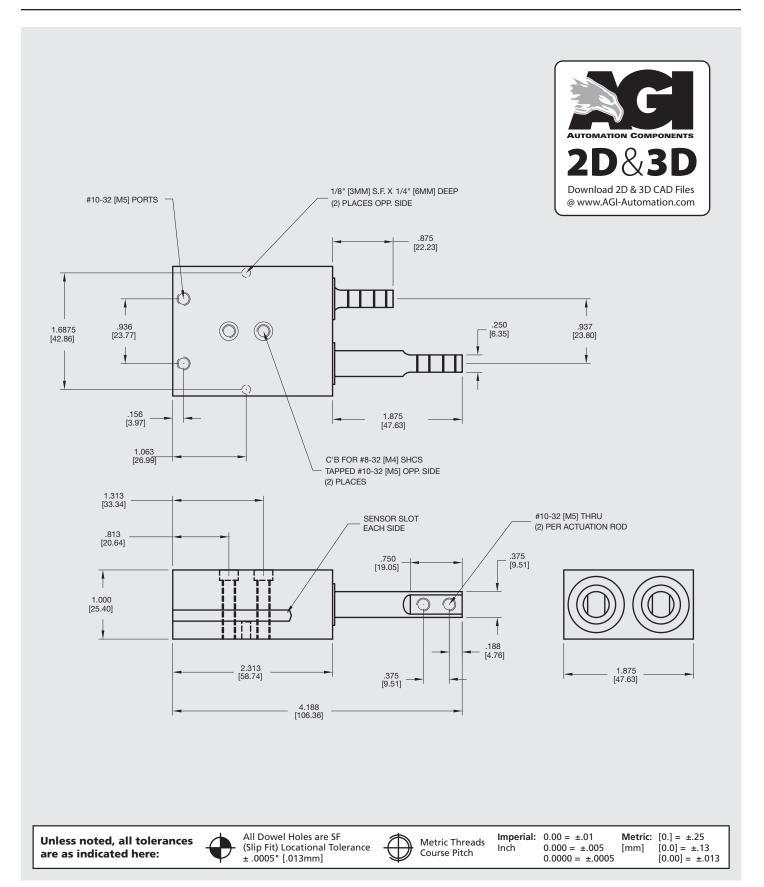
When ordering, please specify: Design/Model Number and Options.



* NOTE: Hall Effect Sensors are hard wired with a 20" pigtail. Sensor Part # SHN01, SHP01, SHNQ3, SHPQ3



AGE-1 Feed Escapement Built-in Air Cylinder





AGE-2 Feed Escapement

Built-in Air Cylinder



FEATURES AND BENEFITS

- Compact, Long Stroke Escapements made for separating and isolating individual parts from tracks, vibratory feeders or conveyors.
- Internal sequencing and cross porting make sure both rods are extended before either rod can retract, ensuring positive part feeding.
- Easy part jam clearing due to internal back pressure cross port design, this allows both rods to be retracted with the air off.
- Piston seals are U-CUP type for long service life.
- Hall effect sensors are available to monitor stroke position at any point in the stroke.
- Adjustable stroke on retraction.

SPECIFICATIONS

Design: Double Acting, Internal Sequencing

Stroke 1.25 in 31.7 mm

Option: Adjustable Stroke

Thrust Force: @80 psi [5.5 BAR]

 Extend Force:
 35 lb
 [155 N]

 Retract Force:
 33 lb
 [146 N]

 Time:
 .35 Sec
 [.35 sec]

Pressure Range:

Low/High 20-120 PSI [1.4-8 BAR]

Temperature Range:

Low/High $-20^{\circ}/180^{\circ}F$ [$-28^{\circ}/80^{\circ}C$] **Side Play:** $\pm .002$ in ± 0.06 mm

Loading Capacity:

[11.3 Nm] [2.8 Nm]

Max Moment M_v 150 lbs 13 lbs

[11.3 Nm] [2.8 Nm]

Max Moment M_Z 150 lbs 13 lbs [11.3 Nm] [2.8 Nm]

Z Mz Mz Z My (o o

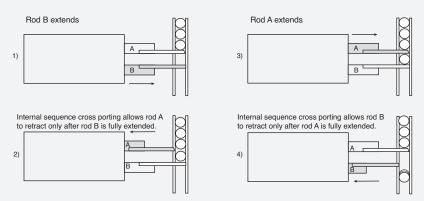
Material: High Strength, Aluminum Alloys,

Bronze

Weight: 12 oz [340 g] **Piston Diameter:** .750 in [19 mm]

January 2009 - PATENTED Made in the USA

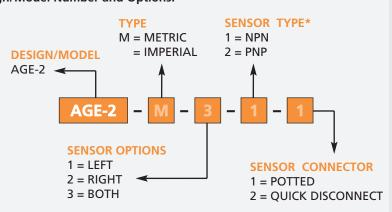
TYPICAL OPERATION:



AGI Escapements are two double acting cylinders that are cross ported and internally sequenced. A four way, two position valve is needed to operate this escapement. *Rods A and B must be allowed to extend to the end of it's stroke to operate.

HOW TO ORDER

When ordering, please specify: Design/Model Number and Options.

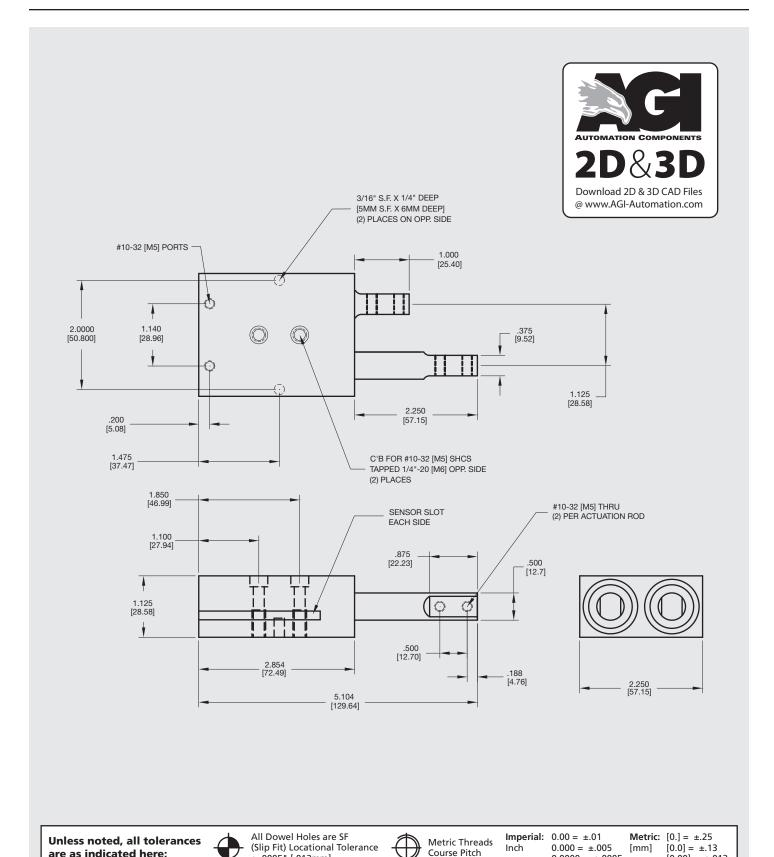


* NOTE: Hall Effect Sensors are hard wired with a 20" pigtail. Sensor Part # SHN01, SHP01, SHNQ3, SHPQ3



are as indicated here:

AGE-2 Feed Escapement Built-in Air Cylinder



± .0005" [.013mm]

 $[0.00] = \pm .013$

 $0.0000 = \pm .0005$



AGE-3 Feed Escapement

Built-in Air Cylinder



FEATURES AND BENEFITS

- Compact, Long Stroke Escapements made for separating and isolating individual parts from tracks, vibratory feeders or conveyors.
- Internal sequencing and cross porting make sure both rods are extended before either rod can retract, ensuring positive part feeding.
- Easy part jam clearing due to internal back pressure cross port design, this allows both rods to be retracted with the air off.
- Piston seals are U-CUP type for long service life.
- Hall effect sensors are available to monitor stroke position at any point in the stroke.
- Adjustable stroke on retraction.

SPECIFICATIONS

Design: Double Acting, Internal Sequencing

Stroke 1.56 in 39 mm

Option: Adjustable Stroke

Thrust Force: @80 psi [5.5 BAR]

Extend Force: 60 lb [270 Kg] Retract Force: 52 lb [231 Kg] **Time:** .35 Sec [.35 sec]

Pressure Range:

Low/High 20-120 PSI [1.4-8 BAR]

Temperature Range:

Low/High $-20^{\circ}/180^{\circ}F$ [$-28^{\circ}/80^{\circ}C$] Side Play: $\pm .002$ in ± 0.06 mm

Loading Capacity:

Max Moment M_x 230 lbs 24 lbs

[24 Nm] [2.6 Nm]

Max Moment M_y 230 lbs 24 lbs [24 Nm] [2.6 Nm]

Max Moment M_Z 230 lbs 24 lbs [24 Nm] [2.6 Nm]

Z Mx Mz Mz My

Material: High Strength, Aluminum Alloys,

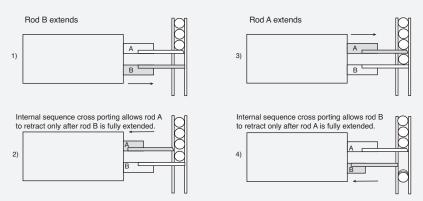
Bronze

 Weight:
 1 lb
 [0.45 Kg]

 Piston Diameter:
 1 in
 [25 mm]

January 2009 - PATENTED Made in the USA

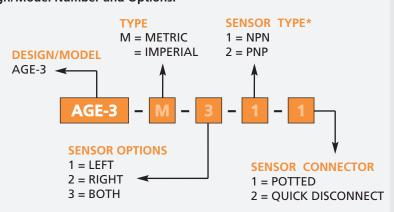
TYPICAL OPERATION:



AGI Escapements are two double acting cylinders that are cross ported and internally sequenced. A four way, two position valve is needed to operate this escapement. *Rods A and B must be allowed to extend to the end of it's stroke to operate.

HOW TO ORDER

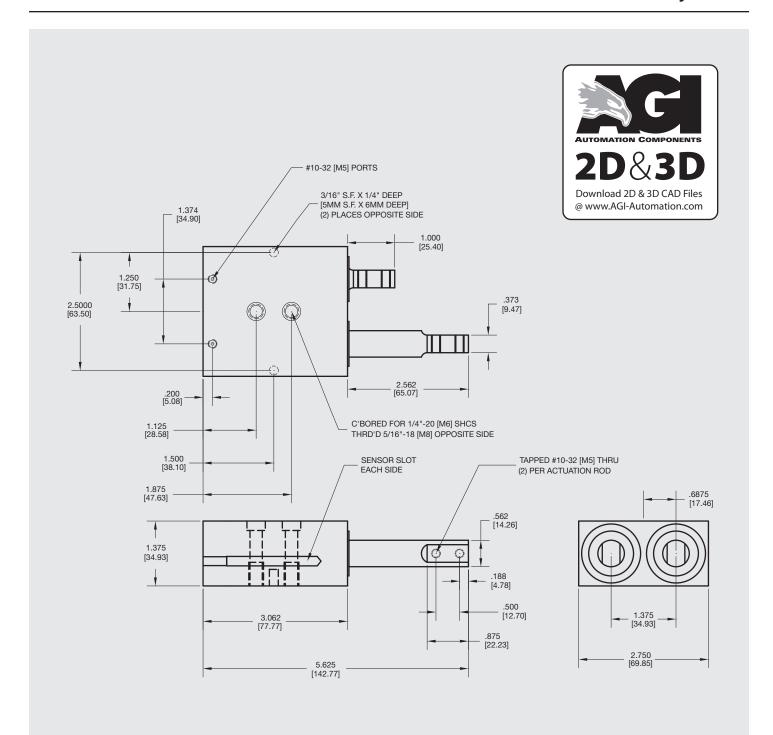
When ordering, please specify: Design/Model Number and Options.



* NOTE: Hall Effect Sensors are hard wired with a 20" pigtail. Sensor Part # SHN01, SHP01, SHNQ3, SHPQ3



AGE-3 Feed Escapement Built-in Air Cylinder



Unless noted, all tolerances are as indicated here:






Imperial: $0.00 = \pm .01$ $0.000 = \pm .005$ Inch $0.0000 = \pm .0005$

Metric: $[0.] = \pm .25$ $[0.0] = \pm .13$ [mm] $[0.00] = \pm .013$



AGMS Single Finger EscapementBuilt-in Air Cylinder



FEATURES AND BENEFITS

- T-Slot bearing support for the carriage and end plate offers superior load bearing performance throughout the stoke.
- Standard built-in stroke adjustment and stroke lock for precise, repetitive operation.
- Compact, lightweight unit with built-in cylinder.
- Piston seals are U-CUP type for long service life.
- Hall Effect sensors are available to monitor stroke position.
- Multiple mounting surfaces on the body and endplate with threaded and counterbored holes for easy mounting choices.

For detailed product specifications and CAD drawings, please visit our website at www.AGI-Automation.com





AGO Series **AGC** Series





AGO Load Limiter

See: www.agi-automotion.com for full data



FEATURES AND BENEFITS

- Dynamically Variable Trip Points
- High Reliability
- Quick Reaction Time
- Monitors Performance Readiness
- Load Limiter Becomes Compliant

Model	Torque Trip Point	Moment Trip Point	Mass	Diameter	Profile
	N-m	N-m	kg	mm	mm
	(in-lb)	(in-lb)	(lb)	(in)	(in)
AGO-1	.28-1.5	.31-1.5	.11	40	27
	(2.5-13.5)	(2.7-13.2)	(.24)	(1.6)	(1.1)
AGO-2	1.0-6.4	1.0-6.4	0.26	63.5	32
	(9-56)	(9-56)	(0.56)	(2.5)	(1.2)
AGO-3	2.2-14.0	2.6-11.8	0.29	71	35
	(19-124)	(23-104)	(0.65)	(2.8)	(1.3)
AGO-4	5.3-30.4	4.1-20.3	0.45	83	37
	(47-270)	(36-180)	(0.99)	(3.3)	(1.4)
AGO-5	7.5-45.2	5.9-32.4	0.68	97	43.5
	(66-400)	(52-287)	(1.5)	(3.8)	(1.7)

ROBOTS SAFELY CRASH WITH PROTECTION

The AGO series Pneumatic Collision Sensors features seven new models that are suited for a wide variety of applications to increase production.

There are many names for the robotic safety devices, crash protectors, collision sensors, EOAT load limiter and so on. They all have the same purpose and that's to minimize or completely prevent damage to robot and tooling.

The AGO unit mounts between the robot and the tooling to protect them in an overload condition or collision. The AGI pneumatically actuated load-limiter has dynamically infinite variable breakaway points. The moment trip point settings can be controlled by air pressure and is complaint in the X, Y and Z axes and rotational.

Pneumatic pressure can be added to increase moment capacity for high-interia motions and reduced when low-interia moves are needed. A regulated air supply provides positive, variable pressure to hold the load rigid during normal operation. At impact, the air chamber seal is opened and becomes compliant, while a pressure switch signal is immediately sent to the system controller or robot's E-stop to shut down the system. Precise locating components are used to ensure that it repeats back to its original position with less than .001 inch.

The AGI robotic collision protector, production and assembly lines run longer, expensive robots and tools are protected and costly system repairs are drastically reduced on end of arm tooling.

AGI supplies a complete range of sophisticated automation products that include, Pneumatic parallel grippers, rotary actuators, thrusters, linear actuator slides, mini slides, tool changers, overload devices. Available in imperial and metric versions for flexibility of design for a world market.

For more information on this product, send for a FREE catalog today. For immediate assistance, call AGI, (203) 459-8345 or visit our web site at www.agi-automation.com



AGC Tool Changer System

See: www.agi-automotion.com for full data



FEATURES AND BENEFITS

- Fail Safe
- Handles High Moments and Extremely High Repeatability
- Low Deflection
- Coupling Window

Model	Moment load graph	Repeat- ability X&Y	Repeat- ability Z	Weight	Profile	Diameter	User Electri- cal Lines	Pneumatic Ports
AGC-20	in-lb N-m	± .025 mm ± .001 in	± .025 mm ± .001 in	0.40 kg 0.91 lb	46.50 mm 1.83 in	60 mm 2.3 in	18 @ 5 Amp each	(6) M5
AGC-40	in-lb N-m	± .025 mm ± .001 in	±.025 mm ±.001 in	1.88kg 4.14 lb	63 mm 2.48 in	101.5 mm 4.0 in	22 @ 5 Amp each	(8) 1/8" NPT

ROBOTIC TOOL CHANGERS OFFER IMPROVED PRODUCTION AND SAFETY.

The AGI robotic tool changer provides the flexibility to automatically changed end-effectors, as part of improving production cycles in a given cell. A robot will use a pneumatic gripper to pick up and position a part, after that it exchanges the gripper for a grinder. When the grinder is complete, the robot drops of the tool and reattaches the gripper, so it can remove the piece from its fixture and pick up another part.

Another common application is here a robot uses a single end effector for a given product run, only changing every couple of hours, so tool changers can both cut costs and increase throughput.

Routine maintenance is another application in which tool changers help reduce the down time. The tool changer justifies its expense because end effectors can be swapped out in a matter of seconds, as opposed to hours so production can continue.

Safety is key in any factory environment. AGI's pneumatic Tool Changer are equipped with a fail safe locking mechanism that will not drop your part even if air pressure fails. The locking mechanism relies on a pneumatically driven piston that forces three cam fingers into a steel ring in the tool-side piece, both locking it in place and clamping the two pieces together. The cam geometry ensures the robot- and tool-side do not come apart in to event of lost air pressure.


The pneumatically actuated robotic tool changer provides the flexibility to automatically change grippers or other peripheral end effector tooling. AGI offers seven different sizes of Tool-Changers, ranging from 1" in diameter for lab use to 10" in diameter. Tool Changers handle high load capacities up to 6000 in-lbs and a repeatability of + 0.01. Tool Changers (Robot side and Tool side) that have been design to connect electrical contacts and Pneumatic ports.

AGI supplies a complete range of sophisticated automation products that include, Pneumatic parallel grippers, rotary actuators, thrusters, linear actuator slides, mini slides, tool changers, overload devices. Available in imperial and metric versions for flexibility of design for a world market.

For more information on this product, send for a FREE catalog today. For immediate assistance, call AGI, (203) 459-8345 or visit our web site at www.agi-automation.com



Notes





Inductive Sensors
Hall Effect Sensors
Quick Disconnect
Cables

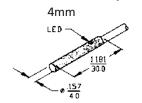


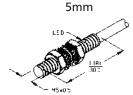
Sensor Accessories

Sensors and Cables

INDUCTIVE SENSORS

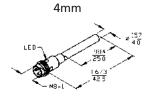
Potted-In Cable: Picoprox®



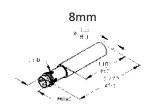




Quick Disconnect: Picofast™

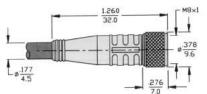




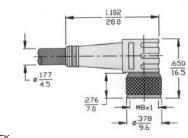


QUICK DISCONNECT CABLES

Straight Molded Cordset (Female Plug)



Right Angle Molded Cordset (Female Plug)

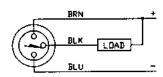


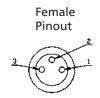
Picoprox and Picofast are registered trademarks of TURCK

Ripple	<10%.
Differential Travel (Hysteresis)	1-15% (5% typ.)
Voltage Drop Across Conducting Sensor	
Trigger Current for Overload protection	
Continous Load Current	<100mA
Off-State (Leakage) Current	<10mA
No-Load Current	
Time Delay Before Availability	<8.0 ms
Power-On False Pulse Suppression	

Reverse Polarity Protection	
Wire-Break Protection	Incorporated
Transient Protection	1 kV, 0.1 ms, 1kO
Operating Temperature	-25C to + 70C (-13F to + 158F)
Enclosure	Meets NEMA 1,3,4,6,13
	and IEC IP 67
Shock	30 g, 11 ms
Vibration	55 Hz, 1 mm Amplitude
	in all 3 Planes
Repeatability	<2% of rated Operating Distance
LED Function	Red: Output Energized

NPN Wiring Diagram (Sinking)

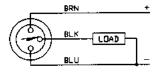




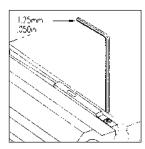
Conductor Colors: 1 = Brown2 = Black

3 = Blue

PNP Wiring Diagram (Sourcing)



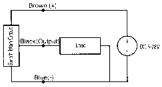
HALL EFFECT SENSORS (SOLID SATE)



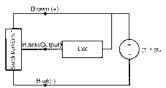
NOTE: Maximum torque on set screw is .170 N-m (1.5 in-lbs.) Do not overtorque.

Output Type	V DC
Sinking 0.4 Vol	ts max.
Sourcing 1.5 Vol	ts max.
Output Current 25mA r	max.
Power Dissapation 300 mV	V max.
Turn ON Time 1 μ Sec	onds
OFF State Leakage 10 µA r	max.
Temperature Range25° to	=85°C
Logic Norma	lly Open

Sourcing (PNP) Output



Sinking (NPN) Output





Order Info, Terms & Warranty

ORDERING INFORMATION

BY MAIL: AGI, 171 Spring Hill Road,

Trumbull, CT 06611

BY PHONE: (203) 459-8345

BY FAX: (203) 452-5943

BY EMAIL: amerigrip@aol.com

TERMS AND CONDITIONS

METHOD OF SHIPMENT: U.P.S Ground or specified by customer.

TERMS: NET 30 to established accounts, 2% discount 10 days,

F.O.B. Trumbull, CT.

MINIMUM ORDER: \$50.00 minimum order.

PRICING: All prices are subject to change without notice.

RETURNED GOODS: A return authorization number (RA#) must be obtained

prior to returning merchandise for replacement or repair. There will be a 20% restocking charge applied to items

authorized for return.

CLAIMS: Claims of shortages, pricing errors, or erroneous

charges should be presented within 10 (ten) days of

receipt of goods.

LIMITED WARRANTY

All American Grippers Inc. (AGI) product(s) are warranted to be free of defects in materials and workmanship for a period of one year of shipment from the factory. American Grippers Inc. (AGI) warranty is limited to repairing or replacing product(s), at it's option, F.O.B. the factory, upon American Grippers Inc. (AGI) inspection. American Grippers Inc. (AGI) warranty requires written permission prior to returning product for warranty inspection purpose. This warranty shall not apply to any product(s), which has been subject to improper installation, tampering, modification, abuse, operating conditions or application. Apart from the above warranty, these express warranties are in lieu of and exclude all other representations made—both expressed and, or implied. There are no warranties of merchantability of fitness for a particular purpose for products covered by these terms and conditions, which extend beyond the description of the face hereof. Governing Law: The sale and purchase of product(s) covered hereby and all terms and conditions hereof shall be governed by the law of Connecticut. American Grippers Inc. (AGI) reserves the right to change specifications, design and prices without prior written notice.



Notes

