ASEPTIQUIK® C SERIES CONNECTORS



AseptiQuik® C Connectors provide quick and easy sterile connections. even in non-sterile environments. AseptiQuik's "CLICK-PULL-TWIST" design enables users to transfer media easily with less risk of operator error. The connector's robust design provides reliable performance without the need for clamps, fixtures or tube welders. Biopharmaceutical manufacturers can make sterile connections with the quality and market availability they expect from the leader in single-use connection technology.

FEATURES	BENEFITS
CLICK-PULL-TWIST design	Intuitive three-step connection process reduces risk of operator error
Membrane pull tabs	Ensure simultaneous and secure removal of both membranes
Robust construction	Repeatable and reliable performance with no additional hardware required
Integrated lock ring	Secures final connection preventing disassembly
CPC Click	Audible confirmation of completed

assembly steps

chain partners

Open access through multiple supply

Specifications • • •





PRESSURE:

Up to 60 psi, 4.1 bar

TEMPERATURE:

39°F to 104°F (4°C to 40°C)

TYPICAL FLOW RATE:

Cv = 14.4 max

STERILIZATION:

Gamma: Up to 50kGy irradiation Autoclave High Temp (HT) Version:

Up to 266°F (130°C) for 30 minutes

TERMINATION SIZES:

3/8" (9.5mm) and 1/2" (12.7mm) ID hose barb, and 3/4" sanitary

MATERIALS:

Main Components:

Polycarbonate (white), USP Class VI, ADCF

Lock Ring:

Polycarbonate (blue), USP Class VI, ADCF

Polycarbonate (blue, standard version), USP Class VI, ADCF

Polycarbonate (white, HT version), USP Class VI, ADCF

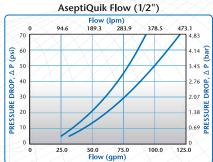
Polypropylene (clear), USP Class VI, ADCF

Silicone (clear), platinum-cured, USP Class VI,

Membrane:

Polyethylene (standard version), USP Class VI, ADCF Hydrophobic polyethersulfone (HT version), USP Class VI, ADCF

This graph is intended to give you a general idea of the performance capabilities of each product line. The shaded area of the graph represents the operating range of the product family, i.e. upper and lower values are shown. Therefore, depending on the exact coupling configurations selected, you can reasonably expect values to fall within the shaded area.



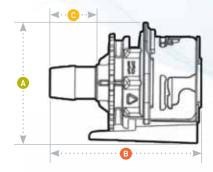
Market availability

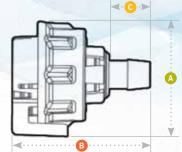
ASEPTIQUIK® C SERIES DIMENSIONS



B = Total Length

Hose Barb Length





Coupling Bodies

• POLYCARBONATE with Blue Pull Tabs



TERMINATION 3/8" HOSE BARB 1/2" HOSE BARB 3/4" SANITARY

PART NO. AQC17006 AQC17008 AQC33012 FLOW .34 .50 .50

2.36 (59.9) 2.36 (59.9) 2.36 (59.9) 2.74 (69.6) 2.95 (74.9) 2.73 (69.3) 0.65 (16.5) 0.89 (22.6) 0.70 (17.8)

POLYCARBONATE HT with White Pull Tabs



TERMINATION 3/8" HOSE BARB 1/2" HOSE BARB 3/4" SANITARY

PART NO. AQC17006HT AQC17008HT AQC33012HT

FLOW .34 .50

2.36 (59.9) 2.36 (59.9) 2.36 (59.9) 2.74 (69.6) 2.95 (74.9) 2.73 (69.3) 0.65 (16.5) 0.89 (22.6) 0.70 (17.8)

Coupling Inserts

• POLYCARBONATE with Blue Pull Tabs



TERMINATION 3/8" HOSE BARB 1/2" HOSE BARB 3/4" SANITARY

PART NO. AQC22006 AQC22008 AQC44012 **FLOW** .34 .50 .50

2.50 (63.5) 2.50 (63.5) 2.50 (63.5)

2.90 (73.7) 2.99 (75.9) 2.80 (71.1) 0.65 (16.5) 0.89 (22.6) 0.70 (17.8)

POLYCARBONATE HT with White Pull Tabs




TERMINATION 3/8" HOSE BARB 1/2" HOSE BARB 3/4" SANITARY

PART NO. AQC22006HT AQC22008HT AQC44012HT FLOW .34 .50 .50

2.50 (63.5) 2.50 (63.5) 2.50 (63.5) 2.90 (73.7) 2.99 (75.9) 2.80 (71.1) 0.65 (16.5) 0.89 (22.6) 0.70 (17.8)

CLICK-PULL-TWIST Assembly Procedure



Align male and female couplings, push together until "CPC Click" confirmation.

Slight rotation of lock ring may be required for proper alignment prior to connection.



Snap membrane pull tabs together and pull from connector.



Twist the blue lock ring clock-wise until "CPC Click" and rib to arrow alignment confirms secure final connection.