Using Safety Rope Switches: Guardian Line Series

RELIABLE CONNECTIVITY:

Tensioning of the rope is achieved by the use of IDEM's new patented Tensioner/Gripper accessory.

Traditional turnbuckle and clamp systems are difficult to tension and adjust and frequent re-tensioning or maintenance is normally required of either the turnbuckle or the clamps. Traditional tensioning systems make viewing of the switch tension window difficult.

For greater reliability and ease of installation the Tensioner/Gripper accessory significantly reduces the installation time by offering an eyehook and tensioner thimble and high strength gripper in one assembly to enable rapid connection to the switch eyebolts and fast and accurate tensioning of the Rope. By being in close proximity to the viewing window of the switch systems can be easily tensioned accurately and quickly. The double clamp mechanism prevents rope slippage and significantly reduces machine downtime which can occur with traditional turnbuckle systems.

TENSIONER/GRIPPER SYSTEM:

The end of the safety rope is fed through a central hole in a cone shaped guide which protrudes from the main housing.

After being fed through the guide hole the rope enters the main housing by going through a feed hole and then is looped back through 180 degrees and is fed through a second feed hole on the opposite side of the mechanism.

The rope is then pulled for maximum tension and is locked in position by a locking bar inside the main housing which is moved by turning an Allen type locking bolt.



For systems up to 50m a Quick Link termination is provided for easy connection to either a Safety Spring or Switch eyebolt.

(Note: For systems above 50m a Tensioner/Gripper is required for each side).

Tension to the mid position as indicated by

the two green arrows in the viewing window of each rope switch.

The tensioner thimble allows immediate accurate and final tensioning of the rope, whilst viewing the tension marker through the viewing window on the rope switch.

Patented Design Withstands 1500N force

P

UNIVERSAL PULLEY:

Universal Pulley

Can be used on inside and outside corners. Stainless Steel.

NAVIGATING CORNERS:

Examples of using the Universal Pulley:

Inside Corners

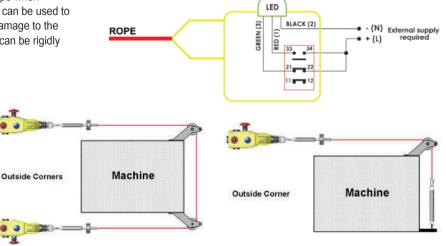
Because of the added friction on the eyebolts and rope when navigating corners, IDEM's unique "universal" pulley can be used to navigate inside or outside corners without causing damage to the rope. They are manufactured in Stainless Steel and can be rigidly mounted.

Machine

Machine

Machine

WIRING DIAGRAM FOR LED:



www.idemsafety.com

Using Safety Rope Switches: Guardian Line Series

FLEXIBLE ROLLER EYEBOLT WITH ADJUSTMENT APPLICATION:

When using rope pull switch systems on conveyors the rope is supported along the conveyor length by equally spaced eyebolts.

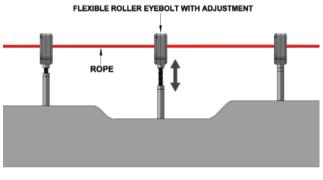
Traditional eyebolts are made from solid metal and offer an eyelet to support the rope and provide a catenary between eyebolts to deflect the rope during pulling. On long conveyors eyebolt mounting positions can vary along the length of the conveyor and therefore mis-alignment of the eyebolts along the conveyor can cause a friction problem making the systems difficult to operate.

After operation the rope system, the rope may not be able to move (due to the friction) and allow the switch mechanism to be reset.

Ultimately the rope can be damaged or wear to breaking point.

PROPERTIES & FEATURES:

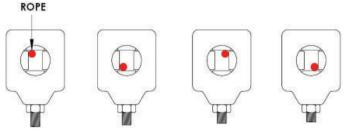
Adjustable mounting positions provides mounting flexibility in adjustment in two planes. This better copes with uneven positioning of eyebolts over the length of the conveyor or conveyors with radius profiles.



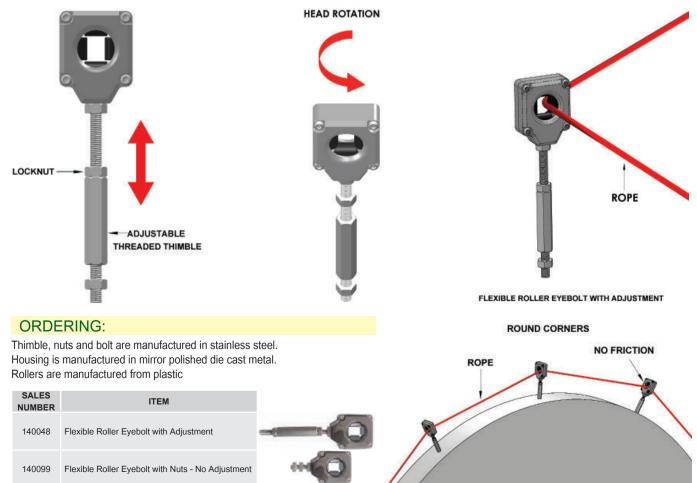
Moveable rollers within the eyebolt structure to ensure no loss of movement due to friction when pulled in any direction.

The position of the rollers allow contact with the rope through 360 degrees within the eyelet of the eyebolt.

Friction is eliminated due to the fact that at any point of contact between the rope and a roller there is rotational movement.



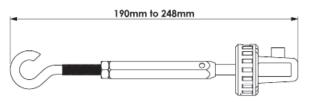
The eyebolt position relative to the mounting frame of the conveyor can be adjusted in length away from the conveyor mounting frame by turning an integral adjustable threaded thimble. The eyebolt head can be rotated to provide further adjustment depending upon the direction of the rope along the conveyor length. The final position of the head can be fixed by the locknut or left free to rotate during use.



Using Safety Rope Switches: Guardian Line Series

GUARDIAN LINE CONNECTIVITY ACCESSORIES (see p207) DIMENSIONS:

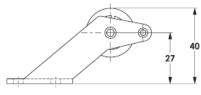
TENSIONER/GRIPPER SYSTEM

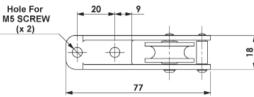




SALES NUMBER	ITEM	MATERIAL		
140019	Rope Tensioner Gripper	Stainless Steel		
140020	Rope Tensioner Gripper	Galvanised Steel		

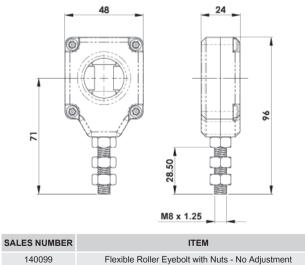
UNIVERSAL PULLEY



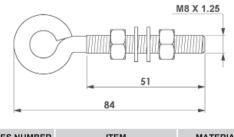


SALES NUMBER	ITEM	MATERIAL		
140021	Universal Pulley	Stainless Steel		
140064	Universal Pulley	Galvanised		

FLEXIBLE ROLLER EYEBOLT WITH NUTS NO ADJUSTMENT




STANDARD EYEBOLT 84mm LONG

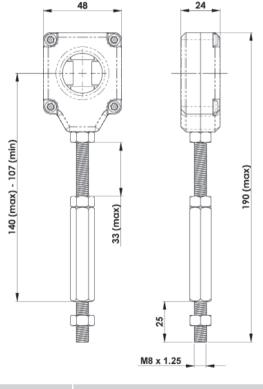


ong Stainless Steel
ong Galvanised

STAINLESS STEEL SAFETY SPRING

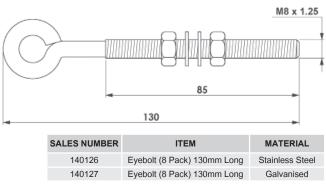


FLEXIBLE ROLLER EYEBOLT WITH ADJUSTMENT



SALES NUMBER	ITEM
140048	Flexible Roller Eyebolt with Adjustment

STANDARD EYEBOLT 130mm LONG



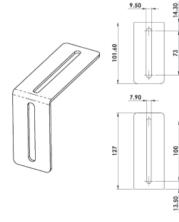
SECTION 21

Guardian Line Rope Switches: Accessories

	NUMBER	DESCRIPTION	ROPE	EYEBOLTS 84mm LONG	TENSIONER/ GRIPPER	ALLEN KEY	NOTE: Rope Kits eyebolts 84mm long.
140001	140010	5M Rope Kit	5M QL	3	1	1	
140002	140011	10M Rope Kit	10M QL	5	1	1	
140003	140012	15M Rope Kit	15M QL	7	1	1	
140004	140013	20M Rope Kit	20M QL	9	1	1	
140005	140014	30M Rope Kit	30M QL	12	1	1	
140006	140015	50M Rope Kit	50M QL	20	1	1	
140007	140016	80M Rope Kit	80M	30	2	2	
140008	140017	100M Rope Kit	100M	37	2	2	
140009	140018	126M Rope Kit	126M	45	2	2	-20
140	0033	Rope only 5M					Tensioner/Gripper Assembly
140	0034	Rope only 10M					Allen Key 4mm
140	0036	Rope only 20M					Quick Link (QL)
140	0037	Rope only 30M					For up to 50m spans - 1 rope end is terr
140	0038	Rope only 50M					with a thimble and permanent clamp.
140	039	Rope only 80M					For over 50m spans - 2 Tensioner/Gripp
140	0040	Rope only 100M					Assemblies are supplied (no Quick Link
140	041	Rope only 126M					
140	0068	Rope only 500M	Drum				
	0019 0020	Rope Tensioner/0 Rope Tensioner/0		Stainless Stee Galvanised S			
	0021 0064	77mm Long Universal Pulley Universal Pulley		Outside Corners)			190
	0045 0046	Eyebolt Stainless Eyebolt Galvanis	,	, .	Thread Length 51 Thread Length 51		
)126)127	Eyebolt Stainless Eyebolt Galvanis	,	, .	Thread Length 85 Thread Length 85		
14004	7-Long	Pigtail Eyebolt Stainless Steel (8	3 Pack) 154m	nm Long Thread	Length 66mm M	110 x 1.5	38
140047-Short		Pigtail Eyebolt Stainless Steel (8 Pack) 114mm Long Thread Length 46mm M10 x 1.5					
140048		Flexible Roller Eyebolt with Adjustment					
140099		Flexible Roller Eyebolt with Nuts - no adjustment					
Standard Bezel 140042-A 140042-B 140042-C 140132-AS 140132-BS 140132-CS	S/Steel Bezel 140042-A-SS 140042-B-SS 140042-C-SS 140132-AS-SS 140132-BS-SS 140132-CS-SS	LED Green/ LED Green/ LED Steady LED Steady	Flashing Red Flashing Red Flashing Red Green/Steady Green/Steady Green/Steady	Red 110-120Va			
140043		220mm Long Safety Spring	Stainless Steel				C
140140 140044		E-Stop Mechanis E-Stop Mechanis	m Stainless S	teel			>
140	0059	Screwdriver Ar	iti-Tamper T2	20			Screwdriver Anti-Tamper



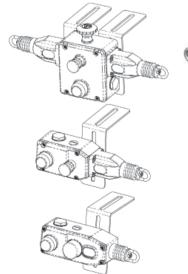
ACCESSORIES - MOUNTING BRACKET STAINLESS STEEL:



MOUNTING BRACKET FOR ROPE SWITCHES ALL VARIATIONS Stainless Steel

SALES NUMBER 140165

3





SECTION 21